American College Health Association 8455 Colesville Road, Suite 740 Silver Spring, MD 20910 (410) 859-1500 www.acha.org

March 1, 2019 FREQUENCY REPORT Number of Surveys (n) =

1231 Web Surveys

A note about the use of sex and gender in this report:

Survey responses are reported by sex based on the responses to questions 47a, 47b, and 47c. For the purpose of the ACHA-NCHA report documents, respondents are reported as male or female only when their responses to these three questions are consistent with one another. If students' gender identity is consistent with their sex at birth AND the student selects "no" for transgender, then respondents are designated as either male or female. If a respondent selects "yes" for transgender OR their sex at birth is not consistent with their gender identity, then they are designated as non-binary. A respondent that skips any of the three questions is designated as *unknown*. Only 3 of the 4 categories are displayed in this report. Students categorized as non-binary are included in the Total column, but are not presented in a separate column. When the Total of any given row is higher than the sum of the male, female, and unknown students, the difference can be attributed to non-binary students that selected the response option presented in that row.

1. How would you describe your general health?

-	Male		Female		Unknown		Total	
	Freq.	Pct.	Freq.	Pct.	Freq.	Pct.	Freq.	Pct.
1 Excellent	61	14	59	8	3	20	124	10.3
2 Very good	179	41	294	41	3	20	484	40.0
3 Good	127	29	243	34	3	20	384	31.8
4 Fair	57	13	111	15	4	27	176	14.6
5 Poor	12	3	10	1	1	7	27	2.2 🗖
6 Don't know	5	1	8	1	1	7	14	1.2 🛛
Valid responses =	441	36	725	60	15	1	1209	98.2

Invalid responses include no response or multiple responses.

2A1. Have you received information on the following topics from your college or university?

Alcohol and othe	er drug use							
	Male		Female)	Unknow	n	Total	
	Freq.	Pct.	Freq.	Pct.	Freq.	Pct.	Freq.	Pct.
1 No	76	17	131	18	3	25	215	17.6 🛄
2 Yes	371	83	606	82	9	75	1010	82.4
Valid responses =	447	36	737	60	12	1	1225	99.5
lassalist secondaria	la alcoda una manan							

Invalid responses include no response or multiple responses.

2A2. Have you received information on the following topics from your college or university? Cold/Flu/Sore Throat

	Male		Female		Unknown		Total	
	Freq.	Pct.	Freq.	Pct.	Freq.	Pct.	Freq.	Pct.
1 No	179	40	261	35	5	42	454	37.1
2 Yes	267	60	476	65	7	58	770	62.9
Valid responses =	446	36	737	60	12	1	1,224	99.4

Invalid responses include no response or multiple responses.

2A3. Have you received information on the following topics from your college or university? **Depression/Anxiety**

	Male		Female		Unknown		Total	
	Freq.	Pct.	Freq.	Pct.	Freq.	Pct.	Freq.	Pct.
1 No	154	35	253	35	5	42	421	34.5
2 Yes	293	66	481	66	7	58	801	65.5
Valid responses =	447	37	734	60	12	1	1,222	99.3

Invalid responses include no response or multiple responses.

2A4. Have you received information on the following topics from your college or university?


Eating disorders

	Male		Female		Unknown		Total	
	Freq.	Pct.	Freq.	Pct.	Freq.	Pct.	Freq.	Pct.
1 No	330	74	584	80	8	67	943	77.2
2 Yes	116	26	151	21	4	33	279	22.8
Valid responses =	446	36	735	60	12	1	1,222	99.3

Invalid responses include no response or multiple responses.

2A5. Have you received information on the following topics from your college or university?

Grief and loss								
	Male		Female	•	Unknow	n	Total	
	Freq.	Pct.	Freq.	Pct.	Freq.	Pct.	Freq.	Pct.
1 No	318	71	562	77	9	75	909	74.6
2 Yes	128	29	170	23	3	25	310	25.4
Valid responses =	446	37	732	60	12	1	1,219	99.0



	American College Health As Institutional Data Report			•	e Health Asse University of I	•		•	
	American College Health Associa 8455 Colesville Road, Suite 740 Silver Spring, MD 20910 (410) 859-1500 <u>www.acha.org</u>				March 1, 2019 FREQUENCY R Number of Surv	EPORT		1231 Web	Surveys
2A6. Hav	ve you received information on th How to help others in distress Male	e followin	g topics fro Female		college or univ Unknow		Total		
	Freq.	Pct.	Freq.	Pct.	Freq.	Pct.	Freq.	Pct.	
1 No	154	35	266	36	4	33	431	35.2	
2 Yes	293	66	469	64	8	67	792	64.8	

Invalid responses include no response or multiple responses.

447

Valid responses =

2A7. Have you received information on the following topics from your college or university?

37

735

Injury prevention								
	Male		Female	•	Unknow	n	Total	
	Freq.	Pct.	Freq.	Pct.	Freq.	Pct.	Freq.	Pct.
1 No	273	61	523	71	6	50	824	67.4
2 Yes	173	39	212	29	6	50	398	32.6
Valid responses =	446	36	735	60	12	1	1,222	99.3
The set of the second second second			1					

60

12

1

1,223

99.4

Invalid responses include no response or multiple responses.

2A8. Have you received information on the following topics from your college or university?

Nutrition								
	Male		Female		Unknowr	n	Total	
	Freq.	Pct.	Freq.	Pct.	Freq.	Pct.	Freq.	Pct.
1 No	297	67	471	64	8	67	793	64.9
2 Yes	148	33	264	36	4	33	428	35.1
Valid responses =	445	36	735	60	12	1	1,221	99.2
Involid responses include			ultiple reepe					

Invalid responses include no response or multiple responses.

2A9. Have you received information on the following topics from your college or university? Physical activity

	Male		Female		Unknown		Total		
	Freq.	Pct.	Freq.	Pct.	Freq.	Pct.	Freq.	Pct.	
1 No	255	57	430	59	5	42	704	57.7	
2 Yes	191	43	304	41	7	58	517	42.3	
Valid responses =	446	37	734	60	12	1	1,221	99.2	
lassa lini ang sa sa sa sa			ultiple near						

Invalid responses include no response or multiple responses.

2A10. Have you received information on the following topics from your college or university? Pregnancy prevention

Fregulaticy preve									
	Male		Female)	Unknow	n	Total		
	Freq.	Pct.	Freq.	Pct.	Freq.	Pct.	Freq.	Pct.	
1 No	262	59	448	61	10	83	735	60.3	
2 Yes	183	41	286	39	2	17	484	39.7	
Valid responses =	445	37	734	60	12	1	1,219	99.0	

Invalid responses include no response or multiple responses.

2B1. Have you received information on the following topics from your college or university?

Problem use of ir					•			
	Male		Female	Unknown		Total		
	Freq.	Pct.	Freq.	Pct.	Freq.	Pct.	Freq.	Pct.
1 No	378	85	666	91	10	83	1,079	88.3
2 Yes	67	15	70	10	2	17	143	11.7 📩
Valid responses =	445	36	736	60	12	1	1,222	99.3

Invalid responses include no response or multiple responses.

2B2. Have you received information on the following topics from your college or university?

Relationship difficulties		
	Mala	Famala

	male		Female		Unknow	n	l otal	
	Freq.	Pct.	Freq.	Pct.	Freq.	Pct.	Freq.	Pct.
1 No	252	57	368	50	7	58	640	52.3
2 Yes	193	43	369	50	5	42	583	47.7
Valid responses =	445	36	737	60	12	1	1,223	99.4

	American College Institutional Data I American College He	Report - S	Spring 20		•	lealth Asses iversity of I	•			
	8455 Colesville Road				Ма	rch 1, 2019				
	Silver Spring, MD 209	,				EQUENCY R	FPORT			
	(410) 859-1500	510				mber of Surv		_	1231 Web	Surveys
	<u>www.acha.org</u>						(1)		1201 1100	Currey
	a way was included inform	ation on the	followin	a tonico fro						
2B3. Hav	e you received inform/ Sexual assault/Relat			• •	m your co	liege or univ	ersity?			
		Male		Female		Unknowr	n	Total		
		Freq.	Pct.	Freq.	Pct.	Freq.	Pct.	Freq.	Pct.	
1 No		38	9	55	8	2	17	96	7.8 🗖	
		409	92	682	93	10	83	1,129	92.2	
2 Yes										
	•	447	36	737	60	12	1	1,225	99.5	
2 Yes Valid resp	ponses = Invalid responses incl	447				12	1	1,225	99.5	
Valid resp	Invalid responses incl	447 lude no respo	onse or m	ultiple respo	nses.		·	1,225	99.5	
Valid resp	•	447 lude no respo ation on the	onse or m e followin	ultiple respo g topics fro	nses. m your co		·	1,225	99.5	
Valid resp	Invalid responses incl	447 lude no respo ation on the	onse or m e followin	ultiple respo g topics fro	mses. m your co ention		ersity?	1,225 Total	99.5	
Valid resp	Invalid responses incl	447 Iude no respo ation on the d disease/ In	onse or m e followin	ultiple respo g topics fro STD/I) preve	mses. m your co ention	llege or univ	ersity?		99.5 Pct.	
Valid resp 2B4. Hav	Invalid responses incl	447 lude no respo ation on the disease/ In Male	onse or m e followin fection (\$	ultiple respo g topics fro STD/I) preve Female	mses. m your co ention	llege or univ Unknown	ersity?	Total		
Valid resp 2B4. Hav 1 No	Invalid responses incl	447 lude no respo ation on the d disease/ In Male Freq.	onse or m followin fection (\$ Pct.	ultiple respo g topics fro STD/I) preve Female Freq.	nses. m your co ention Pct.	llege or univ Unknowr Freq.	ersity? n Pct.	Total Freq.	Pct.	
Valid resp 2B4. Hav 1 No 2 Yes	Invalid responses incl ve you received inform Sexually transmitted	447 lude no respo ation on the disease/ In Male Freq. 170	onse or m followin fection (\$ Pct. 38	ultiple respo g topics fro STD/I) preve Female Freq. 340	nses. m your co ention Pct. 46	llege or univ Unknowr Freq. 4	ersity? n Pct. 33	Total Freq. 529	Pct. 43.3	
Valid resp	Invalid responses incl ve you received inform Sexually transmitted	447 Iude no respo ation on the disease/ In Male Freq. 170 275 445	onse or m followin fection (S Pct. 38 62 36	ultiple respo g topics fro STD/I) preve Female Freq. 340 397 737	nses. m your co ention Pct. 46 54 60	llege or univ Unknowr Freq. 4 8	ersity? n Pct. 33 67	Total Freq. 529 694	Pct. 43.3 56.7	
Valid resp 2B4. Hav 1 No 2 Yes Valid resp	Invalid responses incl ve you received inform Sexually transmitted ponses = Invalid responses incl	447 lude no response ation on the disease/ In Male Freq. 170 275 445 lude no response	e followin fection (S Pct. 38 62 36 onse or m	ultiple respo g topics fro STD/I) preve Female Freq. 340 397 737 ultiple respo	nses. m your co ention Pct. 46 54 60 nses.	Illege or univ Unknown Freq. 4 8 12	ersity? n Pct. 33 67 1	Total Freq. 529 694	Pct. 43.3 56.7	
Valid resp 2B4. Hav 1 No 2 Yes Valid resp	Invalid responses incl ve you received inform Sexually transmitted ponses = Invalid responses incl ve you received inform	447 lude no response ation on the disease/ In Male Freq. 170 275 445 lude no response	e followin fection (S Pct. 38 62 36 onse or m	ultiple respo g topics fro STD/I) preve Female Freq. 340 397 737 ultiple respo	nses. m your co ention Pct. 46 54 60 nses.	Illege or univ Unknown Freq. 4 8 12	ersity? n Pct. 33 67 1	Total Freq. 529 694	Pct. 43.3 56.7	
Valid resp 2B4. Hav 1 No 2 Yes Valid resp	Invalid responses incl ve you received inform Sexually transmitted ponses = Invalid responses incl	447 Iude no response ation on the disease/ In Male Freq. 170 275 445 Iude no response ation on the	e followin fection (S Pct. 38 62 36 onse or m	ultiple respo g topics fro STD/I) preve Female Freq. 340 397 737 ultiple respo g topics fro	nses. m your co ention Pct. 46 54 60 nses. m your co	Ilege or univ Unknown Freq. 4 8 12	ersity? n Pct. 33 67 1 ersity?	Total Freq. 529 694 1,223	Pct. 43.3 56.7	
Valid resp 2B4. Hav 1 No 2 Yes Valid resp	Invalid responses incl ve you received inform Sexually transmitted ponses = Invalid responses incl ve you received inform	447 lude no response ation on the disease/ In Male Freq. 170 275 445 lude no response ation on the Male	e followin fection (S Pct. 38 62 36 onse or m e followin	ultiple respo g topics fro STD/I) preve Female Freq. 340 397 737 ultiple respo g topics fro Female	nses. m your co ention Pct. 46 54 60 nses. m your co	Ilege or univ Unknown Freq. 4 8 12 Ilege or univ Unknown	ersity? n Pct. 33 67 1 ersity?	Total Freq. 529 694 1,223 Total	Pct. 43.3 56.7 99.4	
Valid resp 2 B4. Hav 1 No 2 Yes Valid resp 2 B5. Hav	Invalid responses incl ve you received inform Sexually transmitted ponses = Invalid responses incl ve you received inform	447 Iude no response ation on the disease/ In Male Freq. 170 275 445 Iude no response ation on the	e followin fection (S Pct. 38 62 36 onse or m	ultiple respo g topics fro STD/I) preve Female Freq. 340 397 737 ultiple respo g topics fro	nses. m your co ention Pct. 46 54 60 nses. m your co	Ilege or univ Unknown Freq. 4 8 12	ersity? n Pct. 33 67 1 ersity?	Total Freq. 529 694 1,223 Total Freq.	Pct. 43.3 56.7	
Valid resp 2 B4. Hav 1 No 2 Yes Valid resp 2 B5. Hav 1 No	Invalid responses incl ve you received inform Sexually transmitted ponses = Invalid responses incl ve you received inform	447 lude no response ation on the disease/ In Male Freq. 170 275 445 lude no response ation on the Freq. 383	onse or m followin fection (\$ Pct. 38 62 36 onse or m followin Pct. 87	ultiple respo g topics fro STD/I) preve Female Freq. 340 397 737 ultiple respo g topics fro Female Freq. 651	nses. m your co ention Pct. 46 54 60 nses. m your co Pct. 88	Illege or univ Unknown Freq. 4 8 12 Illege or univ Unknown Freq. 9	ersity? n Pct. 33 67 1 ersity? n Pct. 75	Total Freq. 529 694 1,223 Total Freq. 1,069	Pct. 43.3 56.7 99.4 Pct. 87.6	
Valid resp 2 B4. Hav 1 No 2 Yes Valid resp 2 B5. Hav	Invalid responses incl ve you received inform Sexually transmitted ponses = Invalid responses incl ve you received inform Sleep difficulties	447 lude no response ation on the disease/ In Male Freq. 170 275 445 lude no response ation on the Male Freq.	onse or m followin fection (\$ Pct. 38 62 36 onse or m followin Pct.	ultiple respo g topics fro STD/I) preve Female Freq. 340 397 737 ultiple respo g topics fro Female Freq.	nses. m your co ention Pct. 46 54 60 nses. m your co Pct.	Illege or univ Unknown Freq. 4 8 12 Illege or univ Unknown Freq.	ersity? n Pct. 33 67 1 ersity? n Pct.	Total Freq. 529 694 1,223 Total Freq.	Pct. 43.3 56.7 99.4 Pct.	

Stress reduction					_			
	Male		Female	•	Unknow	n	Total	
	Freq.	Pct.	Freq.	Pct.	Freq.	Pct.	Freq.	Pct.
1 No	171	38	264	36	7	58	452	37.0
2 Yes	274	62	473	64	5	42	770	63.0
Valid responses =	445	36	737	60	12	1	1,222	99.3

Invalid responses include no response or multiple responses.

2B7. Have you received information on the following topics from your college or university? Suicide prevention

•	Male		Female	•	Unknow	n	Total	
	Freq.	Pct.	Freq.	Pct.	Freq.	Pct.	Freq.	Pct.
1 No	164	37	351	48	7	58	532	43.6
2 Yes	280	63	385	52	5	42	688	56.4
Valid responses =	444	36	736	60	12	1	1,220	99.1

Invalid responses include no response or multiple responses.

2B8. Have you received information on the following topics from your college or university?

Tobacco use			0		U			
	Male		Female	•	Unknow	n	Total	
	Freq.	Pct.	Freq.	Pct.	Freq.	Pct.	Freq.	Pct.
1 No	217	49	431	59	6	50	667	54.7
2 Yes	228	51	304	41	6	50	553	45.3
Valid responses =	445	36	735	60	12	1	1,220	99.1

Invalid responses include no response or multiple responses.

2B9. Have you received information on the following topics from your college or university?

	Mala	Famala	
Violence prevention			

	wale		Female		Unknow	n	l otal	
	Freq.	Pct.	Freq.	Pct.	Freq.	Pct.	Freq.	Pct.
1 No	189	42	411	56	7	58	618	50.5
2 Yes	257	58	326	44	5	42	605	49.5
Valid responses =	446	36	737	60	12	1	1,223	99.4

Invalid responses include no response or multiple responses.

T - 4 - 1

Silver (410) <u>www.</u> 3A1. Are you int Alcof 1 No 2 Yes Valid responses Invali 3A2. Are you int Cold/ 1 No 2 Yes Valid responses Invali 3A3. Are you int	5 Colesville Road 2 Spring, MD 209 3 859-1500 3 acha.org 4 Ach	eiving inform rug use Male Freq. 289 154 443 clude no response	Pct. 65 35 36 onse or m	Female Freq. 519 213 732 nultiple respon	FR Nu ng topics f Pct. 71 29 60 onses.	Unknowr Freq. 7 5 12	reys (n) = lege or uni n Pct. 58 42 1	versity? Total Freq. 835 381 1,216	1231 Web Pct. 68.7 31.3 98.8	Surve
(410) <u>www.</u> 3A1. Are you int Alcof 1 No 2 Yes Valid responses Invalie 3A2. Are you int Cold / 1 No 2 Yes Valid responses Invalie 3A3. Are you int) 859-1500 <u>Acha.org</u> Interested in rece shol and other d s = id responses inc Interested in rece	eiving inform rug use Male Freq. 289 154 443 dude no response eiving inform t	Pct. 65 35 36 onse or m	Female Freq. 519 213 732 nultiple respon	Nu ng topics f Pct. 71 29 60 onses.	mber of Surv from your col Unknowr Freq. 7 5 12	reys (n) = lege or uni n Pct. 58 42 1	versity? Total Freq. 835 381 1,216	Pct. 68.7 31.3	Surve
3A1. Are you int Alcof Alcof No 2 Yes Valid responses Invali 3A2. Are you int Cold/ 1 No 2 Yes Valid responses Invali 3A3. Are you int	terested in rece hol and other d = id responses inc	rug use Male Freq. 289 154 443 Iude no response eiving inform t	Pct. 65 35 36 onse or m	Female Freq. 519 213 732 nultiple respon	ng topics f Pct. 71 29 60 onses.	rom your col Unknowr Freq. 7 5 12	lege or uni Pct. 58 42 1	versity? Total Freq. 835 381 1,216	Pct. 68.7 31.3	Surve
 3A1. Are you intalian Alcoh Alcoh Yes Valid responses Invalid 3A2. Are you intalion Cold/ 1 No 2 Yes Valid responses Invalid 3A3. Are you intalion 	nterested in rece hol and other d s = id responses inc nterested in rece	rug use Male Freq. 289 154 443 Iude no response eiving inform t	Pct. 65 35 36 onse or m	Female Freq. 519 213 732 nultiple respon	Pct. 71 29 60 onses.	Unknowr Freq. 7 5 12	Pct. 58 42 1	Total Freq. 835 381 1,216	68.7 31.3 	
Alcoh 1 No 2 Yes Valid responses Invalie 3A2. Are you int Cold/ 1 No 2 Yes Valid responses Invalie 3A3. Are you int	hol and other d	rug use Male Freq. 289 154 443 Iude no response eiving inform t	Pct. 65 35 36 onse or m	Female Freq. 519 213 732 nultiple respon	Pct. 71 29 60 onses.	Unknowr Freq. 7 5 12	Pct. 58 42 1	Total Freq. 835 381 1,216	68.7 31.3 	
Alcoh 1 No 2 Yes Valid responses Invalie 3A2. Are you int Cold/ 1 No 2 Yes Valid responses Invalie 3A3. Are you int	hol and other d	rug use Male Freq. 289 154 443 Iude no response eiving inform t	Pct. 65 35 36 onse or m	Female Freq. 519 213 732 nultiple respon	Pct. 71 29 60 onses.	Unknowr Freq. 7 5 12	Pct. 58 42 1	Total Freq. 835 381 1,216	68.7 31.3 	
1 No 2 Yes Valid responses Invali 3A2. Are you in Cold 1 No 2 Yes Valid responses Invali 3A3. Are you in	s = id responses inc nterested in rece	Male Freq. 289 154 443 Iude no respo eiving inform t	65 35 36 onse or m	Freq. 519 213 732 nultiple respo	Pct. 71 29 60 onses.	Freq. 7 5 12	Pct. 58 42 1	Freq. 835 381 1,216	68.7 31.3 	
2 Yes Valid responses Invali 3A2. Are you in Cold/ 1 No 2 Yes Valid responses Invali 3A3. Are you in	id responses inc	289 154 443 Iude no respo eiving inform t	65 35 36 onse or m	519 213 732 nultiple respo	71 29 60 onses.	7 5 12	58 42 1	835 381 1,216	68.7 31.3 	
2 Yes Valid responses Invali 3A2. Are you in Cold/ 1 No 2 Yes Valid responses Invali 3A3. Are you in	id responses inc	154 443 Iude no respo eiving inform t	35 36 onse or m	213 732 nultiple respo	29 60 onses.	5 12	42 1	381 1,216	31.3	
Valid responses Invali 3A2. Are you int Cold/ 1 No 2 Yes Valid responses Invali 3A3. Are you int	id responses inc	443 Iude no respo eiving inform t	36 onse or m	732 nultiple respo	60 onses.	12	1	1,216		
Invali 3A2. Are you in Cold/ 1 No 2 Yes Valid responses Invali 3A3. Are you in	id responses inc	lude no respo eiving inform t	onse or m	ultiple respo	onses.				98.8	
3A2. Are you in Cold/ 1 No 2 Yes Valid responses Invali	nterested in rece	eiving inform t				rom your col	lege or uni	versity?		
3A2. Are you in Cold/ 1 No 2 Yes Valid responses Invali	nterested in rece	eiving inform t				rom your col	lege or uni	versity?		
2 Yes /alid responses Invali 3A3. Are you in t			Pct.	Female	Pct.	Unknowr	ו Pct.	Total Erog	Pct.	
2 Yes Valid responses Invali 3A3. Are you in t		Freq. 240	54	Freq. 413	56	Freq. 6	50	Freq. 675	55.5 5 5.5	
Valid responses Invali 3A3. Are you in t		202	46	320	44	6	50 50	541	44.5	
Invali 3A3. Are you in		442	40 36	733	44 60	12	1	1,216	98.8	
3A3. Are you in	id responses inc					12	•	1,210	30.0	
•	id responses inc	iuue no respu			11363.					
Depro	nterested in rece	-	nation on	the followi	ng topics f	rom your col	lege or uni	versity?		
	ression/Anxiety									
		Male		Female		Unknowr		Total		
		Freq.	Pct.	Freq.	Pct.	Freq.	Pct.	Freq.	Pct.	
1 No		180	41	254	35	5	42	446	36.6	
2 Yes		264	60	480	65	7	58	773	63.4	
Valid responses		444	36	734	60	12	1	1,219	99.0	
Invali	id responses inc	lude no respo	onse or m	ultiple respo	onses.					
•		aiving inform	nation on	the followi	ng topics f	rom your col	lege or uni	versity?		
Eatin	nterested in rece									

	Male	1	Female	•	Unknow	n	Total	
	Freq	Pct.	Freq.	Pct.	Freq.	Pct.	Freq.	Pct.
1 No	278	63	433	59	6	50	731	60.2
2 Yes	164	37	298	41	6	50	483	39.8
Valid responses =	442	36	731	60	12	1	1,214	98.6

Invalid responses include no response or multiple responses.

3A5. Are you interested in receiving information on the following topics from your college or university? Grief and loss

	Male		Female)	Unknowi	n	Total	
	Freq.	Pct.	Freq.	Pct.	Freq.	Pct.	Freq.	Pct.
1 No	237	54	380	52	6	50	637	52.6
2 Yes	203	46	351	48	6	50	575	47.4
Valid responses =	440	36	731	60	12	1	1,212	98.5

Invalid responses include no response or multiple responses.

3A6. Are you interested in receiving information on the following topics from your college or university?

How to help	others in distress					U	2	
	Male		Female)	Unknow	'n	Total	
	Freq.	Pct.	Freq.	Pct.	Freq.	Pct.	Freq.	Pct.
1 No	180	41	251	34	5	42	443	36.4
2 Yes	262	59	483	66	7	58	774	63.6
Valid responses =	442	36	734	60	12	1	1,217	98.9

Invalid responses include no response or multiple responses.

3A7. Are you interested in receiving information on the following topics from your college or university?

Injury prevention	•				-	•	-	
	Male		Female	•	Unknowi	า	Total	
	Freq.	Pct.	Freq.	Pct.	Freq.	Pct.	Freq.	Pct.
1 No	231	52	409	56	7	58	660	54.4
2 Yes	210	48	323	44	5	42	554	45.6
Valid responses =	441	36	732	60	12	1	1,214	98.6

American College Health Association-National College Health Assessment (ACHA-NCHA-II) Institutional Data Report - Spring 2019 University of Illinois Urbana Champaign

American College Health Association 8455 Colesville Road, Suite 740 Silver Spring, MD 20910 (410) 859-1500 www.acha.org

March 1, 2019 FREQUENCY REPORT Number of Surveys (n) = 1231 Web St

eb Surveys

3A8. Are you interested in receiving information on the following topics from your college or university?

Nutrition

	Male		Female	Unknown		n	Total	
	Freq.	Pct.	Freq.	Pct.	Freq.	Pct.	Freq.	Pct.
1 No	177	40	248	34	4	33	433	35.5
2 Yes	267	60	487	66	8	67	787	64.5
Valid responses =	444	36	735	60	12	1	1,220	99.1
·								

Invalid responses include no response or multiple responses.

3A9. Are you interested in receiving information on the following topics from your college or university?

Physical activity

	Male		Female	•	Unknown		Total	
	Freq.	Pct.	Freq.	Pct.	Freq.	Pct.	Freq.	Pct.
1 No	190	43	291	40	6	50	492	40.5
2 Yes	253	57	441	60	6	50	724	59.5
Valid responses =	443	36	732	60	12	1	1,216	98.8
lassa la la servicio de la servicio de la sel			ultiple needs					

Invalid responses include no response or multiple responses.

3A10. Are you interested in receiving information on the following topics from your college or university?

	Male	Male		Female		Unknown		
	Freq.	Pct.	Freq.	Pct.	Freq.	Pct.	Freq.	Pct.
1 No	272	62	414	57	8	67	705	58.0
2 Yes	169	38	319	44	4	33	510	42.0
Valid responses =	441	36	733	60	12	1	1,215	98.7
lassellation and a second	la alcoda una manan		Ithe I a manage					

Invalid responses include no response or multiple responses.

3B1. Are you interested in receiving information on the following topics from your college or university? Problem use of Internet/computer games

		abompat	ei gainee	•					
		Male		Female)	Unknowi	n	Total	
		Freq.	Pct.	Freq.	Pct.	Freq.	Pct.	Freq.	Pct.
11	No	304	68	547	75	8	67	876	71.9
2 \	Yes	141	32	186	25	4	33	343	28.1
Va	alid responses =	445	37	733	60	12	1	1,219	99.0

Invalid responses include no response or multiple responses.

3B2. Are you interested in receiving information on the following topics from your college or university? Relationship difficulties

-	Male		Female	Female Unknown		n	Total	
	Freq.	Pct.	Freq.	Pct.	Freq.	Pct.	Freq.	Pct.
1 No	229	51	388	53	7	58	634	52.0
2 Yes	217	49	344	47	5	42	585	48.0
Valid responses =	446	37	732	60	12	1	1,219	99.0

Invalid responses include no response or multiple responses.

3B3. Are you interested in receiving information on the following topics from your college or university?

Sexual assault/l	Relationship viol		vention	0		0		
	Male		Female		Unknow	n	Total	
	Freq.	Pct.	Freq.	Pct.	Freq.	Pct.	Freq.	Pct.
1 No	227	51	318	43	6	50	562	46.2 🕻
2 Yes	215	49	415	57	6	50	654	53.8
Valid responses =	442	36	733	60	12	1	1,216	98.8

Invalid responses include no response or multiple responses.

3B4. Are you interested in receiving information on the following topics from your college or university?

Sexually transmitted disease/Infection (STD/I) prevention

	wale		Female		Unknow	n	l otal	
	Freq.	Pct.	Freq.	Pct.	Freq.	Pct.	Freq.	Pct.
1 No	223	51	355	48	7	58	594	48.8
2 Yes	219	50	379	52	5	42	623	51.2
Valid responses =	442	36	734	60	12	1	1,217	98.9

American College Health Association-Nationa	I College Health Assessment (ACHA-NCHA-II)
Institutional Data Report - Spring 2019	University of Illinois Urbana Champaign
American College Health Association	

American College ricalin Association					
8455 Colesville Road, Suite 740	March 1, 2019				
Silver Spring, MD 20910	FREQUENCY REPORT				
(410) 859-1500	Number of Surveys (n) =	1231	Web	Surveys	
www.acha.org					

3B5. Are you interested in receiving information on the following topics from your college or university?

Sleep difficulties

Male		Female	•	Unknow	n	Total	
Freq.	Pct.	Freq.	Pct.	Freq.	Pct.	Freq.	Pct.
187	42	261	36	2	17	457	37.6
256	58	472	64	10	83	760	62.4
443	36	733	60	12	1	1,217	98.9
	Freq. 187 256	Freq.Pct.1874225658	Freq.Pct.Freq.1874226125658472	Freq.Pct.Freq.Pct.18742261362565847264	Freq.Pct.Freq.Pct.Freq.18742261362256584726410	Freq.Pct.Freq.Pct.187422613621725658472641083	Freq.Pct.Freq.Pct.Freq.187422613621745725658472641083760

Invalid responses include no response or multiple responses.

3B6. Are you interested in receiving information on the following topics from your college or university?

	Male	Male		Female		n	Total	
	Freq.	Pct.	Freq.	Pct.	Freq.	Pct.	Freq.	Pct.
1 No	149	34	189	26	4	33	348	28.5
2 Yes	296	67	545	74	8	67	872	71.5
Valid responses =	445	36	734	60	12	1	1,220	99.1
lassalist na analas is			ultiple needs					

Invalid responses include no response or multiple responses.

3B7. Are you interested in receiving information on the following topics from your college or university?

Suicide	prevention
---------	------------

	Male	Male		Female		n	Total	
	Freq.	Pct.	Freq.	Pct.	Freq.	Pct.	Freq.	Pct.
1 No	205	47	332	45	5	42	551	45.4
2 Yes	236	54	400	55	7	58	663	54.6
Valid responses =	441	36	732	60	12	1	1,214	98.6
lassalist na ana ana a								

Invalid responses include no response or multiple responses.

3B8. Are you interested in receiving information on the following topics from your college or university?

Tobacco use	_			_		_		
	Male		Female	•	Unknow	'n	Total	
	Freq.	Pct.	Freq.	Pct.	Freq.	Pct.	Freq.	Pct.
1 No	301	68	529	72	8	67	857	70.5
2 Yes	142	32	203	28	4	33	359	29.5
Valid responses =	443	36	732	60	12	1	1,216	98.8

Invalid responses include no response or multiple responses.

3B9. Are you interested in receiving information on the following topics from your college or university? Violence prevention

violence prevention								
	Male		Female	•	Unknow	n	Total	
	Freq.	Pct.	Freq.	Pct.	Freq.	Pct.	Freq.	Pct.
1 No	232	53	388	53	8	67	639	52.8
2 Yes	209	47	341	47	4	33	572	47.2
Valid responses =	441	36	729	60	12	1	1,211	98.4
Invalid reenenees includ	-		ultiple reepe					

Invalid responses include no response or multiple responses.

4A. Within the last 12 months, how often did you:

Wear a seatbelt when	you rode	in car?						
	Male		Female		Unknown		Total	
	Freq.	Pct.	Freq.	Pct.	Freq.	Pct.	Freq.	Pct.
1 N/A didn't do this last 12 month	1	0	4	1	0	0	5	0.4
2 Never	1	0	2	0	0	0	3	0.2
3 Rarely	3	1	6	1	0	0	9	0.7 🛚
4 Sometimes	5	1	18	2	0	0	24	2.0
5 Most of the time	69	15	102	14	2	17	179	14.6
6 Always	368	82	604	82	10	83	1,004	82.0
Valid responses =	447	37	736	60	12	1	1,224	99.4
Invested as a second second second								

montal Data Report - Opim
American College Health Association
8455 Colesville Road, Suite 740
Silver Spring, MD 20910
(410) 859-1500
www.acha.org

enterenty et innere er bana enampaign

March 1, 2019 FREQUENCY REPORT				
Number of Surveys (n)	=	1231	Web	Surveys

4B. Within the last 12 months, how often did you:

Wear a helmet when you rode a bicycle?

-	Male	-	Female		Unknow	Unknown		
	Freq.	Pct.	Freq.	Pct.	Freq.	Pct.	Freq.	Pct.
1 N/A didn't do this last 12 month	170	38	342	46	5	42	526	43.0
2 Never	136	31	185	25	3	25	339	27.7
3 Rarely	43	10	57	8	0	0	100	8.2
4 Sometimes	23	5	30	4	1	8	55	4.5 🗖
5 Most of the time	21	5	37	5	0	0	58	4.7 🗖
6 Always	52	12	86	12	3	25	145	11.9
Valid responses =	445	36	737	60	12	1	1,223	99.4

Invalid responses include no response or multiple responses.

4C. Within the last 12 months, how often did you:

Wear a helmet when you rode a motorcycle?

······································								
	Male		Female		Unknown		Total	
	Freq.	Pct.	Freq.	Pct.	Freq.	Pct.	Freq.	Pct.
1 N/A didn't do this last 12 month	381	86	666	91	9	75	1,084	88.8 🗖
2 Never	7	2	11	2	0	0	18	1.5 🛛
3 Rarely	1	0	5	1	0	0	6	0.5 ▮
4 Sometimes	7	2	2	0	0	0	9	0.7
5 Most of the time	4	1	5	1	0	0	9	0.7
6 Always	44	10	47	6	3	25	95	7.8 🗖
Valid responses =	444	36	736	60	12	1	1,221	99.2

Invalid responses include no response or multiple responses.

4D. Within the last 12 months, how often did you:

Wear a helmet when yo	ou were ir	nline skat	ing?					
-	Male		Female		Unknown		Total	
	Freq.	Pct.	Freq.	Pct.	Freq.	Pct.	Freq.	Pct.
1 N/A didn't do this last 12 month	372	84	625	85	8	67	1,034	84.6
2 Never	27	6	75	10	1	8	103	8.4 🗖
3 Rarely	6	1	12	2	0	0	18	1.5 🛛
4 Sometimes	5	1	2	0	0	0	7	0.6
5 Most of the time	3	1	5	1	0	0	8	0.7
6 Always	32	7	17	2	3	25	52	4.3 🗖
Valid responses =	445	36	736	60	12	1	1,222	99.3

Invalid responses include no response or multiple responses.

5A. Within the last 12 months:

Were you in a physic	al fight?							
	Male		Female	•	Unknow	n	Total	
	Freq.	Pct.	Freq.	Pct.	Freq.	Pct.	Freq.	Pct.
1 No	420	94	728	99	11	92	1,186	97.0
2 Yes	26	6	8	1	1	8	37	3.0
Valid responses =	446	36	736	60	12	1	1,223	99.4

Invalid responses include no response or multiple responses.

5B. Within the last 12 months:

Were you physically assaulted (do not include sexual assault)?

	Male	Male		Female		Unknown		
	Freq.	Pct.	Freq.	Pct.	Freq.	Pct.	Freq.	Pct.
1 No	438	98	728	99	11	92	1,203	98.0
2 Yes	10	2	10	1	1	8	24	2.0
Valid responses =	448	37	738	60	12	1	1,227	99.7
Invalid responses	s include no respo	onse or m	ultiple respo	nses.				

Page 7 of 60

	Data Report - S ge Health Associat	Spring 20		-	Health Asses iversity of III	-		-	
8455 Colesville F				Ma	rch 1, 2019				
Silver Spring, MI	,				EQUENCY RE	PORT			
(410) 859-1500					mber of Surve		=	1231 Web	o Surveys
www.acha.org						<i>j</i> (<i>j</i>			
<u>_</u>									
5C.Within the last 12 mont									
Were you verba	•								
	Male	D (Female	D (Unknown –	-	Total	D (
	Freq.	Pct.	Freq.	Pct.	Freq.	Pct.	Freq.	Pct.	
1 No	368	82	659	89	9	75	1,060	86.5	
2 Yes	79	18	79	11	3	25	166	13.5 📩	
Valid responses =	447	36	738	60	12	1	1,226	99.6	
Invalid response	s include no respo	onse or m	ultiple respor	nses.					
5D. Within the last 12 mon	nths:								
	ally touched with	out vour	consent?						
,	Male		Female		Unknown		Total		
	Freq.	Pct.	Freq.	Pct.	Freq.	Pct.	Freq.	Pct.	
1 No	431	97	647	88	11	92	1,114	91.0	
2 Yes				12					
	15	3	90		1	8	110	9.0 🗖	
Valid responses =	446 s include no respo	36	737	60	12	1	1,224	99.4	
	nths: netration attempt Male	ed (vagin	al, anal, oral Female) without	your consent' Unknown	?	Total		
	netration attempt	ed (vagin Pct.) without Pct.	•	? Pct.	Total Freq.	Pct.	
Was sexual pen	netration attempt Male	Pct.	Female Freq.	Pct.	Unknown Freq.	Pct.	Freq.		
1 No	netration attempt Male Freq. 444	Pct. 99	Female Freq. 697	Pct. 95	Unknown Freq. 11	Pct. 92	Freq. 1,180	96.4	
Was sexual pen 1 No 2 Yes	netration attempt Male Freq. 444 3	Pct. 99 1	Female Freq. 697 39	Pct. 95 5	Unknown Freq. 11 1	Pct. 92 8	Freq. 1,180 44	96.4 3.6 -	
Was sexual pen 1 No 2 Yes Valid responses =	netration attempt Male Freq. 444 3 447	Pct. 99 1 37	Female Freq. 697 39 736	Pct. 95 5 60	Unknown Freq. 11	Pct. 92	Freq. 1,180	96.4	
Was sexual pen 1 No 2 Yes Valid responses = Invalid response	netration attempt Male Freq. 444 3 447 s include no respon	Pct. 99 1 37	Female Freq. 697 39 736	Pct. 95 5 60	Unknown Freq. 11 1	Pct. 92 8	Freq. 1,180 44	96.4 3.6 -	
Was sexual pen 1 No 2 Yes Valid responses = Invalid response 5F. Within the last 12 mon	netration attempt Male Freq. 444 3 447 s include no respon aths:	Pct. 99 1 37 onse or m	Female Freq. 697 39 736 ultiple respor	Pct. 95 5 60 nses.	Unknown Freq. 11 1 12	Pct. 92 8	Freq. 1,180 44	96.4 3.6 -	
Was sexual pen 1 No 2 Yes Valid responses = Invalid response 5F. Within the last 12 mon	netration attempt Male Freq. 444 3 447 s include no respon aths: ally penetrated (v	Pct. 99 1 37 onse or m	Female Freq. 697 39 736 ultiple respor	Pct. 95 5 60 nses.	Unknown Freq. 11 12 r consent?	Pct. 92 8	Freq. 1,180 44 1,224	96.4 3.6 -	
Was sexual pen 1 No 2 Yes Valid responses = Invalid response 5F. Within the last 12 mon	netration attempt Male Freq. 444 3 447 s include no respon aths: ally penetrated (w Male	Pct. 99 1 37 onse or m /aginal, a	Female Freq. 697 39 736 ultiple respor nal, oral) wit Female	Pct. 95 5 60 nses.	Unknown Freq. 11 1 12 r consent? Unknown	Pct. 92 8 1	Freq. 1,180 44 1,224 Total	96.4 - 3.6 1 99.4	
Was sexual pen 1 No 2 Yes Valid responses = Invalid response 5F. Within the last 12 mon Were you sexua	netration attempt Male Freq. 444 3 447 es include no respon aths: ally penetrated (w Male Freq.	Pct. 99 1 37 onse or m vaginal, a	Female Freq. 697 39 736 ultiple respor nal, oral) wit Female Freq.	Pct. 95 5 60 nses. hout you Pct.	Unknown Freq. 11 12 r consent? Unknown Freq.	Pct. 92 8 1	Freq. 1,180 44 1,224 Total Freq.	96.4 3.6 199.4 99.4 Pct.	
Was sexual pen 1 No 2 Yes Valid responses = Invalid response 5F. Within the last 12 mon Were you sexua 1 No	netration attempt Male Freq. 444 3 447 es include no respon aths: ally penetrated (w Male Freq. 446	Pct. 99 1 37 onse or m vaginal, a Pct. 100	Female Freq. 697 39 736 ultiple respor nal, oral) wit Female Freq. 712	Pct. 95 5 60 nses. hout you Pct. 97	Unknown Freq. 11 12 r consent? Unknown Freq. 11	Pct. 92 8 1 Pct. 92	Freq. 1,180 44 1,224 Total Freq. 1,198	96.4 3.6 1 99.4 Pct. 98.0	
Was sexual pen 1 No 2 Yes Valid responses = Invalid response 5F. Within the last 12 mon Were you sexua 1 No 2 Yes	netration attempt Male Freq. 444 3 447 s include no respon aths: ally penetrated (w Male Freq. 446 1	Pct. 99 1 37 onse or m vaginal, a Pct. 100 0	Female Freq. 697 39 736 ultiple respor nal, oral) wit Female Freq. 712 23	Pct. 95 5 60 nses. hout you Pct. 97 3	Unknown Freq. 11 12 r consent? Unknown Freq. 11 1	Pct. 92 8 1 92 92 8	Freq. 1,180 44 1,224 Total Freq. 1,198 25	96.4 3.6 99.4 Pct. 98.0 2.0	
Was sexual pen 1 No 2 Yes Valid responses = Invalid response 5F. Within the last 12 mon Were you sexua 1 No 2 Yes Valid responses =	netration attempt Male Freq. 444 3 447 s include no respon aths: ally penetrated (w Male Freq. 446 1 447	Pct. 99 1 37 onse or m vaginal, a Pct. 100 0 37	Female Freq. 697 39 736 ultiple respor nal, oral) wit Female Freq. 712 23 735	Pct. 95 5 60 nses. hout you Pct. 97 3 60	Unknown Freq. 11 12 r consent? Unknown Freq. 11	Pct. 92 8 1 Pct. 92	Freq. 1,180 44 1,224 Total Freq. 1,198	96.4 3.6 1 99.4 Pct. 98.0	
Was sexual pen 1 No 2 Yes Valid responses = Invalid response 5F. Within the last 12 mon Were you sexua 1 No 2 Yes Valid responses =	netration attempt Male Freq. 444 3 447 s include no respon aths: ally penetrated (w Male Freq. 446 1	Pct. 99 1 37 onse or m vaginal, a Pct. 100 0 37	Female Freq. 697 39 736 ultiple respor nal, oral) wit Female Freq. 712 23 735	Pct. 95 5 60 nses. hout you Pct. 97 3 60	Unknown Freq. 11 12 r consent? Unknown Freq. 11 1	Pct. 92 8 1 92 92 8	Freq. 1,180 44 1,224 Total Freq. 1,198 25	96.4 3.6 99.4 Pct. 98.0 2.0	
Was sexual pen 1 No 2 Yes Valid responses = Invalid response 5F. Within the last 12 mon Were you sexua 1 No 2 Yes Valid responses = Invalid response	hetration attempt Male Freq. 444 3 447 es include no respon aths: ally penetrated (w Male Freq. 446 1 447 es include no respon	Pct. 99 1 37 onse or m vaginal, a Pct. 100 0 37	Female Freq. 697 39 736 ultiple respor nal, oral) wit Female Freq. 712 23 735	Pct. 95 5 60 nses. hout you Pct. 97 3 60	Unknown Freq. 11 12 r consent? Unknown Freq. 11 1	Pct. 92 8 1 92 92 8	Freq. 1,180 44 1,224 Total Freq. 1,198 25	96.4 3.6 99.4 Pct. 98.0 2.0	
Was sexual pen 1 No 2 Yes Valid responses = Invalid response 5F. Within the last 12 mon Were you sexua 1 No 2 Yes Valid responses = Invalid response 5G. Within the last 12 mor Were you a vict	netration attempt Male Freq. 444 3 447 s include no respon aths: ally penetrated (w Male Freq. 446 1 447 s include no respon ths: im of stalking (e.	Pct. 99 1 37 onse or m vaginal, a Pct. 100 0 37 onse or m	Female Freq. 697 39 736 ultiple respor nal, oral) wit Female Freq. 712 23 735 ultiple respor	Pct. 95 5 60 nses. hout you Pct. 97 3 60 nses.	Unknown Freq. 11 12 r consent? Unknown Freq. 11 1 12	Pct. 92 8 1 92 8 1	Freq. 1,180 44 1,224 Total Freq. 1,198 25 1,223	96.4 3.6 99.4 99.4 Pct. 98.0 2.0 99.4	
Was sexual pen 1 No 2 Yes Valid responses = Invalid response 5F. Within the last 12 mon Were you sexua 1 No 2 Yes Valid responses = Invalid response 5G. Within the last 12 mor	netration attempt Male Freq. 444 3 447 s include no respon aths: ally penetrated (w Male Freq. 446 1 447 s include no respon ths: s include no respon ths: s include no respon ths:	Pct. 99 1 37 onse or m vaginal, a Pct. 100 0 37 onse or m	Female Freq. 697 39 736 ultiple respon nal, oral) wit Female Freq. 712 23 735 ultiple respon	Pct. 95 5 60 nses. hout you Pct. 97 3 60 nses.	Unknown Freq. 11 12 r consent? Unknown Freq. 11 12 12	Pct. 92 8 1 92 8 1	Freq. 1,180 44 1,224 Total Freq. 1,198 25 1,223 hall, or offic	96.4 3.6 99.4 99.4 Pct. 98.0 2.0 99.4	
Was sexual pen 1 No 2 Yes Valid responses = Invalid response 5F. Within the last 12 mon Were you sexua 1 No 2 Yes Valid responses = Invalid response 5G. Within the last 12 mor Were you a vict	netration attempt Male Freq. 444 3 447 s include no respon aths: ally penetrated (w Male Freq. 446 1 447 s include no respon ths: sim of stalking (e. s/phone calls)? Male	Pct. 99 1 37 onse or m vaginal, a vaginal, a Pct. 100 0 37 onse or m	Female Freq. 697 39 736 ultiple respon nal, oral) wit Female Freq. 712 23 735 ultiple respon	Pct. 95 5 60 nses. hout you Pct. 97 3 60 nses. utside you	Unknown Freq. 11 12 r consent? Unknown Freq. 11 1 12 ur classroom, i Unknown	Pct. 92 8 1 Pct. 92 8 1	Freq. 1,180 44 1,224 Total Freq. 1,198 25 1,223 hall, or offic. Total	96.4 3.6 99.4 Pct. 98.0 2.0 99.4 99.4	
Was sexual pen 1 No 2 Yes Valid responses = Invalid response 5F. Within the last 12 mon Were you sexua 1 No 2 Yes Valid responses = Invalid response 5G. Within the last 12 mon Were you a vict repeated emails	netration attempt Male Freq. 444 3 447 s include no respon aths: ally penetrated (w Male Freq. 446 1 447 s include no respon ths: im of stalking (e. s/phone calls)? Male Freq.	Pct. 99 1 37 onse or m vaginal, a Pct. 100 0 37 onse or m .g., waitin Pct.	Female Freq. 697 39 736 ultiple respon nal, oral) wit Female Freq. 712 23 735 ultiple respon og for you ou Female Freq.	Pct. 95 5 60 nses. hout you Pct. 97 3 60 nses. utside you Pct.	Unknown Freq. 11 12 r consent? Unknown Freq. 11 12 ur classroom, i Unknown Freq.	Pct. 92 8 1 Pct. 92 8 1 residence Pct.	Freq. 1,180 44 1,224 Total Freq. 1,198 25 1,223 hall, or office Total Freq.	96.4 3.6 99.4 Pct. 98.0 2.0 99.4 99.4	
Was sexual pen 1 No 2 Yes Valid responses = Invalid response 5F. Within the last 12 mon Were you sexua 1 No 2 Yes Valid responses = Invalid response 5G. Within the last 12 mor Were you a vict repeated emails 1 No	netration attempt Male Freq. 444 3 447 s include no respon aths: ally penetrated (w Male Freq. 446 1 447 s include no respon ths: sim of stalking (e. s/phone calls)? Male Freq. 441	Pct. 99 1 37 onse or m vaginal, a Pct. 100 0 37 onse or m .g., waitin Pct. 99	Female Freq. 697 39 736 ultiple respon nal, oral) wit Female Freq. 712 23 735 ultiple respon og for you ou Female Freq. 703	Pct. 95 5 60 nses. hout you Pct. 97 3 60 nses. Itside you Pct. 95	Unknown Freq. 11 12 r consent? Unknown Freq. 11 12 ur classroom, 1 Unknown Freq. 11	Pct. 92 8 1 Pct. 92 8 1 *residence Pct. 92	Freq. 1,180 44 1,224 Total Freq. 1,198 25 1,223 hall, or office Total Freq. 1,183	96.4 3.6 99.4 Pct. 98.0 2.0 99.4 99.4 • • •	
Was sexual pen 1 No 2 Yes Valid responses = Invalid response 5F. Within the last 12 mon Were you sexua 1 No 2 Yes Valid responses = Invalid response 5G. Within the last 12 mon Were you a vict repeated emails	netration attempt Male Freq. 444 3 447 s include no respon aths: ally penetrated (w Male Freq. 446 1 447 s include no respon ths: im of stalking (e. s/phone calls)? Male Freq.	Pct. 99 1 37 onse or m vaginal, a Pct. 100 0 37 onse or m .g., waitin Pct.	Female Freq. 697 39 736 ultiple respon nal, oral) wit Female Freq. 712 23 735 ultiple respon og for you ou Female Freq.	Pct. 95 5 60 nses. hout you Pct. 97 3 60 nses. utside you Pct.	Unknown Freq. 11 12 r consent? Unknown Freq. 11 12 ur classroom, i Unknown Freq.	Pct. 92 8 1 Pct. 92 8 1 residence Pct.	Freq. 1,180 44 1,224 Total Freq. 1,198 25 1,223 hall, or office Total Freq.	96.4 3.6 99.4 Pct. 98.0 2.0 99.4 99.4	

6A. Within the last 12 months, have you been in an intimate (coupled/partnered) relationship that was:

Emotionally abusive	e? (e.g., calle	ed deroga	atory names	s, yelled at	, ridiculed)			
	Male		Female		Unknown		Total	
	Freq.	Pct.	Freq.	Pct.	Freq.	Pct.	Freq.	Pct.
1 No	423	94	671	91	11	92	1,132	92.3
2 Yes	25	6	67	9	1	8	95	7.7 🗖
Valid responses =	448	37	738	60	12	1	1,227	99.7

Invalid responses include no response or multiple responses.

6B. Within the last 12 months, have you been in an intimate (coupled / partnered) relationship that was:

Physically abusive? (e.g., kicked, slapped, punched)

	Male			Female		Unknown			
	Freq.	Pct.	Freq.	Pct.	Freq.	Pct.	Freq.	Pct.	
1 No	447	100	727	99	11	92	1,214	98.9	
2 Yes	1	0	11	2	1	8	13	1.1	
Valid responses =	448	37	738	60	12	1	1,227	99.7	

American College Health Association-National College Health Assessment (ACHA-NCHA-II) Institutional Data Report - Spring 2019 University of Illinois Urbana Champaign

American College	e Health Association					
8455 Colesville R	≀oad, Suite 740	March 1, 2019				
Silver Spring, MD	20910	FREQUENCY REPORT				
(410) 859-1500		Number of Surveys (n) =	1231	Web	Surveys	
<u>www.acha.org</u>						

6C. Within the last 12 months, have you been in an intimate (coupled / partnered) relationship that was:

Sexually abusive? (e.g., forced to have sex when you didn't want it, forced to perform or have an

unwanted sex	ual act performed	on you)						
	Male		Female)	Unknow	n	Total	
	Freq.	Pct.	Freq.	Pct.	Freq.	Pct.	Freq.	Pct.
1 No	443	99	722	98	11	92	1,205	98.3
2 Yes	4	1	16	2	1	8	21	1.7
Valid responses =	447	36	738	60	12	1	1,226	99.6

Invalid responses include no response or multiple responses.

7A. Do you feel safe on this campus (daytime)?

	Male		Female	•	Unknow	n	Total	
	Freq.	Pct.	Freq.	Pct.	Freq.	Pct.	Freq.	Pct.
1 Not safe at all	2	1	0	0	1	8	3	0.2
2 Somewhat unsafe	1	0	4	1	0	0	5	0.4 I
3 Somewhat safe	41	9	141	19	1	8	190	15.6 💻
4 Very safe	400	90	589	80	10	83	1,020	83.7
Valid responses =	444	36	734	60	12	1	1,218	98.9

Invalid responses include no response or multiple responses.

7B. Do you feel safe on this campus (nighttime)?

-	Male		Female		Unknown		Total	
	Freq.	Pct.	Freq.	Pct.	Freq.	Pct.	Freq.	Pct.
1 Not safe at all	2	1	21	3	2	17	25	2.1 🛛
2 Somewhat unsafe	25	6	206	28	2	17	238	19.6
3 Somewhat safe	238	54	399	54	6	50	660	54.2
4 Very safe	179	40	107	15	2	17	294	24.2
Valid responses =	444	36	733	60	12	1	1,217	98.9

Invalid responses include no response or multiple responses.

7C. Do you feel safe in the community surrounding this school (daytime)?

	Male		Female		Unknown		Total	
	Freq.	Pct.	Freq.	Pct.	Freq.	Pct.	Freq.	Pct.
1 Not safe at all	1	0	10	1	1	8	13	1.1 0
2 Somewhat unsafe	31	7	82	11	1	8	117	9.6
3 Somewhat safe	181	41	365	50	6	50	567	46.6
4 Very safe	230	52	277	38	4	33	520	42.7
Valid responses =	443	36	734	60	12	1	1,217	98.9

Invalid responses include no response or multiple responses.

7D. Do you feel safe in the community surrounding this school (nighttime)?

	Male	Male		Female		Unknown		
	Freq.	Pct.	Freq.	Pct.	Freq.	Pct.	Freq.	Pct.
1 Not safe at all	25	6	127	17	3	25	161	13.3
2 Somewhat unsafe	131	30	302	41	6	50	444	36.6
3 Somewhat safe	195	44	239	33	1	8	452	37.2
4 Very safe	91	21	64	9	2	17	157	12.9
Valid responses =	442	36	732	60	12	1	1,214	98.6

Invalid responses include no response or multiple responses.

8A1. Within the last thirty days,	on how ma	any days	did you use	: Ciç	garettes?			
	Male		Female		Unknown		Total	
	Freq.	Pct.	Freq.	Pct.	Freq.	Pct.	Freq.	Pct.
1 Never used	344	77	609	83	8	67	984	80.3
2 Have used, but not in last 30	73	16	89	12	0	0	166	13.5 🗖
3 1 - 2 days	14	3	20	3	2	17	37	3.0
	F	4	4	4	0	0	0	07

0	9	0.7
0	8	0.7
0	7	0.6
0	4	0.3
17	11	0.9
1	1,226	99.6
	0 0 0 17 1	17 11

American College Health Association			
8455 Colesville Road, Suite 740	March 1, 2019		
Silver Spring, MD 20910	FREQUENCY REPORT		
(410) 859-1500	Number of Surveys (n) =	1231 Web	Surveys
www.acha.org			

8A10. Within the last thirty days, on how many days did you use: E-cigarettes?

	Male		Female		Unknow	Unknown		Total	
	Freq.	Pct.	Freq.	Pct.	Freq.	Pct.	Freq.	Pct.	
1 Never used	322	72	576	79	8	67	928	76.0	
2 Have used, but not in last 30	64	14	64	9	1	8	130	10.6	
3 1 - 2 days	18	4	26	4	0	0	46	3.8	
4 3 - 5 days	5	1	20	3	0	0	25	2.0	0
5 6 - 9 days	6	1	7	1	0	0	14	1.1	I
6 10 - 19 days	9	2	11	2	0	0	20	1.6	0
7 20 - 29 days	7	2	7	1	1	8	16	1.3	D
8 Used daily	16	4	22	3	2	17	42	3.4	
Valid responses =	447	37	733	60	12	1	1,221	99.2	

Invalid responses include no response or multiple responses.

8A2. Within the last thirty days,	Тс	obacco from a							
	Male		Female		Unknowr	า	Total		
	Freq.	Pct.	Freq.	Pct.	Freq.	Pct.	Freq.	Pct.	
1 Never used	370	83	638	87	9	75	1,042	85.2	
2 Have used, but not in last 30	58	13	83	11	2	17	146	11.9	
3 1 - 2 days	12	3	10	1	0	0	23	1.9	0
4 3 - 5 days	2	0	1	0	0	0	3	0.2	1
5 6 - 9 days	1	0	1	0	0	0	2	0.2	I
6 10 - 19 days	1	0	3	0	0	0	4	0.3	1
7 20 - 29 days	1	0	1	0	0	0	2	0.2	I
8 Used daily	0	0	0	0	1	8	1	0.1	I
Valid responses =	445	36	737	60	12	1	1,223	99.4	

Invalid responses include no response or multiple responses.

8A3. Within the last thirty days,	Ci	gars, little cig	cigarettes?						
	Male		Female		Unknow	n	Total		
	Freq.	Pct.	Freq.	Pct.	Freq.	Pct.	Freq.	Pct.	
1 Never used	359	80	680	92	10	83	1,075	87.6	
2 Have used, but not in last 30	76	17	51	7	1	8	130	10.6	
3 1 - 2 days	10	2	4	1	0	0	14	1.1	1
4 3 - 5 days	1	0	2	0	0	0	3	0.2	1
5 6 - 9 days	1	0	0	0	0	0	2	0.2	1
6 10 - 19 days	0	0	1	0	0	0	1	0.1	1
7 20 - 29 days	1	0	0	0	0	0	1	0.1	I
8 Used daily	0	0	0	0	1	8	1	0.1	1
Valid responses =	448	37	738	60	12	1	1,227	99.7	

Invalid responses include no response or multiple responses.

	Male		Female		Unknow	n	Total		
	Freq.	Pct.	Freq.	Pct.	Freq.	Pct.	Freq.	Pct.	
Never used	406	91	716	97	10	83	1,161	94.9	
Have used, but not in last 30	30	7	17	2	1	8	48	3.9	
1 - 2 days	3	1	1	0	0	0	4	0.3	1
3 - 5 days	3	1	1	0	0	0	4	0.3	I I
6 - 9 days	2	1	2	0	0	0	4	0.3	I.
10 - 19 days	0	0	1	0	0	0	1	0.1	I
20 - 29 days	0	0	0	0	0	0	0	0.0	
Used daily	0	0	0	0	1	8	1	0.1	I
lid responses =	444	36	738	60	12	1	1,223	99.4	

Invalid responses include no response or multiple responses.

Page 10 of 60

American College Health Association-National College Health Assessment (ACHA-NCHA-II) Institutional Data Report - Spring 2019

American College Health Association
8455 Colesville Road, Suite 740
Silver Spring, MD 20910
(410) 859-1500
www.acha.org

University of Illinois Urbana Champaign

ville Road, Suite 740	March 1, 2019				
g, MD 20910	FREQUENCY REPORT				
500	Number of Surveys (n) =	1231	Web	Surveys	
<u>orq</u>					

Alcohol (beer, wine, liquor)? 8A5. Within the last thirty days, on how many days did you use:

	Male		Female	;	Unknow	n	Total	
	Freq.	Pct.	Freq.	Pct.	Freq.	Pct.	Freq.	Pct.
1 Never used	106	24	112	15	3	25	225	18.4
Have used, but not in last 30	70	16	90	12	3	25	175	14.3
- 2 days	55	12	149	20	1	8	210	17.2
3 - 5 days	77	17	139	19	2	17	222	18.2
6 - 9 days	70	16	126	17	0	0	197	16.1
0 - 19 days	49	11	93	13	2	17	146	11.9
0 - 29 days	16	4	23	3	0	0	40	3.3
Jsed daily	4	1	3	0	1	8	8	0.7
lid responses =	447	37	735	60	12	1	1,223	99.4

Invalid responses include no response or multiple responses.

8A6. Within the last thirty days, on how many days did you use: Marijuana (pot, weed, hashish, hash oil)? Unknown Male Female Total Freq. Freq. Pct. Freq. Pct. Freq. Pct. Pct. 1 Never used 290 65 457 62 58 770 62.9 7 17 2 Have used, but not in last 30 78 137 19 2 17 222 18.1 31-2 days 25 6 50 7 0 0 80 6.5 🗖 43 - 5 days 12 27 4 3 1 8 40 3.3 🗖 56-9 days 7 2 16 2 0 0 23 1.9 🛛 6 10 - 19 days 9 24 2.8 🛛 2 3 0 0 34 1.9 🛚 2 7 20 - 29 days 11 3 11 0 0 23 2.7 📮 2 8 Used daily 15 3 15 2 17 33 Valid responses = 447 36 737 60 12 1 1,225 99.5

Invalid responses include no response or multiple responses.

1 Never used 415 93 695 94 10 83 1,147 93.9 2 Have used, but not in last 30 21 5 31 4 0 0 54 4.4 3 1 - 2 days 7 2 6 1 1 8 14 1.7 4 3 - 5 days 1 0 2 0 0 0 3 0.2 5 6 - 9 days 0 0 1 0 2 0 0 1 0.7 6 10 - 19 days 1 0 1 0 0 0 0 0 0 0.4 7 20 - 29 days 0 0 0 0 0 0 0.4 0.4	the last thirty days, or	any days did you use	: Cocaine (crack, re	ock, freebase)?	
1 Never used 415 93 695 94 10 83 1,147 93.9 2 Have used, but not in last 30 21 5 31 4 0 0 54 4.4 3 1 - 2 days 7 2 6 1 1 8 14 1.7 4 3 - 5 days 1 0 2 0 0 0 3 0.2 5 6 - 9 days 0 0 1 0 1 0 0 1 0.7 6 10 - 19 days 1 0 1 0 0 0 0 0 0 0.4 7 20 - 29 days 0 0 0 0 0 0 0.4 0.4		Female	Unknown	Total	
2 Have used, but not in last 30 21 5 31 4 0 0 54 4.4 3 1 - 2 days 7 2 6 1 1 8 14 1.4 4 3 - 5 days 1 0 2 0 0 0 3 0.2 5 6 - 9 days 0 0 1 0 0 0 1 0.4 6 10 - 19 days 1 0 1 0 0 0 2 0.2 7 20 - 29 days 0 0 0 0 0 0 0.4 0.4		Pct. Freq.	Pct. Freq.	Pct. Freq.	Pct.
31 - 2 days 7 2 6 1 1 8 14 1.1 43 - 5 days 1 0 2 0 0 0 3 0.2 56 - 9 days 0 0 1 0 2 0 0 1 0.2 6 10 - 19 days 1 0 1 0 0 0 2 0.2 7 20 - 29 days 0 0 0 0 0 0 0 0 0	1	93 695	94 10	83 1,147	93.9
43-5 days 1 0 2 0 0 3 0.2 56-9 days 0 0 1 0 0 0 1 0.2 610-19 days 1 0 1 0 0 0 2 0.2 720-29 days 0 0 0 0 0 0 0 0 0	but not in last 30	5 31	4 0	0 54	4.4
56-9 days0010010.1610-19 days10100020.27 20 - 29 days00000000		2 6	1 1	8 14	1.1 📕
6 10 - 19 days1010020.27 20 - 29 days0000000		0 2	0 0	0 3	0.2
7 20 - 29 days 0 0 0 0 0 0 0 0 0		0 1	0 0	0 1	0.1
•	S	0 1	0 0	0 2	0.2
	S	0 0	0 0	0 0	0.0
8 Used daily 0 0 0 0 1 8 1 0.1		0 0	0 1	8 1	0.1
Valid responses = 445 36 736 60 12 1 1,222 99.3	ses =	36 736	60 12	1 1,222	99.3

Invalid responses include no response or multiple responses.

8A8. Within the last thirty days, on how many days did you use:					Methamphetamine (crystal, meth, ice, crank)					
	Male		Female		Unknowr	า	Total			
	Freq.	Pct.	Freq.	Pct.	Freq.	Pct.	Freq.	Pct.		
1 Never used	442	99	730	99	11	92	1,212	99.0		
2 Have used, but not in last 30	4	1	4	1	0	0	8	0.7 I		
3 1 - 2 days	0	0	0	0	0	0	0	0.0		
4 3 - 5 days	0	0	1	0	0	0	1	0.1 I		
5 6 - 9 days	1	0	1	0	0	0	2	0.2		
6 10 - 19 days	0	0	0	0	0	0	0	0.0		
7 20 - 29 days	0	0	0	0	0	0	0	0.0		
8 Used daily	0	0	0	0	1	8	1	0.1 ^I		
Valid responses =	447	37	736	60	12	1	1,224	99.4		

Invalid responses include no response or multiple responses.

Page 11 of 60

American College Health Association-National College Health Assessment (ACHA-NCHA-II) Institutional Data Report - Spring 2019

montational Data Report Opri	1
American College Health Association	
8455 Colesville Road, Suite 740	
Silver Spring, MD 20910	
(410) 859-1500	
<u>www.acha.org</u>	

University of Illinois Urbana Champaign

40	March 1, 2019			
	FREQUENCY REPORT			
	Number of Surveys (n) =	1231	Web	Surveys

8A9. Within the last thirty days, on how many days did you use: Other amphetamines (diet pills, bennies)?

	Male		Female	•	Unknow	n	Total	
	Freq.	Pct.	Freq.	Pct.	Freq.	Pct.	Freq.	Pct.
1 Never used	424	95	715	97	10	83	1,178	96.2
2 Have used, but not in last 30	18	4	12	2	0	0	30	2.4 🛛
3 1 - 2 days	2	0	5	1	0	0	7	0.6
4 3 - 5 days	0	0	2	0	1	8	3	0.2
5 6 - 9 days	0	0	2	0	0	0	2	0.2
6 10 - 19 days	1	0	1	0	0	0	2	0.2
7 20 - 29 days	1	0	0	0	0	0	1	0.1
8 Used daily	1	0	0	0	1	8	2	0.2
Valid responses =	447	36	737	60	12	1	1,225	99.5

Invalid responses include no response or multiple responses.

8B1. Within the last thirty days, on how many days did you use: Sedatives (downers, ludes)? Male Female Unknown Total Freq. Pct. Freq. Pct. Freq. Pct. Freq. Pct. 1 Never used 1,168 95.5 🗖 2 Have used, but not in last 30 2.5 31 - 2 days 0.8 I 43 - 5 days 0.2 I 56-9 days 0.1 I 0.4 I 6 10 - 19 days 7 20 - 29 days 0.2 I 8 Used daily 0.2 1,223 Valid responses = 99.4

Invalid responses include no response or multiple responses.

8B2. Within the last thirty days, o	on how ma	any days	did you use:	На	llucinogens (LSD, PCP)?			
	Male		Female		Unknow	n	Total		
	Freq.	Pct.	Freq.	Pct.	Freq.	Pct.	Freq.	Pct.	
1 Never used	402	90	700	95	10	83	1,140	93.1	
2 Have used, but not in last 30	31	7	31	4	1	8	64	5.2	
3 1 - 2 days	12	3	3	0	0	0	15	1.2	I
4 3 - 5 days	0	0	1	0	0	0	1	0.1	I.
5 6 - 9 days	2	0	1	0	0	0	3	0.2	I
6 10 - 19 days	0	0	0	0	0	0	0	0.0	
7 20 - 29 days	0	0	0	0	0	0	0	0.0	
8 Used daily	0	0	0	0	1	8	1	0.1	I
Valid responses =	447	37	736	60	12	1	1,224	99.4	
· · · · · ·									

Invalid responses include no response or multiple responses.

8B3. Within the last thirty days, on how many days did you use: Anabolic steroids (Testosterone)? Male Female Unknown Total Pct. Freq. Pct. Pct. Pct. Freq. Freq. Freq. 1 Never used 1,210 99.1 🗖 2 Have used, but not in last 30 0.5 I 31-2 days 0.1 I 43 - 5 days 0.0 56-9 days 0.2 I 6 10 - 19 days 0.0 7 20 - 29 days 0.1 8 Used daily 0.1 Valid responses = 1,221 99.2

Invalid responses include no response or multiple responses.

Page 12 of 60

American College Health Association					
8455 Colesville Road, Suite 740	March 1, 2019				
Silver Spring, MD 20910	FREQUENCY REPORT				
(410) 859-1500	Number of Surveys (n) =	1231	Web	Surveys	
www.acha.org					

8B4. Within the last thirty days, on how many days did you use: Opiates (heroin, smack)?

	Male		Female	•	Unknow	n	Total	
	Freq.	Pct.	Freq.	Pct.	Freq.	Pct.	Freq.	Pct.
1 Never used	436	98	728	99	11	92	1,204	98.4 🗖
2 Have used, but not in last 30	6	1	4	1	0	0	10	0.8 I
3 1 - 2 days	3	1	2	0	0	0	5	0.4 I
4 3 - 5 days	0	0	0	0	0	0	0	0.0
5 6 - 9 days	1	0	1	0	0	0	2	0.2
6 10 - 19 days	0	0	0	0	0	0	0	0.0
7 20 - 29 days	0	0	0	0	0	0	0	0.0
8 Used daily	1	0	0	0	1	8	2	0.2
Valid responses =	447	37	735	60	12	1	1,223	99.4

Invalid responses include no response or multiple responses.

8B5.. Within the last thirty days, on how many days did you use: Inhalants (glue, solvents, gas)?

	Male	Male			Unknow	n	Total		
	Freq.	Pct.	Freq.	Pct.	Freq.	Pct.	Freq.	Pct.	
1 Never used	439	98	727	99	11	100	1,206	98.6	
2 Have used, but not in last 30	4	1	7	1	0	0	11	0.9	
3 1 - 2 days	2	0	1	0	0	0	3	0.2 I	
4 3 - 5 days	0	0	1	0	0	0	1	0.1	
5 6 - 9 days	1	0	0	0	0	0	1	0.1	
6 10 - 19 days	1	0	0	0	0	0	1	0.1	
7 20 - 29 days	0	0	0	0	0	0	0	0.0	
8 Used daily	0	0	0	0	0	0	0	0.0	
Valid responses =	447	37	736	60	11	1	1,223	99.4	

Invalid responses include no response or multiple responses.

8B6. Within the last thirty days, a	on how ma	any days	did you use	e: MC	MA (Ecstasy	/)?			
	Male		Female	Female		Unknown			
	Freq.	Pct.	Freq.	Pct.	Freq.	Pct.	Freq.	Pct.	
1 Never used	416	93	699	95	9	82	1,152	94.4	
2 Have used, but not in last 30	27	6	32	4	2	18	62	5.1 🗖	
3 1 - 2 days	2	0	1	0	0	0	3	0.2	
4 3 - 5 days	0	0	1	0	0	0	1	0.1	
5 6 - 9 days	0	0	1	0	0	0	1	0.1	
6 10 - 19 days	0	0	0	0	0	0	0	0.0	
7 20 - 29 days	1	0	0	0	0	0	1	0.1	
8 Used daily	0	0	0	0	0	0	0	0.0	
Valid responses =	446	37	734	60	11	1	1,220	99.1	

Invalid responses include no response or multiple responses.

8B7. Within the last thirty days, on how many days did you use: Other club drugs (GHB, Ketamine, Rohypnol)? Male Female Unknown Total Freq. Freq. Pct. Pct. Freq. Pct. Freq. Pct. 1 Never used 435 98 724 98 11 100 1,199 98.1 🗖 2 Have used, but not in last 30 2 9 10 1 0 0 19 1.6 31-2 days 1 0 0 0 0 2 0.2 I 1 43 - 5 days 0 0 0 0 0 0.1 I 1 1 5 6 - 9 days 0 0 0 0 0 0 0 0.0 6 10 - 19 days 1 0 0 0 0 0 1 0.1 ^I 7 20 - 29 days 0 0 0 0 0 0 0 0.0 0 0 0 0 0 0 8 Used daily 0 0.0 Valid responses = 446 36 736 60 11 1,222 1 99.3

Invalid responses include no response or multiple responses.

Page 13 of 60

American College Health Association				
8455 Colesville Road, Suite 740	March 1, 2019			
Silver Spring, MD 20910	FREQUENCY REPORT			
(410) 859-1500	Number of Surveys (n) =	1231	Web	Surveys
<u>www.acha.org</u>				

8B8. Within the last thirty days, on how many days did you use: Other illegal drugs?

	Male		Female	•	Unknow	n	Total	
	Freq.	Pct.	Freq.	Pct.	Freq.	Pct.	Freq.	Pct.
1 Never used	428	96	709	97	9	82	1,174	96.3
2 Have used, but not in last 30	14	3	22	3	1	9	38	3.1 🛛
3 1 - 2 days	2	0	2	0	1	9	5	0.4 I
4 3 - 5 days	0	0	1	0	0	0	1	0.1
5 6 - 9 days	1	0	0	0	0	0	1	0.1
6 10 - 19 days	0	0	0	0	0	0	0	0.0
7 20 - 29 days	0	0	0	0	0	0	0	0.0
8 Used daily	0	0	0	0	0	0	0	0.0
Valid responses =	445	37	734	60	11	1	1,219	99.0

Invalid responses include no response or multiple responses.

9A1. Within the last thirty days, how often do you think the typical student at your school used: Cigarettes?

0.9								
	Male		Female	•	Unknow	n	Total	
	Freq.	Pct.	Freq.	Pct.	Freq.	Pct.	Freq.	Pct.
1 Never used	79	18	70	10	4	36	160	13.3
2 Have used, but not in last 30	76	17	116	16	2	18	197	16.3
3 1 - 2 days	81	18	143	20	1	9	228	18.9
4 3 - 5 days	65	15	123	17	1	9	196	16.3
5 6 - 9 days	45	10	117	16	2	18	166	13.8
6 10 - 19 days	51	12	72	10	0	0	126	10.4
7 20 - 29 days	17	4	31	4	0	0	49	4.1
8 Used daily	26	6	55	8	1	9	84	7.0
Valid responses =	440	36	727	60	11	1	1,206	98.0

Invalid responses include no response or multiple responses.

9A10. Within the last thirty days, how often do you think the typical student at your school used:

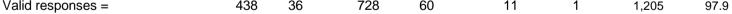
E-cigarettes?		-			-			
-	Male		Female	•	Unknow	n	Total	
	Freq.	Pct.	Freq.	Pct.	Freq.	Pct.	Freq.	Pct.
1 Never used	62	14	58	8	3	27	128	10.6
2 Have used, but not in last 30	38	9	47	7	1	9	87	7.2
3 1 - 2 days	54	12	92	13	3	27	151	12.5
4 3 - 5 days	46	11	82	11	0	0	132	10.9
5 6 - 9 days	55	13	82	11	1	9	141	11.7
6 10 - 19 days	71	16	141	19	1	9	219	18.2
7 20 - 29 days	43	10	60	8	0	0	106	8.8
8 Used daily	70	16	166	23	2	18	242	20.1
Valid responses =	439	36	728	60	11	1	1,206	98.0

Invalid responses include no response or multiple responses.

9A2. Within the last thirty days, how often do you think the typical student at your school used:

Tobacco from a water pipe (hookah)?

	Male						n	Total		
	Freq.	Pct.	Freq.	Pct.	Freq.	Pct.	Freq.	Pct.		
1 Never used	118	27	152	21	4	36	282	23.4		
2 Have used, but not in last 30	110	25	182	25	4	36	301	25.0		
3 1 - 2 days	90	21	141	19	0	0	237	19.7		
4 3 - 5 days	53	12	109	15	1	9	166	13.8		
5 6 - 9 days	31	7	79	11	1	9	113	9.4		
6 10 - 19 days	22	5	33	5	0	0	59	4.9		
7 20 - 29 days	9	2	17	2	0	0	26	2.2		
8 Used daily	5	1	15	2	1	9	21	1.7		
Valid reconnece -	120	26	700	60	11	1	1 205	07.0		



American College Health Association 8455 Colesville Road, Suite 740 Silver Spring, MD 20910 (410) 859-1500 www.acha.org

March 1, 2019 FREQUENCY REPORT

9-1500	Number of Surveys (n) =	1231	Web	Surveys
a ora				

9A3. Within the last thirty days, how often do you think the typical student at your school used:

Cigars, little cigars, clove cigarettes?

	Male		Female	•	Unknow	n	Total	
	Freq.	Pct.	Freq.	Pct.	Freq.	Pct.	Freq.	Pct.
1 Never used	127	29	178	25	5	46	321	26.7
2 Have used, but not in last 30	119	27	212	29	2	18	339	28.2
3 1 - 2 days	95	22	156	22	2	18	258	21.4
4 3 - 5 days	36	8	80	11	0	0	120	10.0
5 6 - 9 days	33	8	55	8	1	9	89	7.4
6 10 - 19 days	16	4	20	3	0	0	38	3.2 🗖
7 20 - 29 days	6	1	10	1	0	0	16	1.3 📮
8 Used daily	7	2	14	2	1	9	22	1.8 🗖
Valid responses =	439	36	725	60	11	1	1,203	97.7

Invalid responses include no response or multiple responses.

9A4. Within the last thirty days, how often do you think the typical student at your school used: Smokeless tobacco?

	Male		Female)	Unknow	n	Total	
	Freq.	Pct.	Freq.	Pct.	Freq.	Pct.	Freq.	Pct.
1 Never used	151	35	207	29	4	36	373	31.0
2 Have used, but not in last 30	95	22	173	24	3	27	277	23.0
3 1 - 2 days	81	19	129	18	2	18	216	18.0
4 3 - 5 days	43	10	77	11	0	0	122	10.1
5 6 - 9 days	31	7	62	9	1	9	97	8.1
6 10 - 19 days	20	5	36	5	0	0	58	4.8
7 20 - 29 days	10	2	14	2	0	0	24	2.0
8 Used daily	6	1	28	4	1	9	35	2.9
Valid responses =	437	36	726	60	11	1	1,202	97.6

Invalid responses include no response or multiple responses.

9A5. Within the last thirty days, how often do you think the typical student at your school used:

Alcohol (beer, wine, li	quor)?				2			
	Male		Female		Unknow	n	Total	
	Freq.	Pct.	Freq.	Pct.	Freq.	Pct.	Freq.	Pct.
1 Never used	23	5	14	2	2	18	40	3.3 🗖
2 Have used, but not in last 30	9	2	6	1	2	18	18	1.5 🛛
3 1 - 2 days	28	6	59	8	1	9	90	7.4
4 3 - 5 days	68	15	51	7	0	0	120	9.9
5 6 - 9 days	83	19	122	17	1	9	210	17.4
6 10 - 19 days	134	30	271	37	3	27	421	34.8
7 20 - 29 days	45	10	115	16	1	9	165	13.6
8 Used daily	51	12	91	13	1	9	145	12.0
Valid responses =	441	36	729	60	11	1	1,209	98.2

Invalid responses include no response or multiple responses.

9A6. Within the last thirty days, how often do you think the typical student at your school used:

Marijuana (pot, weed, hashish, hash oil)? Male Female Unknown Total Freq. Freq. Pct. Freq. Pct. Freq. Pct. Pct. 1 Never used 11 49 7 27 104 50 3 8.6 🗖 1 3 6 2 Have used, but not in last 30 37 8 44 6 9 83 6.9 🗖 27 0 9 15 86 12 31-2 days 64 156 12.9 🗖 43 - 5 days 67 15 110 15 181 15.0 🗖 87 17 56-9 days 20 126 1 221 18.3 🗖 6 10 - 19 days 69 16 174 24 0 0 250 20.7 🗖 7 20 - 29 days 24 5 72 10 2 18 100 8.3 40

· · · · · ·									
Valid responses =	441	36	729	60	11	1	1,209	98.2	
8 Used daily	43	10	68	9	1	9	114	9.4	

American College Health Association 8455 Colesville Road, Suite 740 Silver Spring, MD 20910 (410) 859-1500 www.acha.org

March 1, 2019 FREQUENCY REPORT

Number	of	Surveys	(n)	=	1231	Web	Surveys

9A7. Within the last thirty days, how often do you think the typical student at your school used:

Cocaine (crack, rock, freebase)?

	Male			•	Unknow	n	Total		
	Freq.	Pct.	Freq.	Pct.	Freq.	Pct.	Freq.	Pct.	
1 Never used	209	47	286	39	5	46	512	42.3	
2 Have used, but not in last 30	89	20	149	21	2	18	246	20.3	
3 1 - 2 days	77	17	131	18	1	9	213	17.6	
4 3 - 5 days	38	9	80	11	2	18	122	10.1	
5 6 - 9 days	15	3	50	7	0	0	69	5.7	
6 10 - 19 days	12	3	21	3	0	0	33	2.7	
7 20 - 29 days	3	1	9	1	0	0	12	1.0	D
8 Used daily	0	0	2	0	1	9	3	0.2	1
Valid responses =	443	37	728	60	11	1	1,210	98.3	

Invalid responses include no response or multiple responses.

9A8. Within the last thirty days, how often do you think the typical student at your school used: Methamphetamine (crystal meth, ice, crank)?

methamphetamme (o	ystar meti	i, iee, era						
	Male		Female	•	Unknow	'n	Total	
	Freq.	Pct.	Freq.	Pct.	Freq.	Pct.	Freq.	Pct.
1 Never used	275	62	444	61	7	64	742	61.4
2 Have used, but not in last 30	75	17	128	18	2	18	212	17.5
3 1 - 2 days	58	13	82	11	1	9	144	11.9 🔲
4 3 - 5 days	19	4	34	5	0	0	55	4.5 🗖
5 6 - 9 days	10	2	25	3	0	0	35	2.9
6 10 - 19 days	2	1	6	1	0	0	8	0.7
7 20 - 29 days	3	1	6	1	0	0	9	0.7
8 Used daily	0	0	3	0	1	9	4	0.3
Valid responses =	442	37	728	60	11	1	1,209	98.2
· · · · · · ·								

Invalid responses include no response or multiple responses.

9A9. Within the last thirty days, how often do you think the typical student at your school used:

Other amphetamine (-			-			
	Male		Female		Unknow	Unknown		
	Freq.	Pct.	Freq.	Pct.	Freq.	Pct.	Freq.	Pct.
1 Never used	242	55	368	51	6	55	631	52.2
2 Have used, but not in last 30	83	19	149	20	3	27	239	19.8
3 1 - 2 days	62	14	88	12	1	9	156	12.9 🔲
4 3 - 5 days	27	6	60	8	0	0	90	7.5 🗖
5 6 - 9 days	18	4	37	5	0	0	56	4.6 🗖
6 10 - 19 days	4	1	11	2	0	0	15	1.2 🛛
7 20 - 29 days	4	1	11	2	0	0	15	1.2 🛛
8 Used daily	0	0	5	1	1	9	6	0.5
Valid responses =	440	36	729	60	11	1	1,208	98.1

Invalid responses include no response or multiple responses.

9B1. Within the last thirty days, how often do you think the typical student at your school used:

Sedatives (downers, ludes)? Male Female Unknown Total Pct. Freq. Freq. Freq. Pct. Freq. Pct. Pct. 1 Never used 50 352 48 64 592 218 7 49.1 2 Have used, but not in last 30 82 19 163 22 2 18 249 20.6 72 16 98 14 31-2 days 0 0 175 14.5 43 - 5 days 31 7 51 7 0 0 87 7.2 🗖 20 29 56-9 days 5 4 2 18 52 4.3 🗖 2.6 🗖 6 10 - 19 days 11 3 20 3 0 0 31 1.0 7 20 - 29 days 4 1 8 1 0 0 12

Valid responses =	440	36	707	60	11	1	1,206	98.0
		50	121	60	11	1	1,200	90.0

American College Health Association 8455 Colesville Road, Suite 740 Silver Spring, MD 20910 (410) 859-1500 www.acha.org

March 1, 2019 FREQUENCY REPORT

9-1500	Number of Surveys (n) =	1231	Web	Surveys
a.org				

9B2. Within the last thirty days, how often do you think the typical student at your school used: Hallucinogens (LSD, PCP)?

Hallucinogens (LSD, I	PCP)?								
	Male		Female	•	Unknow	n	Total		
	Freq.	Pct.	Freq.	Pct.	Freq.	Pct.	Freq.	Pct.	
1 Never used	200	46	314	43	6	60	531	44.1	
2 Have used, but not in last 30	96	22	194	27	2	20	300	24.9	
3 1 - 2 days	79	18	118	16	0	0	202	16.8	
4 3 - 5 days	33	8	48	7	1	10	84	7.0	
5 6 - 9 days	12	3	31	4	1	10	46	3.8	
6 10 - 19 days	12	3	12	2	0	0	24	2.0	0
7 20 - 29 days	6	1	7	1	0	0	13	1.1	0
8 Used daily	1	0	2	0	0	0	3	0.2	I
Valid responses =	439	36	726	60	10	1	1,203	97.7	
Involid roopooo inglu	da na raan	onco or m	ultiple reeps	0000					

Invalid responses include no response or multiple responses.

9B3. Within the last thirty days, how often do you think the typical student at your school used: Anabolic steroids (Testosterone)?

		·)·						
	Male		Female	•	Unknow	n	Total	
	Freq.	Pct.	Freq.	Pct.	Freq.	Pct.	Freq.	Pct.
1 Never used	258	59	398	55	8	73	681	56.5
2 Have used, but not in last 30	70	16	140	19	1	9	216	17.9
3 1 - 2 days	61	14	94	13	1	9	159	13.2
4 3 - 5 days	24	6	40	6	0	0	67	5.6
5 6 - 9 days	13	3	34	5	1	9	48	4.0
6 10 - 19 days	9	2	11	2	0	0	20	1.7
7 20 - 29 days	3	1	6	1	0	0	9	0.7
8 Used daily	1	0	4	1	0	0	5	0.4
Valid responses =	439	36	727	60	11	1	1,205	97.9

Invalid responses include no response or multiple responses.

9B4. Within the last thirty days, how often do you think the typical student at your school used:

Opiates	(heroine	, smack)?

• p									
	Male		Female	;	Unknow	n	Total		
	Freq.	Pct.	Freq.	Pct.	Freq.	Pct.	Freq.	Pct.	
1 Never used	281	64	441	61	8	73	748	62.2	
2 Have used, but not in last 30	65	15	141	19	2	18	213	17.7	
3 1 - 2 days	52	12	75	10	0	0	129	10.7 🗖	
4 3 - 5 days	24	6	43	6	0	0	69	5.7 🗖	
5 6 - 9 days	8	2	14	2	1	9	24	2.0	
6 10 - 19 days	4	1	6	1	0	0	10	0.8	
7 20 - 29 days	4	1	3	0	0	0	7	0.6	
8 Used daily	1	0	2	0	0	0	3	0.2 ^I	
Valid responses =	439	36	725	60	11	1	1,203	97.7	
· · · · · · · · · · · · · · · · · · ·			142 1						

Invalid responses include no response or multiple responses.

9B5. Within the last thirty days, how often do you think the typical student at your school used:

Inhalants (glue, solve	nts, gas)?								
	Male		Female	•	Unknow	n	Total		
	Freq.	Pct.	Freq.	Pct.	Freq.	Pct.	Freq.	Pct.	
1 Never used	268	61	427	59	7	64	720	59.9	
2 Have used, but not in last 30	75	17	148	20	3	27	232	19.3	
3 1 - 2 days	59	14	84	12	0	0	145	12.1	
4 3 - 5 days	16	4	40	6	0	0	58	4.8	
5 6 - 9 days	9	2	11	2	0	0	20	1.7	0
6 10 - 19 days	4	1	5	1	1	9	10	0.8	I
7 20 - 29 days	5	1	9	1	0	0	14	1.2	0
8 Used daily	2	1	2	0	0	0	4	0.3	1

8 Used daily	Z		Z	0	0	0	4	0.3
Valid responses =	438	36	726	60	11	1	1,203	97.7

American College Health Association
8455 Colesville Road, Suite 740
Silver Spring, MD 20910
(410) 859-1500
www.acha.org

March 1, 2019 FREQUENCY REPORT

Number of Surveys (n) = 1231 Web Surveys

9B6. Within the last thirty days, how often do you think the typical student at your school used: MDMA (Ecstasy)?

	Male		Female	•	Unknow	n	Total		
	Freq.	Pct.	Freq.	Pct.	Freq.	Pct.	Freq.	Pct.	
1 Never used	213	48	337	46	6	55	572	47.5	
2 Have used, but not in last 30	88	20	181	25	3	27	277	23.0	
3 1 - 2 days	84	19	102	14	0	0	189	15.7	
4 3 - 5 days	27	6	67	9	1	9	98	8.1	
5 6 - 9 days	9	2	19	3	0	0	28	2.3	
6 10 - 19 days	11	3	11	2	1	9	23	1.9	
7 20 - 29 days	6	1	8	1	0	0	14	1.2	0
8 Used daily	2	1	2	0	0	0	4	0.3	1
Valid responses =	440	37	727	60	11	1	1,205	97.9	
· · · · · ·									

Invalid responses include no response or multiple responses.

9B7. Within the last thirty days, how often do you think the typical student at your school used: Other club drugs (GHB, Ketamine, Rohypnol)?

	D, Retainin	ic, itony						
	Male		Female	•	Unknow	n	Total	
	Freq.	Pct.	Freq.	Pct.	Freq.	Pct.	Freq.	Pct.
1 Never used	251	57	398	55	7	64	672	55.9
2 Have used, but not in last 30	73	17	154	21	3	27	236	19.6
3 1 - 2 days	71	16	83	11	0	0	155	12.9
4 3 - 5 days	19	4	58	8	0	0	80	6.7 🗖
5 6 - 9 days	12	3	15	2	0	0	27	2.2
6 10 - 19 days	8	2	6	1	1	9	16	1.3 🛛
7 20 - 29 days	5	1	9	1	0	0	14	1.2
8 Used daily	1	0	2	0	0	0	3	0.2
Valid responses =	440	37	725	60	11	1	1,203	97.7

Invalid responses include no response or multiple responses.

9B8. Within the last thirty days, how often do you think the typical student at your school used: Other illegal drugs?

Other megal drugs?								
	Male		Female)	Unknow	n	Total	
	Freq.	Pct.	Freq.	Pct.	Freq.	Pct.	Freq.	Pct.
1 Never used	240	55	360	50	7	64	624	51.8
2 Have used, but not in last 30	82	19	169	23	2	18	258	21.4
3 1 - 2 days	66	15	96	13	0	0	165	13.7
4 3 - 5 days	23	5	51	7	1	9	77	6.4 🗖
5 6 - 9 days	12	3	26	4	0	0	39	3.2 🗖
6 10 - 19 days	7	2	9	1	1	9	17	1.4 0
7 20 - 29 days	3	1	10	1	0	0	13	1.1
8 Used daily	6	1	5	1	0	0	11	0.9
Valid responses =	439	36	726	60	11	1	1,204	97.8

Invalid responses include no response or multiple responses.

10. The last time you "partied"/socialized, how many alcoholic drinks did you have?

	Male		Female	•	Unknow	n	Total	
Drinks	Freq.	Pct.	Freq.	Pct.	Freq.	Pct.	Freq.	Pct.
0	144	33	186	25	3	33	341	28.1
1-2	79	18	187	26	0	0	275	22.7
3-4	69	16	157	21	3	33	237	19.5
5-6	58	13	107	15	2	22	168	13.8
7-8	39	9	41	6	0	0	81	6.7
9-10	29	7	33	5	1	11	64	5.3 🗖
11-12	10	2	12	2	0	0	23	1.9 🗖
13-14	2	1	1	0	0	0	3	0.2
15-16	6	1	6	1	0	0	12	1.0 🛛
GE 17	7	2	2	0	0	0	9	0.7 🛛
Valid responses=	443	37	732	60	9	1	1,213	98.5
Invalid responses inc	lude no respo	onse or m	ultiple respo	onses.				

	Mean	Median	Std Dev	Min	Max
Male	3.72	2.00	4.37	0	28
Female	3.15	2.00	3.24	0	25
Overall	3.34	2.00	3.7	0	28

American College Health Association-National College Health Assessment (ACHA-NCHA-II)Institutional Data Report- Spring 2019University of Illinois Urbana Champaign

	-				
American College Health Association					
8455 Colesville Road, Suite 740	March 1, 2019				
Silver Spring, MD 20910	FREQUENCY REPORT				
(410) 859-1500	Number of Surveys (n) =	1231	Web	Surveys	
www.acha.org					

11. The last time you "partied"/socialized, how many hours did you drink alcohol?

	Male	Male		•	Unknow	Unknown		
Hours	Freq.	Pct.	Freq.	Pct.	Freq.	Pct.	Freq.	Pct.
0	145	33	187	26	3	33	343	28.5
1-2	81	18	135	19	1	11	223	18.5
3-4	137	31	255	35	5	56	405	33.6
5-6	59	13	122	17	0	0	185	15.4 🗖 🔤
7-8	14	3	18	3	0	0	33	2.7 🗖
9-10	6	1	5	1	0	0	11	0.9 🛛
11-12	0	0	2	0	0	0	2	0.2
13-14	0	0	0	0	0	0	0	0.0
15-16	1	0	0	0	0	0	1	0.1
GE 17	0	0	1	0	0	0	1	0.1
Valid responses =	443	37	725	60	9	1	1,204	97.8

Invalid responses include no response or multiple responses.

	Mean	Median	Std Dev	Min	Max
Male	2.49	2.00	2.36	0	16
Female	2.74	3.00	2.27	0	18
Overall	2.63	3.00	2.3	0	18

12. How many drinks of alcohol do you think the typical student at your school had the last time he/she "partied"/socialized?

		Male		Female	•	Unknow	n	Total	
	Drinks	Freq.	Pct.	Freq.	Pct.	Freq.	Pct.	Freq.	Pct.
	0	30	7	40	5	1	11	73	6.0
	1-2	54	12	54	7	1	11	112	9.2
	3-4	114	26	197	27	1	11	319	26.3
	5-6	142	32	257	35	2	22	409	33.7
	7-8	66	15	91	12	3	33	166	13.7
	9-10	28	6	70	10	0	0	101	8.3 🔲
	11-12	2	1	10	1	0	0	12	1.0 🛛
	13-14	0	0	0	0	0	0	0	0.0
	15-16	4	1	10	1	0	0	14	1.2 🛛
	GE 17	2	1	5	1	1	11	8	0.7 🛛
Valid res	ponses=	442	36	734	60	9	1	1,214	98.6
	Involid reasonase	include no reen		ultiple reeps					

Invalid responses include no response or multiple responses.

	Mean	Median	Std Dev	Min	Мах
Male	4.90	5.00	2.95	0	20
Female	5.35	5.00	3.11	0	24
Overall	5.19	5.00	3.08	0	24

13. Over the last two weeks, how many times have you had five or more drinks of alcohol at a sitting?

							U	
	Male		Female		Unknown		Total	
	Freq.	Pct.	Freq.	Pct.	Freq.	Pct.	Freq.	Pct.
1 N/A, Don't drink	144	32	164	22	4	44	317	26.0
2 None	144	32	334	45	2	22	500	41.0
3 1 time	62	14	99	13	1	11	162	13.3 💻
4 2 times	42	9	55	8	0	0	99	8.1 🗖
5 3 times	25	6	33	5	1	11	60	4.9 🗖
6 4 times	8	2	22	3	0	0	30	2.5 🗖
7 5 times	11	3	14	2	1	11	26	2.1 🗖
8 6 times	4	1	4	1	0	0	8	0.7
9 7 times	2	0	4	1	0	0	6	0.5
10 8 times	2	0	2	0	0	0	4	0.3
11 9 times	0	0	3	0	0	0	3	0.2
12 10 or more times	2	0	2	0	0	0	0	0.5

12 10 or more times	2	0	3	0	0	0	6	0.5
Valid responses=	446	37	737	60	9	1	1,221	99.2

Invalid responses include no response or multiple responses.

14A. Within the last thirty days, did you:			ive after dri	nking any	alcohol at al			
	Male	Female		Unknown		Total		
	Freq.	Pct.	Freq.	Pct.	Freq.	Pct.	Freq.	Pct.
1 Not applicable/Don't drive	127	29	182	25	4	44	323	26.5
2 Not applicable/Don't drink	94	21	109	15	2	22	209	17.1
3 No	177	40	378	51	3	33	571	46.8
4 Yes	48	11	68	9	0	0	118	9.7
Valid responses =	446	37	737	60	9	1	1,221	99.2

American College Health Association				
8455 Colesville Road, Suite 740	March 1, 2019			
Silver Spring, MD 20910	FREQUENCY REPORT			
(410) 859-1500	Number of Surveys (n) =	1231	Web	Surveys
www.acha.org				

14B. Within the last thirty days, did you: Drive after having 5 or more drinks? Female Total Male Unknown Freq. Pct. Pct. Freq. Pct. Freq. Pct. Freq. 1 Not applicable/Don't drive 28 25 126 185 44 324 26.6 🗖 4 2 Not applicable/Don't drink 95 21 110 15 2 22 211 17.3 🗖 33 3 No 219 49 440 60 3 678 55.6 🗖 4 Yes 2 0 0 4 1 0 6 0.5 🛛 60 Valid responses = 444 36 737 9 1 1,219 99.0

Invalid responses include no response or multiple responses.

15A. During the last 12 months, when you "partied"/socialized, how often did you:

	Male		Female		Unknown		Total	
	Freq.	Pct.	Freq.	Pct.	Freq.	Pct.	Freq.	Pct.
1 Not applicable/Don't drink	139	31	155	21	3	33	302	24.8
2 Never	53	12	95	13	2	22	154	12.6
3 Rarely	69	16	111	15	0	0	184	15.1
4 Sometimes	89	20	183	25	3	33	282	23.1
5 Most of the time	59	13	126	17	1	11	191	15.7
6 Always	35	8	67	9	0	0	106	8.7
Valid responses=	444	36	737	60	9	1	1,219	99.0
· · · · · ·								

Invalid responses include no response or multiple responses.

15B. During the last 12 months, when you "partied"/socialized, how often did you:

Avoid drinking game	es?	-			-			
	Male		Female	Female		Unknown		
	Freq.	Pct.	Freq.	Pct.	Freq.	Pct.	Freq.	Pct.
1 Not applicable/Don't drink	137	31	152	21	3	33	296	24.2
2 Never	79	18	111	15	3	33	197	16.1
3 Rarely	68	15	124	17	2	22	200	16.4
4 Sometimes	56	13	130	18	1	11	190	15.6
5 Most of the time	47	11	99	13	0	0	149	12.2
6 Always	58	13	122	17	0	0	189	15.5
Valid responses=	445	36	738	60	9	1	1,221	99.2

Invalid responses include no response or multiple responses.

15C. During the last 12 months, when you "partied"/socialized, how often did you: Choose not to drink alcohol?

	alconor:							
	Male		Female	Female		Unknown		
	Freq.	Pct.	Freq.	Pct.	Freq.	Pct.	Freq.	Pct.
1 Not applicable/Don't drink	126	28	149	20	3	33	282	23.1
2 Never	71	16	85	12	4	44	164	13.4
3 Rarely	92	21	133	18	0	0	231	18.9
4 Sometimes	106	24	249	34	2	22	363	29.7
5 Most of the time	35	8	103	14	0	0	145	11.9
6 Always	15	3	19	3	0	0	36	2.9 🗖
Valid responses=	445	36	738	60	9	1	1,221	99.2
Letter Pathware and a second second			1.1.1					

Invalid responses include no response or multiple responses.

15D. During the last 12 months, when you "partied"/socialized, how often did you: Determine, in advance, not to exceed a set number of drinks?

Dotormino, maavan								
	Male		Female	•	Unknow	Unknown		
	Freq.	Pct.	Freq.	Pct.	Freq.	Pct.	Freq.	Pct.
1 Not applicable/Don't drink	134	30	158	21	3	33	300	24.6
2 Never	88	20	116	16	3	33	213	17.5
3 Rarely	66	15	72	10	0	0	145	11.9
4 Sometimes	57	13	162	22	2	22	224	18.4
5 Most of the time	53	12	124	17	1	11	182	14.9
6 Always	47	11	105	14	0	0	156	12.8
Valid responses=	445	36	737	60	9	1	1,220	99.1
-								

Invalid responses include no response or multiple responses.

15E. During the last 12 months, when you "partied"/socialized, how often did you:

Eat before and/or	during drinking?	
	Male	Female

		iy :						
	Male		Female	1	Unknow	n	Total	
	Freq.	Pct.	Freq.	Pct.	Freq.	Pct.	Freq.	Pct.
1 Not applicable/Don't drink	131	30	151	21	3	33	290	23.8
2 Never	7	2	2	0	0	0	10	0.8 🛛
3 Rarely	10	2	10	1	0	0	22	1.8 🗖
4 Sometimes	46	10	69	9	2	22	119	9.8
5 Most of the time	152	34	258	35	2	22	422	34.6
6 Always	97	22	247	34	2	22	355	29.1
Valid responses=	443	36	737	61	9	1	1,218	98.9

American College Health Association 8455 Colesville Road, Suite 740 Silver Spring, MD 20910 (410) 859-1500 www.acha.org

3 Rarely

6 Always

4 Sometimes

5 Most of the time

Valid responses=

March 1, 2019 FREQUENCY REPORT

THE GOLINO THE OF	••						
Number of Surveys	(n)	=	1231	Web	Surveys		

15F. During the last 12 months, when you "partied"/socialized, how often did you:

Have a friend let you know when you've had enough? Male Female Unknown Total Freq. Pct. Freq. Pct. Freq. Freq. Pct. 1 Not applicable/Don't drink 31 158 22 137 2 Never 98 22 128 17

102

113

100

134

735

13

14

10

11

36

-		-	
3	33	303	24.9
3	33	235	19.3
0	0	167	13.7
1	11	178	14.6
1	11	147	12.1
1	11	186	15.3
9	1	1,216	98.8

Pct.

443 Invalid responses include no response or multiple responses.

57

61

43

47

15G. During the last 12 months, when you "partied"/socialized, how often did you:

Keep track of how many drinks you were having?

		J	· · · · · · · · · · · · · · · · · · ·					
	Male		Female	Female		Unknown		
	Freq.	Pct.	Freq.	Pct.	Freq.	Pct.	Freq.	Pct.
1 Not applicable/Don't drink	134	30	152	21	3	33	294	24.2
2 Never	34	8	34	5	1	11	70	5.8 💻
3 Rarely	31	7	68	9	0	0	101	8.3
4 Sometimes	54	12	99	14	0	0	157	12.9
5 Most of the time	78	18	141	19	3	33	224	18.4
6 Always	112	25	242	33	2	22	371	30.5
Valid responses=	443	36	736	60	9	1	1,217	98.9
·								

14

15

14

18

60

Invalid responses include no response or multiple responses.

15H. During the last 12 months, when you "partied"/socialized, how often did you:

Pace your drinks to 1 or fewer per hour?

	Male		Female	Female		Unknown		
	Freq.	Pct.	Freq.	Pct.	Freq.	Pct.	Freq.	Pct.
1 Not applicable/Don't drink	136	31	155	21	3	33	299	24.5
2 Never	98	22	110	15	5	56	217	17.8
3 Rarely	73	16	121	16	0	0	198	16.3
4 Sometimes	62	14	134	18	0	0	199	16.3
5 Most of the time	40	9	112	15	1	11	159	13.1
6 Always	35	8	105	14	0	0	146	12.0
Valid responses=	444	36	737	61	9	1	1,218	98.9
Involid reasonable incl	luda na raan		ultiple reeps					

Invalid responses include no response or multiple responses.

15I. During the last 12 months, when you "partied"/socialized, how often did you:

Stay with the same group of friends the entire time you were drinking?

,	Male			, ;	Unknow	n	Total	
	Freq.	Pct.	Freq.	Pct.	Freq.	Pct.	Freq.	Pct.
1 Not applicable/Don't drink	133	30	153	21	3	33	294	24.1
2 Never	9	2	3	0	1	11	13	1.1 🛛
3 Rarely	7	2	5	1	0	0	13	1.1 🛛
4 Sometimes	31	7	24	3	0	0	57	4.7 🗖
5 Most of the time	133	30	200	27	2	22	342	28.1
6 Always	131	30	352	48	3	33	500	41.0
Valid responses=	444	36	737	60	9	1	1,219	99.0
Involid rooponoo inol	uda na raan		ultiple reeps					

Invalid responses include no response or multiple responses.

15J. During the last 12 months, when you "partied"/socialized, how often did you: Stick with only one kind of alcohol when drinking?

Pct.
24.4
3.4 🗖
11.2
23.0
27.6
10.4
98.9

Invalid responses include no response or multiple responses.

15K. During the last 12 months, when you "partied"/socialized, how often did you:

Use a designated driver?

_	Male		Female	Female		Unknown		
	Freq.	Pct.	Freq.	Pct.	Freq.	Pct.	Freq.	Pct.
1 Not applicable/Don't drink	151	34	178	24	4	44	338	27.7
2 Never	33	7	31	4	3	33	70	5.7 🗖
3 Rarely	16	4	31	4	0	0	49	4.0 🗖
4 Sometimes	37	8	36	5	0	0	73	6.0 🗖
5 Most of the time	45	10	69	9	1	11	118	9.7 🔲
6 Always	163	37	392	53	1	11	572	46.9
Valid responses=	445	36	737	60	9	1	1,220	99.1

American College Health Association 8455 Colesville Road, Suite 740 Silver Spring, MD 20910 (410) 859-1500 www.acha.org

March 1, 2019 FREQUENCY REPORT Number of Surveys (n) = 1231 Web Surveys

16A. Within the last 12 months, have you experienced any of the following when drinking alcohol:

Did something you later regretted?

	ig jou later region							
	Male		Female)	Unknow	n	Total	
	Freq.	Pct.	Freq.	Pct.	Freq.	Pct.	Freq.	Pct.
1 N/A, Don't drink	135	30	153	21	3	33	296	24.2
2 No	203	46	383	52	4	44	610	50.0
3 Yes	108	24	201	27	2	22	315	25.8
Valid responses =	446	37	737	60	9	1	1,221	99.2

Invalid responses include no response or multiple responses.

16B. Within the last 12 months, have you experienced any of the following when drinking alcohol:

Forgot where you	u were or what	you did?	-		-	•		
	Male	Male		Female		Unknown		
	Freq.	Pct.	Freq.	Pct.	Freq.	Pct.	Freq.	Pct.
1 N/A, Don't drink	135	30	154	21	3	33	297	24.3
2 No	213	48	404	55	4	44	643	52.7
3 Yes	98	22	179	24	2	22	281	23.0
Valid responses =	446	37	737	60	9	1	1,221	99.2
·								

Invalid responses include no response or multiple responses.

16C. Within the last 12 months, have you experienced any of the following when drinking alcohol:

Got in trouble	with the police?	
----------------	------------------	--

	Male		Female		Unknown		Total	
	Freq.	Pct.	Freq.	Pct.	Freq.	Pct.	Freq.	Pct.
1 N/A, Don't drink	135	30	154	21	3	33	297	24.4
2 No	309	69	573	78	6	67	912	74.9
3 Yes	1	0	8	1	0	0	9	0.7
Valid responses =	445	37	735	60	9	1	1,218	98.9
مممعه معاداته بالمالية	in aluala na raan		ultiple reepe					

Invalid responses include no response or multiple responses.

16D. Within the last 12 months, have you experienced any of the following when drinking alcohol:

with me witho	out my co	onsent?					
Male		Female		Unknown		Total	
Freq.	Pct.	Freq.	Pct.	Freq.	Pct.	Freq.	Pct.
136	31	154	21	3	33	298	24.4
309	69	570	77	6	67	909	74.4
1	0	13	2	0	0	14	1.1 🛛
446	37	737	60	9	1	1,221	99.2
	Male Freq. 136 309 1	Male Freq. Pct. 136 31 309 69 1 0	Freq.Pct.Freq.13631154309695701013	MaleFemaleFreq.Pct.Freq.1363115421309695707710132	Male Female Unknown Freq. Pct. Freq. Pct. Freq. 136 31 154 21 3 309 69 570 77 6 1 0 13 2 0	Male Female Unknown Freq. Pct. Freq. Pct. 136 31 154 21 3 33 309 69 570 77 6 67 1 0 13 2 0 0	Male Female Unknown Total Freq. Pct. Freq. Pct. Freq. Pct. Freq. 136 31 154 21 3 33 298 309 69 570 77 6 67 909 1 0 13 2 0 0 14

Invalid responses include no response or multiple responses.

16E. Within the last 12 months, have you experienced any of the following when drinking alcohol:

······································	
Had sex with someone without their consent?	

	Male	Female		Unknown		Total		
	Freq.	Pct.	Freq.	Pct.	Freq.	Pct.	Freq.	Pct.
1 N/A, Don't drink	135	30	154	21	3	33	297	24.4
2 No	310	70	580	79	6	67	920	75.5
3 Yes	0	0	2	0	0	0	2	0.2
Valid responses =	445	37	736	60	9	1	1,219	99.0
·								

Invalid responses include no response or multiple responses.

16F. Within the last 12 months, have you experienced any of the following when drinking alcohol: Had unprotected sex?

	Male		Female		Unknowi	า	Total	
	Freq.	Pct.	Freq.	Pct.	Freq.	Pct.	Freq.	Pct.
1 N/A, Don't drink	135	30	154	21	3	33	297	24.3
2 No	258	58	493	67	4	44	775	63.5
3 Yes	53	12	90	12	2	22	149	12.2
Valid responses =	446	37	737	60	9	1	1,221	99.2

Invalid responses include no response or multiple responses.

16G. Within the last 12 months, have you experienced any of the following when drinking alcohol:

Physically injured yourself?

	Male		Female	•	Unknowi	n	Total	
	Freq.	Pct.	Freq.	Pct.	Freq.	Pct.	Freq.	Pct.
1 N/A, Don't drink	134	30	154	21	3	33	296	24.3
2 No	271	61	495	67	5	56	793	65.0
3 Yes	40	9	88	12	1	11	131	10.7 📩
Valid responses =	445	36	737	60	9	1	1,220	99.1

Invalid responses include no response or multiple responses.

16H. Within the last 12 months, have you experienced any of the following when drinking alcohol:

Physically injured another person?

	Male		Female	•	Unknow	n	Total	
	Freq.	Pct.	Freq.	Pct.	Freq.	Pct.	Freq.	Pct.
1 N/A, Don't drink	135	30	154	21	3	33	297	24.3
2 No	308	69	582	79	6	67	920	75.3
3 Yes	4	1	1	0	0	0	5	0.4
Valid responses =	447	37	737	60	9	1	1,222	99.3

American College Health Association-National College Health Assessment (ACHA-NCHA-II) Institutional Data Report - Spring 2019 University of Illinois Urbana Champaign

American College Health Association				
8455 Colesville Road, Suite 740	March 1, 2019			
Silver Spring, MD 20910	FREQUENCY REPORT			
(410) 859-1500	Number of Surveys (n) =	1231 W	Veb Surveys	3
<u>www.acha.org</u>			-	

16I. Within the last 12 months, have you experienced any of the following when drinking alcohol:

Seriously considered suicide?

-	Male		Female	;	Unknow	n	Total	
	Freq.	Pct.	Freq.	Pct.	Freq.	Pct.	Freq.	Pct.
1 N/A, Don't drink	134	30	153	21	3	33	295	24.1
2 No	297	66	559	76	5	56	884	72.3
3 Yes	16	4	25	3	1	11	43	3.5 🔲
Valid responses =	447	37	737	60	9	1	1,222	99.3

Invalid responses include no response or multiple responses.

17A. Within the last 30 days, what percent of students at your school used cigarettes? State your best estimate.

	-	Male		Female	;	Unknow	n	Total	
	Percent	Freq.	Pct.	Freq.	Pct.	Freq.	Pct.	Freq.	Pct.
	0	9	2	9	1	0	0	18	1.5 🗖
	1-10	171	39	180	25	3	38	361	30.2
	11-20	122	28	194	27	3	38	325	27.2
	21-30	69	16	146	20	1	13	224	18.7
	31-40	30	7	70	10	0	0	104	8.7
	41-50	19	4	69	10	0	0	88	7.4
	51-60	7	2	29	4	0	0	37	3.1 🗖
	61-70	4	1	16	2	0	0	21	1.8 🗖
	71-80	4	1	8	1	0	0	13	1.1 🛛
	81-90	0	0	4	1	1	13	5	0.4
	91-99	0	0	0	0	0	0	0	0.0
Valid r	responses =	435	36	725	61	8	1	1,196	97.2
	Invalid recognos	includo no roch	anco or m	ultiple record	0000				

Invalid responses include no response or multiple responses.

	Mean	Median	Std Dev	Min	Max
Male	19.21	15.00	15.79	0	100
Female	25.79	20.00	17.88	0	90
Overall	23.38	20.00	17.50	0	100

17B. Within the last 30 days, what percent of students at your school used alcohol? State your best estimate.

	Male		Female		Unknow	n	Total	
Percent	Freq.	Pct.	Freq.	Pct.	Freq.	Pct.	Freq.	Pct.
0	8	2	5	1	0	0	13	1.1 🛛
1-10	16	4	11	2	1	14	30	2.5 🗖
11-20	10	2	6	1	0	0	16	1.3 🛛
21-30	20	5	12	2	1	14	34	2.8 🗖
31-40	19	4	23	3	0	0	42	3.5 🗖
41-50	55	13	53	7	1	14	112	9.3
51-60	34	8	51	7	2	29	90	7.5 💻
61-70	74	17	125	17	1	14	205	17.1
71-80	108	25	245	34	0	0	359	29.9
81-90	75	17	144	20	0	0	225	18.8
91-99	20	5	49	7	1	14	73	6.1 🛄
Valid responses =	439	37	724	60	7	1	1,199	97.4
Invalid responses inclu	de no respo	onse or m	ultiple respo	nses.				

	Mean	Median	Std Dev	Min	Мах
Male	64.79	70.00	23.73	0	100
Female	72.54	79.00	18.71	0	100
Overall	69.53	75.00	21.25	0	100

17C. Within the last 30 days, what percent of students at your school used marijuana? State your best estimate.

	Male		Female		Unknown		Total	
	-	-	-	-	-	-	-	-

	Percent	Freq.	Pct.	Freq.	Pct.	Freq.	Pct.	Freq.	Pct.	
	0	11	3	10	1	0	0	22	1.8 🗖	
	1-10	91	21	87	12	2	25	186	15.5	
	11-20	60	14	80	11	1	13	143	11.9	
	21-30	72	16	97	13	2	25	176	14.7	
	31-40	65	15	105	15	1	13	173	14.4	
	41-50	51	12	113	16	0	0	168	14.0	
	51-60	35	8	91	13	1	13	130	10.8	
	61-70	28	6	57	8	1	13	88	7.3	
	71-80	19	4	62	9	0	0	82	6.8	
	81-90	6	1	17	2	0	0	24	2.0 🗖	
	91-99	0	0	7	1	0	0	8	0.7 🛛	
Valid r	esponses =	438	37	726	61	8	1	1,200	97.5	

	Mean	Median	Std Dev	Min	Max
Male	33.27	30.00	22.82	0	90
Female	42.33	40.00	23.41	0	100
Overall	38.86	40.00	23.67	0	100

American College Health Association-National Col	Ilege Health Assessment (ACHA-NCHA-II)
Institutional Data Report - Spring 2019	University of Illinois Urbana Champaign

American College Health Association
8455 Colesville Road, Suite 740
Silver Spring, MD 20910
(410) 859-1500
www.acha.org

March 1, 2019 FREQUENCY REPORT Number of Surveys (n) = 1231 Web Surveys

18A. Within the last 12 months, have you taken any of the following prescription drugs that were not prescribed to you: Antidepressants (e.g., Celexa, Lexapro, Prozac, Wellbutrin, Zoloft)?

Antidepressants	(e.g., Celexa, L	ехарго, г	rozac, wei	ibutiin, 20	ion) r			
	Male		Female		Unknown		Total	
	Freq.	Pct.	Freq.	Pct.	Freq.	Pct.	Freq.	Pct.
1 No	438	98	714	97	8	100	1,188	97.5
2 Yes	7	2	22	3	0	0	30	2.5
Valid responses =	445	37	736	60	8	1	1,218	98.9

Invalid responses include no response or multiple responses.

18B. Within the last 12 months, have you taken any of the following prescription drugs that were not prescribed to you:

Erectile dysf	unction drugs (e.g.	, Viagra,	Cialis, Levit	ra)?				
	Male	Male		Female		Unknown		
	Freq.	Pct.	Freq.	Pct.	Freq.	Pct.	Freq.	Pct.
1 No	442	99	731	99	8	100	1,210	99.3
2 Yes	4	1	5	1	0	0	9	0.7
Valid responses =	446	37	736	60	8	1	1,219	99.0
·								

Invalid responses include no response or multiple responses.

18C. Within the last 12 months, have you taken any of the following prescription drugs that were not prescribed to you:

Pain killers (e.g., OxyContin, Vicodin, Codeine)?

	Male		Female		Unknown		Total	
	Freq.	Pct.	Freq.	Pct.	Freq.	Pct.	Freq.	Pct.
1 No	423	95	702	95	8	100	1,161	95.3
2 Yes	21	5	35	5	0	0	57	4.7
Valid responses =	444	36	737	61	8	1	1,218	98.9

Invalid responses include no response or multiple responses.

18D. Within the last 12 months, have you taken any of the following prescription drugs that were not prescribed to you: Sedatives (e.g., Xanax, Valium)?

	Male		Female		Unknown		Total	
	Freq.	Pct.	Freq.	Pct.	Freq.	Pct.	Freq.	Pct.
1 No	430	96	713	97	7	88	1,179	96.6 💻
2 Yes	16	4	24	3	1	13	41	3.4 🛯
Valid responses =	446	37	737	60	8	1	1,220	99.1
Involid roomanaa inal								

Invalid responses include no response or multiple responses.

18E. Within the last 12 months, have you taken any of the following prescription drugs that were not prescribed to you: Stimulants (e.g., Ritalin, Adderall)?

	Male		Female		Unknown		Total	
	Freq.	Pct.	Freq.	Pct.	Freq.	Pct.	Freq.	Pct.
1 No	421	95	696	95	7	88	1,152	94.7
2 Yes	23	5	40	5	1	13	65	5.3 🗖
Valid responses =	444	36	736	60	8	1	1,217	98.9

Invalid responses include no response or multiple responses.

Page 24 of 60

American College Health Association-National College Health Assessment (ACHA-NCHA-II) Institutional Data Report - Spring 2019 University of Illinois Urbana Champaign

American College Health Association				
8455 Colesville Road, Suite 740	March 1, 2019			
Silver Spring, MD 20910	FREQUENCY REPORT			
(410) 859-1500	Number of Surveys (n) =	1231	Web	Surveys
www.acha.org				

19. Within the last 12 months, with how many partners have you had oral sex, vaginal intercourse or anal intercourse?

	Male	Male		Female		Unknown			
Partners	Freq.	Pct.	Freq.	Pct.	Freq.	Pct.	Freq.	Pct.	
0	188	43	229	31	1	14	427	35.7	
1	155	36	345	47	3	43	514	42.9	
2	35	8	63	9	2	29	104	8.7	
3	20	5	33	5	1	14	54	4.5 🗖	
4	11	3	14	2	0	0	25	2.1 🗖	
5	9	2	14	2	0	0	23	1.9 🗖	
6	5	1	7	1	0	0	13	1.1 🛛	
7	2	1	5	1	0	0	7	0.6	
8	3	1	8	1	0	0	11	0.9 🛛	
GE 9	8	2	11	2	0	0	19	1.6 🛛	
Valid responses =	436	36	729	61	7	1	1,197	97.2	

Invalid responses include no response or multiple responses.

	Mean	Median	Std Dev	Min	Max
Male	1.25	1.00	2.18	0	20
Female	1.32	1.00	1.92	0	15
Overall	1.29	1.00	2.00	0	20

20A. Within the last 12 months, did you have sexual partner(s) who were: Women?

	Male		Female		Unknown		Total	
	Freq.	Pct.	Freq.	Pct.	Freq.	Pct.	Freq.	Pct.
1 No	209	48	693	95	5	63	929	77.0
2 Yes	230	52	38	5	3	38	277	23.0
Valid responses =	439	36	731	61	8	1	1,206	98.0
	in aluala na naan		مممم مامالا					

Invalid responses include no response or multiple responses.

20B. Within the last 12 months, did you have sexual partner(s) who were: Men?

	Male		Female		Unknown		Total	
	Freq.	Pct.	Freq.	Pct.	Freq.	Pct.	Freq.	Pct.
1 No	405	93	244	33	3	38	672	55.8
2 Yes	30	7	489	67	5	63	532	44.2
Valid responses =	435	36	733	61	8	1	1,204	97.8
la valid room on ooo	to alcorda una manan		ultiple weeks					

Invalid responses include no response or multiple responses.

20C. Within the last 12 months, did you have sexual partner(s) who were: Trans women?

	Male		Female		Unknown		Total	
	Freq.	Pct.	Freq.	Pct.	Freq.	Pct.	Freq.	Pct.
1 No	433	99	721	100	8	100	1,188	99.3
2 Yes	3	1	2	0	0	0	8	0.7
Valid responses =	436	36	723	60	8	1	1,196	97.2

Invalid responses include no response or multiple responses.

20D. Within the last 12 months, did you have sexual partner(s) who were: Trans men?

	Male	•	Female		Unknown		Total	
	Freq	. Pct.	Freq.	Pct.	Freq.	Pct.	Freq.	Pct.
1 No	43	3 100	724	100	8	100	1,191	99.5
2 Yes		0	3	0	0	0	6	0.5
Valid responses =	434	4 36	727	61	8	1	1,197	97.2

Invalid responses include no response or multiple responses.

20E. Within the last 12 months, did you have sexual partner(s) who were: Genderqueer? Male Female Unknown

	Male		Female	•	Unknow	n	Total	
	Freq.	Pct.	Freq.	Pct.	Freq.	Pct.	Freq.	Pct.
1 No	433	99	722	99	8	100	1,186	98.8
2 Yes	4	1	4	1	0	0	14	1.2
Valid responses =	437	36	726	61	8	1	1,200	97.5
Inviolid responses	a include no reen		ultiple reepe					

American College Health Association		
8455 Colesville Road, Suite 740	March 1, 2019	
Silver Spring, MD 20910	FREQUENCY REPORT	
(410) 859-1500	Number of Surveys (n) =	1231
www.acha.org		

20F. Within the last 12 months, did you have sexual partner(s) who were: Person(s) with another identity?

	Male		Female		Unknown		Total	
	Freq.	Pct.	Freq.	Pct.	Freq.	Pct.	Freq.	Pct.
1 No	433	100	723	99	8	100	1,192	99.4
2 Yes	2	1	4	1	0	0	7	0.6
Valid responses =	435	36	727	61	8	1	1,199	97.4
Invalid responses in	oludo no roch	onco or m	ultiple record	0000				

Web

Surveys

Invalid responses include no response or multiple responses.

21A. Within the last 30 days, did	C	Dral sex?						
	Male		Female		Unknown		Total	
	Freq.	Pct.	Freq.	Pct.	Freq.	Pct.	Freq.	Pct.
1 No, Never done this sexual act	179	41	221	30	3	38	411	34.2
2 No, Have, but not last 30 days	107	25	169	23	2	25	286	23.8
3 Yes	150	34	341	47	3	38	506	42.1
Valid responses =	436	36	731	61	8	1	1,203	97.7

Invalid responses include no response or multiple responses.

21B. Within the last 30 days, did	: \	/aginal Interc	ourse?					
	Male		Female		Unknow	n Tota		
	Freq.	Pct.	Freq.	Pct.	Freq.	Pct.	Freq.	Pct.
1 No, Never done this sexual act	210	48	247	34	2	25	474	39.3
2 No, Have, but not last 30 days	80	18	112	15	1	13	199	16.5
3 Yes	147	34	373	51	5	63	532	44.1
Valid responses =	437	36	732	61	8	1	1,205	97.9
اميرا ممجمع معجم المالي المراجع المراجع			ممرمم مامنانات					

Invalid responses include no response or multiple responses.

21C. Within the last 30 days, did you have:			nal Intercou	rse?				
	Male		Female			Unknown		
	Freq.	Pct.	Freq.	Pct.	Freq.	Pct.	Freq.	Pct.
1 No, Never done this sexual act	339	78	562	77	6	75	929	77.3
2 No, Have, but not last 30 days	68	16	131	18	1	13	203	16.9 🔲
3 Yes	30	7	35	5	1	13	70	5.8 🗖
Valid responses =	437	36	728	61	8	1	1,202	97.6

Invalid responses include no response or multiple responses.

22A. Within the last 30 days, how often did you or your partner(s) use a condom or other protective barrier

	Male		Female	•	Unknown		Total	
	Freq.	Pct.	Freq.	Pct.	Freq.	Pct.	Freq.	Pct.
N/A, Never did this sexual activ	176	40	218	30	2	29	404	33.5 🗖
Have not during last 30 days	86	20	131	18	3	43	226	18.8 💻
Never	154	35	343	47	1	14	510	42.3 💻
Rarely	12	3	10	1	0	0	22	1.8 🗖
Sometimes	1	0	8	1	0	0	10	0.8
Most of the time	2	1	5	1	0	0	7	0.6 🛛
Always	6	1	18	3	1	14	26	2.2 🗖
alid responses =	437	36	733	61	7	1	1,205	97.9

Invalid responses include no response or multiple responses.

22B. Within the last 30 days, how often did you or your partner(s) use a condom or other protective barrier

(e.g., male condom, female condo	om, dam,	glove) di	uring: V	aginal Inte	rcourse?	-		
	Male		Female		Unknown		Total	
	Freq.	Pct.	Freq.	Pct.	Freq.	Pct.	Freq.	Pct.
1 N/A, Never did this sexual activ	204	47	242	33	2	29	462	38.4
2 Have not during last 30 days	70	16	100	14	1	14	175	14.5
3 Never	37	9	114	16	1	14	155	12.9
4 Rarely	12	3	32	4	0	0	46	3.8 🗖
5 Sometimes	16	4	44	6	1	14	63	5.2
6 Most of the time	31	7	63	9	0	0	94	7.8
7 Always	67	15	137	19	2	29	209	17.4
Valid responses =	437	36	732	61	7	1	1,204	97.8

Invalid responses include no response or multiple responses.

22C. Within the last 30 days, how often did you or your partner(s) use a condom or other protective barrier (e.g., male condom, female condom, dam, glove) during: Anal Intercourse?

	Male Female Unknown		Total					
	Freq.	Pct.	Freq.	Pct.	Freq.	Pct.	Freq.	Pct.
1 N/A, Never did this sexual activ	330	75	551	75	5	71	906	75.2
2 Have not during last 30 days	61	14	104	14	1	14	168	13.9
3 Never	17	4	57	8	1	14	76	6.3 🗖
4 Rarely	5	1	2	0	0	0	8	0.7
5 Sometimes	3	1	3	0	0	0	7	0.6
6 Most of the time	8	2	2	0	0	0	11	0.9
7 Always	15	3	13	2	0	0	29	2.4
Valid responses =	444	37	732	61	7	1	1,205	97.9

American College H Institutional Data Re American College Healt	eport - S	Spring 20		-	Health Asses niversity of II	•		-	
8455 Colesville Road, S				Ма	rch 1, 2019				
Silver Spring, MD 2091	0			FR	EQUENCY RE	PORT			
(410) 859-1500 <u>www.acha.org</u>				Nu	mber of Surve	eys (n)	=	1231 W	/eb Surveys
23A. Did you or your partner(s) u		nod to pre			-	-		e?	
	Male	Det	Female		Unknown		Total	Det	
1 1/00	Freq.	Pct.	Freq.	Pct.	Freq.	Pct.	Freq.	Pct.	
1 Yes	207	47	426	58	4	57	646	53.5	
2 Not had vaginal intercourse	176	40	225	31	0	0	413	34.2	
3 No intercourse resulting pregna	23	5	27	4	1	14	56	4.6	1
4 Not want to prevent pregnancy	2	1	10	1	0	0	12	1.0	_
5 Not use any birth control	16	4	37	5	2	29	57	4.7 🗖	1
6 Don't know	14	3	10	1	0	0	24	2.0 🛛	
Valid responses=	438	36	735	61	7	1	1,208	98.1	
23B1. What method of birth cont	rol did yo	u or your	partner use	e to preve	nt pregnancy	the last tir	me you had ^y	vaginal inte	ercourse:
Birth control pills (mo	nthly or e	xtended o	ycle)?	-			-	-	
• •	Male		Female		Unknown		Total		
	Freq.	Pct.	Freq.	Pct.	Freq.	Pct.	Freq.	Pct.	
1 No	113	55	220	52	1	25	338	52.6	
2 Yes	92	45	204	48	3	75	304	47.4	
Valid responses=	205	32	424	66	4	1	642	52.2	
23B2. What method of birth cont Birth control shots?	rol did yo	u or your	partner use	e to preve		the last tir	me you had '	vaginal inte	ercourse:
	rol did yo Male	u or your	partner use Female				me you had [•] Total	vaginal inte	ercourse:
	-	u or your Pct.			nt pregnancy		-	vaginal inte Pct.	ercourse:
Birth control shots?	Male	-	Female		nt pregnancy t Unknown		Total	-	ercourse:
	Male Freq.	Pct.	Female Freq.	Pct.	nt pregnancy f Unknown Freq.	Pct.	Total Freq.	Pct.	ercourse:

23B3. What method of birth control did you or your partner use to prevent pregnancy the last time you had vaginal intercourse: Birth control implants?

	Male		Female		Unknown		Total	
	Freq.	Pct.	Freq.	Pct.	Freq.	Pct.	Freq.	Pct.
1 No	192	95	399	95	4	100	603	94.7
2 Yes	10	5	23	6	0	0	34	5.3
Valid responses=	202	32	422	66	4	1	637	51.7

23B4. What method of birth control did you or your partner use to prevent pregnancy the last time you had vaginal intercourse: Birth control patch?

	Male		Female		Unknown		Total	
	Freq.	Pct.	Freq.	Pct.	Freq.	Pct.	Freq.	Pct.
1 No	198	99	416	99	4	100	627	99.2
2 Yes	2	1	3	1	0	0	5	0.8
Valid responses=	200	32	419	66	4	1	632	51.3

23B5. What method of birth control did you or your partner use to prevent pregnancy the last time you had vaginal intercourse:

Cervical ring?								
	Male		Female)	Unknow	n	Total	
	Freq.	Pct.	Freq.	Pct.	Freq.	Pct.	Freq.	Pct.
1 No	196	98	410	98	4	100	619	97.8
2 Yes	4	2	10	2	0	0	14	2.2
Valid responses=	200	32	420	66	4	1	633	51.4 ^{II}

23B6. What method of birth control did you or your partner use to prevent pregnancy the last time you had vaginal intercourse: Intrauterine device (IUD)?

	Male		Female		Unknown		Total	
	Freq.	Pct.	Freq.	Pct.	Freq.	Pct.	Freq.	Pct.
1 No	170	85	344	82	4	100	525	82.9
2 Yes	30	15	76	18	0	0	108	17.1
Valid responses=	200	32	420	66	4	1	633	51.4

	American College Institutional Data				University of Illinois Urbana Champaign							
	American College He	-			_							
	8455 Colesville Road				Ma	rch 1, 2019						
	Silver Spring, MD 209	910			FR	EQUENCY RE	EPORT					
	(410) 859-1500				Nu	mber of Surv	eys (n)	=	1231	Web	Survey	
	www.acha.org											
23B7. Wha	at method of birth co	ontrol did yo	u or your	partner use	e to prevei	nt pregnancy	the last tin	ne you had	vaginal ir	ntercour	se:	
	Male condom?	Male		Female		Unknown		Total				
		Freq.	Pct.	Freq.	Pct.	Freq.	Pct.	Freq.	Pct.			
1 No		58	28	169	40	2	50	233	36.3			
2 Yes		148	20 72	254	40 60	2	50 50	233 409	63.7			
Z Tes Valid respo	00000-	206	32	423	66	4	1	409 642	52.2			
valiu respu	011363-	200	52	423	00	4	1	042	52.2			
23B8. Wha	at method of birth co	ontrol did yo	u <mark>or your</mark>	partner use	to preve	nt pregnancy	the last tin	ne you had	vaginal ir	ntercour	se:	
	Female condom?	Male		Female		Unknown		Total				
		Freq.	Pct.	Freq.	Pct.	Freq.	Pct.	Freq.	Pct.			
1 No		201	100	420	100	4	100	634	99.5			
2 Yes		201	100	420	100	4	0	634 3	99.5 0.5			
Z Tes Valid respo		202	32	422	66	4	1	637	51.7	1		
valiu respu	011363-	202	52	422	00	4	I	037	51.7			
23B9. Wha	at method of birth co	ontrol did yo	u or your	partner use	e to prever	nt pregnancy	the last tin	ne you had	vaginal ir	ntercour	se:	
	Diaphragm or cervic	-		•	•			•	•			
		Male		Female		Unknown	1	Total				
		Freq.	Pct.	Freq.	Pct.	Freq.	Pct.	Freq.	Pct.			
1 No		200	100	422	100	4	100	635	99.8			
2 Yes		1	1	0	0	0	0	1	0.2			
Valid respo	onses=	201	32	422	66	4	1	636	51.7	I		
	hat method of birth c	ontrol did y	ou or you	r partner us	se to preve	ent pregnancy	/ the last t	ime you had	d vaginal	intercou	irse:	
23B10. Wł												
23B10. WI	Contraceptive spon	•		Fomalo		Unknown		Total				
23B10. WI		Male	Pot	Female		Unknown		Total Frog	Pot			
		Male Freq.	Pct.	Freq.	Pct.	Freq.	Pct.	Freq.	Pct.			
1 No		Male Freq. 199	99	Freq. 421	Pct. 100	Freq. 4	Pct. 100	Freq. 633	99.7			
1 No 2 Yes	Contraceptive spon	Male Freq. 199 2	99 1	Freq. 421 0	Pct. 100 0	Freq. 4 0	Pct. 100 0	Freq. 633 2	99.7 0.3			
1 No 2 Yes	Contraceptive spon	Male Freq. 199	99	Freq. 421	Pct. 100	Freq. 4	Pct. 100	Freq. 633	99.7	[]		
1 No 2 Yes Valid respo	Contraceptive spon	Male Freq. 199 2 201	99 1 32	Freq. 421 0 421	Pct. 100 0 66	Freq. 4 0 4	Pct. 100 0 1	Freq. 633 2 635	99.7 0.3 51.6	l intercoi		
1 No 2 Yes Valid respo	Contraceptive spons	Male Freq. 199 2 201 control did y	99 1 32 5u or yo u	Freq. 421 0 421	Pct. 100 0 66	Freq. 4 0 4	Pct. 100 0 1	Freq. 633 2 635	99.7 0.3 51.6	l intercou	Irse:	
1 No 2 Yes Valid respo	Contraceptive spon	Male Freq. 199 2 201 control did ye am, jelly, cre	99 1 32 5u or yo u	Freq. 421 0 421 r partner us	Pct. 100 0 66 se to preve	Freq. 4 0 4 ent pregnancy	Pct. 100 0 1 y the last ti	Freq. 633 2 635 ime you had	99.7 0.3 51.6	I	Irse:	
1 No 2 Yes Valid respo	Contraceptive spons	Male Freq. 199 2 201 control did ye am, jelly, cre Male	99 1 32 ou or you eam)?	Freq. 421 0 421 r partner us Female	Pct. 100 0 66 se to preve	Freq. 4 0 4 ent pregnancy Unknown	Pct. 100 0 1 y the last t	Freq. 633 2 635 ime you had Total	99.7 0.3 51.6 d vaginal	l intercou	ırse:	
1 No 2 Yes Valid respo 23B11. Wi	Contraceptive spons	Male Freq. 199 2 201 control did yo am, jelly, cre Male Freq.	99 1 32 Du or you eam)? Pct.	Freq. 421 0 421 r partner us Female Freq.	Pct. 100 66 se to preve Pct.	Freq. 4 0 4 ent pregnancy Unknown Freq.	Pct. 100 0 1 y the last t	Freq. 633 2 635 ime you had Total Freq.	99.7 0.3 51.6 d vaginal Pct.		ırse:	
1 No 2 Yes Valid respo 23B11. Wi 1 No	Contraceptive spons	Male Freq. 199 2 201 control did ya am, jelly, cre Male Freq. 192	99 1 32 ou or you eam)? Pct. 96	Freq. 421 0 421 r partner us Female Freq. 405	Pct. 100 66 se to preve Pct. 96	Freq. 4 0 4 ent pregnancy Unknown Freq. 4	Pct. 100 1 y the last ti Pct. 100	Freq. 633 2 635 ime you had Total Freq. 609	99.7 0.3 51.6 d vaginal Pct. 95.8		ırse:	
1 No 2 Yes Valid respo 23B11. Wi 1 No 2 Yes	Contraceptive spon onses= hat method of birth c Spermicide (e.g., foa	Male Freq. 199 2 201 control did ye am, jelly, creation Male Freq. 192 9	99 1 32 Du or you eam)? Pct. 96 5	Freq. 421 0 421 r partner us Female Freq. 405 17	Pct. 100 66 se to preve Pct. 96 4	Freq. 4 0 4 ent pregnancy Unknown Freq. 4 0	Pct. 100 1 y the last ti Pct. 100 0	Freq. 633 2 635 ime you had Total Freq. 609 27	99.7 0.3 51.6 d vaginal Pct. 95.8 4.2		Irse:	
1 No 2 Yes Valid respo 23B11. Wi 1 No 2 Yes	Contraceptive spon onses= hat method of birth c Spermicide (e.g., foa	Male Freq. 199 2 201 control did ya am, jelly, cre Male Freq. 192	99 1 32 ou or you eam)? Pct. 96	Freq. 421 0 421 r partner us Female Freq. 405	Pct. 100 66 se to preve Pct. 96	Freq. 4 0 4 ent pregnancy Unknown Freq. 4	Pct. 100 1 y the last ti Pct. 100	Freq. 633 2 635 ime you had Total Freq. 609	99.7 0.3 51.6 d vaginal Pct. 95.8		ırse:	
1 No 2 Yes Valid respo 23B11. Wi 1 No 2 Yes Valid respo	Contraceptive spon onses= hat method of birth c Spermicide (e.g., foa	Male Freq. 199 2 201 control did yo am, jelly, cre Male Freq. 192 9 201	99 1 32 Du or you Pam)? Pct. 96 5 32	Freq. 421 0 421 r partner us Female Freq. 405 17 422	Pct. 100 66 se to preve Pct. 96 4 66	Freq. 4 0 4 ent pregnancy Unknown Freq. 4 0 4	Pct. 100 0 1 y the last ti Pct. 100 0 1	Freq. 633 2 635 ime you had Total Freq. 609 27 636	99.7 0.3 51.6 d vaginal Pct. 95.8 4.2 51.7			
1 No 2 Yes Valid respo 23B11. Wi 1 No 2 Yes Valid respo	Contraceptive spons onses= hat method of birth c Spermicide (e.g., for	Male Freq. 199 2 201 control did ye am, jelly, cre Male Freq. 192 9 201 control did ye	99 1 32 ou or you eam)? Pct. 96 5 32 ou or you	Freq. 421 0 421 r partner us Female Freq. 405 17 422 r partner us	Pct. 100 0 66 56 to preve Pct. 96 4 66 56 to preve	Freq. 4 0 4 ent pregnancy Unknown Freq. 4 0 4 ent pregnancy	Pct. 100 0 1 y the last ti Pct. 100 0 1	Freq. 633 2 635 ime you had Total Freq. 609 27 636	99.7 0.3 51.6 d vaginal Pct. 95.8 4.2 51.7			
1 No 2 Yes Valid respo 23B11. Wi 1 No 2 Yes Valid respo	Contraceptive sponses= hat method of birth c Spermicide (e.g., for onses= hat method of birth c	Male Freq. 199 2 201 control did ye am, jelly, cre Male Freq. 192 9 201 control did ye	99 1 32 ou or you eam)? Pct. 96 5 32 ou or you	Freq. 421 0 421 r partner us Female Freq. 405 17 422 r partner us	Pct. 100 0 66 56 to preve 96 4 66 56 to preve ody tempe	Freq. 4 0 4 ent pregnancy Unknown Freq. 4 0 4 ent pregnancy	Pct. 100 0 1 y the last ti Pct. 100 0 1 y the last ti	Freq. 633 2 635 ime you had Total Freq. 609 27 636	99.7 0.3 51.6 d vaginal Pct. 95.8 4.2 51.7			
1 No 2 Yes Valid respo 23B11. Wi 1 No 2 Yes Valid respo	Contraceptive sponses= hat method of birth c Spermicide (e.g., for onses= hat method of birth c	Male Freq. 199 2 201 control did yo am, jelly, cre Male Freq. 192 9 201 control did yo (e.g., calend Male	99 1 32 ou or you eam)? Pct. 96 5 32 ou or you	Freq. 421 0 421 r partner us Female Freq. 405 17 422 r partner us us, basal bo Female	Pct. 100 0 66 56 to preve 96 4 66 56 to preve ody tempe	Freq. 4 0 4 ent pregnancy Unknown Freq. 4 0 4 ent pregnancy rature)? Unknown	Pct. 100 0 1 y the last ti Pct. 100 0 1 y the last ti	Freq. 633 2 635 ime you had Total Freq. 609 27 636 ime you had Total	99.7 0.3 51.6 d vaginal Pct. 95.8 4.2 51.7			
1 No 2 Yes Valid respo 23B11. Wi 1 No 2 Yes Valid respo 23B12. Wi	Contraceptive sponses= hat method of birth c Spermicide (e.g., for onses= hat method of birth c	Male Freq. 199 2 201 control did ye am, jelly, cre Male Freq. 192 9 201 control did ye (e.g., calend Male Freq.	99 1 32 ou or you eam)? Pct. 96 5 32 ou or you ar, muco Pct.	Freq. 421 0 421 r partner us Female Freq. 405 17 422 r partner us us, basal bo Female Freq.	Pct. 100 0 66 se to preve Pct. 96 4 66 se to preve ody tempe Pct.	Freq. 4 0 4 ent pregnancy Unknown Freq. 4 0 4 ent pregnancy rature)? Unknown Freq.	Pct. 100 0 1 y the last ti Pct. 100 0 1 y the last ti Pct.	Freq. 633 2 635 ime you had Total Freq. 609 27 636 ime you had	99.7 0.3 51.6 d vaginal Pct. 95.8 4.2 51.7 d vaginal Pct.	I intercou		
1 No 2 Yes Valid respo 23B11. Wi 1 No 2 Yes Valid respo	Contraceptive sponses= hat method of birth c Spermicide (e.g., for onses= hat method of birth c	Male Freq. 199 2 201 control did yo am, jelly, cre Male Freq. 192 9 201 control did yo (e.g., calend Male	99 1 32 Du or you am)? Pct. 96 5 32 32 Du or you ar, muco	Freq. 421 0 421 r partner us Female Freq. 405 17 422 r partner us us, basal bo Female	Pct. 100 66 se to preve Pct. 96 4 66 se to preve	Freq. 4 0 4 ent pregnancy Unknown Freq. 4 0 4 ent pregnancy rature)? Unknown	Pct. 100 0 1 y the last ti Pct. 100 0 1 y the last ti	Freq. 633 2 635 ime you had Total Freq. 609 27 636 ime you had Total Freq.	99.7 0.3 51.6 d vaginal Pct. 95.8 4.2 51.7 d vaginal	n intercou		

23B13. What method of birth control did you or your partner use to prevent pregnancy the last time you had vaginal intercourse: Withdrawal?

	Male	Male		Female		Unknown		
	Freq.	Pct.	Freq.	Pct.	Freq.	Pct.	Freq.	Pct.
1 No	147	72	300	71	3	75	458	71.7
2 Yes	56	28	123	29	1	25	181	28.3
Valid responses=	203	32	423	66	4	1	639	51.9

23B14. What method of birth control did you or your partner use to prevent pregnancy the last time you had vaginal intercourse: Sterilization (e.g., hysterectomy, tubes tied, or vasectomy)?

	Male		Female		Unknown		Total	
	Freq.	Pct.	Freq.	Pct.	Freq.	Pct.	Freq.	Pct.
1 No	193	97	416	99	4	100	622	98.0
2 Yes	7	4	6	1	0	0	13	2.0 0
Valid responses=	200	31	422	66	4	1	635	51.6

American College Health Association-National College Health Assessment (ACHA-NCHA-II) Institutional Data Report - Spring 2019 University of Illinois Urbana Champaign

American College Health Association 8455 Colesville Road, Suite 740 Silver Spring, MD 20910 (410) 859-1500 www.acha.org

March 1, 2019 FREQUENCY REPORT

Number of Surveys (n) =	1231	Web	Surveys
-------------------------	------	-----	---------

23B15. What method of birth control did you or your partner use to prevent pregnancy the last time you had vaginal intercourse:

Other	method?
-------	---------

	Male		Female	•	Unknow	า	Total	
	Freq.	Pct.	Freq.	Pct.	Freq.	Pct.	Freq.	Pct.
1 No	195	97	413	99	4	100	620	98.4
2 Yes	6	3	3	1	0	0	10	1.6
Valid responses=	201	32	416	66	4	1	630	51.2

24. Within the last 12 months, have you or your partner(s) used emergency contraception ("morning after pill")?

	Male		Female	•	Unknow	n	Total	
	Freq.	Pct.	Freq.	Pct.	Freq.	Pct.	Freq.	Pct.
1 N/A N vaginal intercourse 12 m	208	47	254	35	2	25	477	39.4 🗖
2 No	200	45	418	57	4	50	633	52.2
3 Yes	25	6	62	8	2	25	93	7.7 📩
4 Don't know	8	2	1	0	0	0	9	0.7
Valid responses =	441	36	735	61	8	1	1,212	98.5

Invalid responses include no response or multiple responses.

25. Within the last 12 months, have you or your partner become pregnant?

	Male		Female		Unknow	n	Total	
	Freq.	Pct.	Freq.	Pct.	Freq.	Pct.	Freq.	Pct.
1 N/A, No vaginal intercourse 12	206	47	256	35	2	25	478	39.3 🗖
2 No	223	50	471	64	6	75	713	58.7 🗖
3 Yes, unintentionally	4	1	4	1	0	0	9	0.7
4 Yes, intentionally	4	1	3	0	0	0	7	0.6
5 Don't know	6	1	2	0	0	0	8	0.7
Valid responses =	443	36	736	61	8	1	1,215	98.7

Invalid responses include no response or multiple responses.

26. How would you describe your weight?

-	Male		Female	;	Unknow	n	Total	
	Freq.	Pct.	Freq.	Pct.	Freq.	Pct.	Freq.	Pct.
1 Very underweight	8	2	2	0	0	0	10	0.8 🛛
2 Slightly underweight	64	14	66	9	0	0	133	10.9
3 About the right weight	213	48	436	59	3	38	663	54.3
4 Slightly overweight	137	31	195	26	4	50	348	28.5
5 Very overweight	25	6	39	5	1	13	68	5.6 🗖
Valid responses =	447	37	738	60	8	1	1,222	99.3
·								

Invalid responses include no response or multiple responses.

27. Are you trying to do any of the following about your weight?

	Male		Female	•	Unknow	n	Total	
	Freq.	Pct.	Freq.	Pct.	Freq.	Pct.	Freq.	Pct.
1 I am not trying to do anything	91	20	100	14	1	13	196	16.1
2 Stay the same weight	95	21	174	24	0	0	275	22.5
3 Lose weight	181	41	429	58	7	88	633	51.9
4 Gain weight	79	18	34	5	0	0	116	9.5
Valid responses =	446	37	737	60	8	1	1,220	99.1
· · · · · · · · · · · · · · · · · · ·								

Invalid responses include no response or multiple responses.

28. How many servings of fruits and vegetables do you usually have per day?

	Male		Female	•	Unknow	n	Total	
	Freq.	Pct.	Freq.	Pct.	Freq.	Pct.	Freq.	Pct.
1 0 servings per day	49	11	37	5	0	0	88	7.2 🗔
2 1-2 servings per day	295	66	478	65	7	88	798	65.5
3 3-4 servings per day	89	20	184	25	0	0	279	22.9
4 5 or more servings per day	13	3	37	5	1	13	54	4.4 🗖
Valid responses =	446	37	736	60	8	1	1,219	99.0

American College Health Association-National College Health Assessment (ACHA-NCHA-II)Institutional Data Report- Spring 2019University of Illinois Urbana Champaign

American College Health Association 8455 Colesville Road, Suite 740 Silver Spring, MD 20910 (410) 859-1500 www.acha.org

March 1, 2019 FREQUENCY REPORT

Number of Surveys (n) = 1231 Web Surveys

29A. On how many of the past 7 days did you:

Do moderate intensity cardio or aerobic exercise for at least 30 minutes?

	Male		Female	•	Unknow	n	Total	
	Freq.	Pct.	Freq.	Pct.	Freq.	Pct.	Freq.	Pct.
1 0 days	132	30	174	24	2	25	316	26.0
2 1 day	43	10	106	14	1	13	154	12.7
3 2 days	79	18	129	18	2	25	216	17.7
4 3 days	52	12	110	15	1	13	168	13.8
5 4 days	43	10	72	10	0	0	118	9.7
6 5 days	50	11	63	9	0	0	113	9.3
7 6 days	18	4	38	5	1	13	60	4.9
8 7 days	29	7	42	6	1	13	72	5.9
Valid responses =	446	37	734	60	8	1	1,217	98.9

Invalid responses include no response or multiple responses.

29B. On how many of the past 7 days did you:

Do vigorous intensity cardio or aerobic exercise for at least 20 minutes?

	Male		Female)	Unknow	n	Total	
	Freq.	Pct.	Freq.	Pct.	Freq.	Pct.	Freq.	Pct.
1 0 days	201	46	345	47	3	38	564	46.5
2 1 day	68	15	107	15	1	13	178	14.7
3 2 days	62	14	98	13	1	13	163	13.4
4 3 days	48	11	73	10	1	13	126	10.4 📃
5 4 days	27	6	49	7	1	13	79	6.5 💻
5 days	20	5	32	4	1	13	55	4.5 💻
7 6 days	11	3	19	3	0	0	31	2.6 🗖
8 7 days	5	1	11	2	0	0	17	1.4 🗖
/alid responses =	442	36	734	61	8	1	1,213	98.5

Invalid responses include no response or multiple responses.

29C. On how many of the past 7 days did you:

200. On now many of the	sast r aays ala j	ou.						
Do 8-10 strength	n training exercia	ses for 8-	12 repetitio	ons each?				
	Male		Female)	Unknow	n	Total	
	Freq.	Pct.	Freq.	Pct.	Freq.	Pct.	Freq.	Pct.
1 0 days	219	49	417	57	4	50	653	53.7
2 1 day	43	10	82	11	0	0	129	10.6 🗖 🔤
3 2 days	44	10	81	11	3	38	130	10.7 🗖 🔤
4 3 days	55	12	70	10	0	0	127	10.4 🛄
5 4 days	35	8	36	5	1	13	76	6.3 🗖
6 5 days	26	6	24	3	0	0	52	4.3 🗖
7 6 days	15	3	16	2	0	0	31	2.5 🗖
8 7 days	8	2	8	1	0	0	18	1.5 🗖
Valid responses =	445	37	734	60	8	1	1,216	98.8

Invalid responses include no response or multiple responses.

30A. Have you ever felt things were hopeless?

	Male		Female)	Unknow	n	Total	
	Freq.	Pct.	Freq.	Pct.	Freq.	Pct.	Freq.	Pct.
1 Never	163	37	173	24	0	0	338	27.8 💻
2 Not in last 12 months	82	18	120	16	2	33	208	17.1 🗖
3 In the last 2 weeks	81	18	161	22	2	33	254	20.9
4 In the last 30 days	34	8	86	12	0	0	123	10.1 🗖
5 In the last 12 months	86	19	197	27	2	33	295	24.2
Valid responses =	446	37	737	61	6	0	1,218	98.9
Invalid responses in	clude no resp	onse or m	ultiple respo	onses.				

Page 30 of 60

American College Health Association	-			
8455 Colesville Road, Suite 740	March 1, 2019			
Silver Spring, MD 20910	FREQUENCY REPORT			
(410) 859-1500	Number of Surveys (n) =	1231	Web	Surveys
www.acha.org			_	-

30B. Have you ever felt overwhelmed by all you had to do?

	Male		Female		Unknow	n	Total	
	Freq.	Pct.	Freq.	Pct.	Freq.	Pct.	Freq.	Pct.
1 Never	73	16	40	5	1	17	116	9.5
2 Not in last 12 months	34	8	31	4	0	0	66	5.4 🔲
3 In the last 2 weeks	164	37	375	51	3	50	560	46.0
4 In the last 30 days	65	15	107	15	0	0	177	14.5
5 In the last 12 months	109	25	185	25	2	33	299	24.5
Valid responses =	445	37	738	61	6	0	1,218	98.9

Invalid responses include no response or multiple responses.

30C. Have you ever felt exhausted (not from physical activity)?

	Male		Female	•	Unknow	n	Total	
	Freq.	Pct.	Freq.	Pct.	Freq.	Pct.	Freq.	Pct.
1 Never	81	18	47	6	1	17	131	10.8
2 Not in last 12 months	31	7	40	5	0	0	72	5.9 —
3 In the last 2 weeks	172	39	380	52	2	33	571	47.0
4 In the last 30 days	58	13	116	16	1	17	180	14.8
5 In the last 12 months	101	23	154	21	2	33	261	21.5
Valid responses =	443	36	737	61	6	0	1,215	98.7

Invalid responses include no response or multiple responses.

30D. Have you ever felt very lonely?

	Male		Female	;	Unknow	n	Total	
	Freq.	Pct.	Freq.	Pct.	Freq.	Pct.	Freq.	Pct.
1 Never	105	24	101	14	0	0	209	17.2
2 Not in last 12 months	70	16	119	16	0	0	192	15.8
3 In the last 2 weeks	117	26	223	30	1	17	356	29.3
4 In the last 30 days	55	12	114	16	0	0	171	14.1
5 In the last 12 months	98	22	177	24	5	83	286	23.6
Valid responses =	445	37	734	60	6	0	1,214	98.6
·								

Invalid responses include no response or multiple responses.


30E. Have you ever felt very sad?

	Male		Female)	Unknow	n	Total	
	Freq.	Pct.	Freq.	Pct.	Freq.	Pct.	Freq.	Pct.
1 Never	96	22	86	12	0	0	183	15.1
2 Not in last 12 months	61	14	95	13	0	0	158	13.0
3 In the last 2 weeks	110	25	239	33	3	50	369	30.4
4 In the last 30 days	46	10	112	15	0	0	161	13.3
5 In the last 12 months	132	30	202	28	3	50	343	28.3
Valid responses =	445	37	734	60	6	0	1,214	98.6
Incrediate a second and a second second			. Ithe second					

Invalid responses include no response or multiple responses.

30F. Have you ever felt so depressed that it was difficult to function?

	Ma	le	Fema	le	Unknow	n	
	Free	q. Pct.	Freq.	Pct.	Freq.	Pct.	
1 Never	20	07 46	243	33	1	17	
2 Not in last 12 months	7	′ 5 17	142	19	1	17	
3 In the last 2 weeks	5	57 13	124	17	1	17	
4 In the last 30 days	2	26 6	66	9	2	33	
5 In the last 12 months	8	81 18	157	21	1	17	
Valid responses =	44	6 37	732	60	6	0	



Invalid responses include no response or multiple responses.

Page 31 of 60

American College Health Association				
8455 Colesville Road, Suite 740	March 1, 2019			
Silver Spring, MD 20910	FREQUENCY REPORT			
(410) 859-1500	Number of Surveys (n) =	1231	Web	Surveys
www.acha.org				

30G. Have you ever felt overwhelming anxiety?

	Male		Female	ļ	Unknowi	n	Total	
	Freq.	Pct.	Freq.	Pct.	Freq.	Pct.	Freq.	Pct.
1 Never	154	35	143	20	1	17	300	24.7
2 Not in last 12 months	58	13	81	11	0	0	143	11.8
3 In the last 2 weeks	82	18	233	32	3	50	327	26.9
4 In the last 30 days	36	8	88	12	0	0	131	10.8
5 In the last 12 months	116	26	189	26	2	33	314	25.8
Valid responses =	446	37	734	60	6	0	1,215	98.7

Invalid responses include no response or multiple responses.

30H. Have you ever felt overwhelming anger?

	Male		Female	•	Unknow	n	Total	
	Freq.	Pct.	Freq.	Pct.	Freq.	Pct.	Freq.	Pct.
1 Never	189	42	266	36	2	33	463	38.1
2 Not in last 12 months	93	21	164	22	0	0	271	22.3
3 In the last 2 weeks	46	10	86	12	1	17	137	11.3
4 In the last 30 days	26	6	52	7	0	0	79	6.5
5 In the last 12 months	92	21	165	23	3	50	264	21.7
Valid responses =	446	37	733	60	6	0	1,214	98.6

Invalid responses include no response or multiple responses.

30I. Have you ever intentionally cut, burned, bruised, or otherwise injured yourself?

-	Male		Female	•	Unknow	n	Total	
	Freq.	Pct.	Freq.	Pct.	Freq.	Pct.	Freq.	Pct.
1 Never	384	86	544	74	6	100	948	77.9
2 Not in last 12 months	38	9	118	16	0	0	163	13.4 💻
3 In the last 2 weeks	3	1	14	2	0	0	18	1.5 🛛
4 In the last 30 days	1	0	11	2	0	0	14	1.2 🛛
5 In the last 12 months	20	5	49	7	0	0	74	6.1 🗖
Valid responses =	446	37	736	60	6	0	1,217	98.9
· · · · ·								

Invalid responses include no response or multiple responses.

30J. Have you ever seriously considered suicide?

	Male		Female	•	Unknow	n	Total	
	Freq.	Pct.	Freq.	Pct.	Freq.	Pct.	Freq.	Pct.
1 Never	339	76	502	68	5	100	857	70.5
2 Not in last 12 months	53	12	125	17	0	0	190	15.6 💶 🔤
3 In the last 2 weeks	11	3	17	2	0	0	29	2.4 🗖
4 In the last 30 days	9	2	16	2	0	0	27	2.2 🗖
5 In the last 12 months	34	8	76	10	0	0	113	9.3 💻
Valid responses =	446	37	736	61	5	0	1,216	98.8

Invalid responses include no response or multiple responses.

30K. Have you ever attempted suicide?

	Male		Female	1	Unknowi	า	Total	
	Freq.	Pct.	Freq.	Pct.	Freq.	Pct.	Freq.	Pct.
1 Never	409	92	638	87	6	100	1071	88.4
2 Not in last 12 months	30	7	78	11	0	0	118	9.7 📩
3 In the last 2 weeks	0	0	2	0	0	0	2	0.2
4 In the last 30 days	0	0	1	0	0	0	1	0.1
5 In the last 12 months	5	1	13	2	0	0	19	1.6 🛛
Valid responses =	444	37	732	60	6	0	1,211	98.4

Invalid responses include no response or multiple responses.

Page 32 of 60

American College Health Association-National College Health Assessment (ACHA-NCHA-II) Institutional Data Report - Spring 2019 University of Illinois Urbana Champaign

American College Health Association 8455 Colesville Road, Suite 740 Silver Spring, MD 20910 (410) 859-1500 www.acha.org

March 1, 2019 FREQUENCY REPORT

Number of Surveys (n) = 1231 Web Surveys

31A1. Within the last 12 months, have you been diagnosed or treated by a professional for any of the following:

	Male		Female		Unknown		Total	
	Freq.	Pct.	Freq.	Pct.	Freq.	Pct.	Freq.	Pct.
1 No	442	100	727	99	6	100	1202	99.2 💻
2 Yes, diagnosed not treated	1	0	5	1	0	0	6	0.5
3 Yes, treated with medication	0	0	0	0	0	0	0	0.0
4 Yes, treated with psychotherap	0	0	3	0	0	0	3	0.2
5 Yes, treated meds + psychothe	0	0	0	0	0	0	1	0.1 I
6 Yes, other treatment	0	0	0	0	0	0	0	0.0
Valid responses =	443	37	735	61	6	0	1,212	98.5

Invalid responses include no response or multiple responses.

31A2. Within the last 12 months, have you been diagnosed or treated by a professional for any of the following: Anxiety?

Anxiety .								
	Male		Female		Unknown		Total	
	Freq.	Pct.	Freq.	Pct.	Freq.	Pct.	Freq.	Pct.
1 No	392	88	558	76	3	50	972	80.1
2 Yes, diagnosed not treated	17	4	29	4	1	17	48	4.0 🗖
3 Yes, treated with medication	8	2	61	8	1	17	70	5.8 🗖
4 Yes, treated with psychotherap	10	2	38	5	0	0	50	4.1 🗖
5 Yes, treated meds + psychothe	17	4	47	6	0	0	71	5.8 🗖
6 Yes, other treatment	0	0	2	0	1	17	3	0.2
Valid responses =	444	37	735	61	6	0	1,214	98.6

Invalid responses include no response or multiple responses.

31A3. Within the last 12 months, have you been diagnosed or treated by a professional for any of the following: Attention Deficit and Hyperactivity Disorder (ADHD)?

Altention Dencit and h	yperactiv	ity Dison		1					
	Male		Female		Unknown		Total		
	Freq.	Pct.	Freq.	Pct.	Freq.	Pct.	Freq.	Pct.	
1 No	434	98	708	96	5	83	1,170	96.1	
2 Yes, diagnosed not treated	3	1	4	1	0	0	7	0.6	
3 Yes, treated with medication	5	1	18	2	1	17	26	2.1 🛯	
4 Yes, treated with psychotherap	1	0	2	0	0	0	4	0.3	
5 Yes, treated meds + psychothe	2	0	6	1	0	0	11	0.9	
6 Yes, other treatment	0	0	0	0	0	0	0	0.0	
Valid responses =	445	37	738	61	6	0	1,218	98.9	
las calial na ana ana in als c			معمعهم الملالين						

Invalid responses include no response or multiple responses.

31A4. Within the last 12 months, have you been diagnosed or treated by a professional for any of the following: Bipolar Disorder?

	Male		Female		Unknown		Total		
	Freq.	Pct.	Freq.	Pct.	Freq.	Pct.	Freq.	Pct.	
1 No	438	98	723	98	6	100	1,195	98.2	
2 Yes, diagnosed not treated	4	1	2	0	0	0	6	0.5	
3 Yes, treated with medication	0	0	5	1	0	0	5	0.4 I	
4 Yes, treated with psychotherap	2	0	1	0	0	0	3	0.2	
5 Yes, treated meds + psychothe	1	0	6	1	0	0	8	0.7	
6 Yes, other treatment	0	0	0	0	0	0	0	0.0	
Valid responses =	445	37	737	61	6	0	1,217	98.9	
The set of the second s			142 . 1						

Invalid responses include no response or multiple responses.

Page 33 of 60

American College Health Association-National College Health Assessment (ACHA-NCHA-II) Institutional Data Report - Spring 2019 University of Illinois Urbana Champaign

American College Health Association 8455 Colesville Road, Suite 740 Silver Spring, MD 20910 (410) 859-1500 www.acha.org

March 1, 2019 FREQUENCY REPORT Number of Surveys (n) = Surveys 1231 Web

31A5. Within the last 12 months, have you been diagnosed or treated by a professional for any of the following:

Bulimia?

	Male		Female		Unknown		Total			
	Freq.	Pct.	Freq.	Pct.	Freq.	Pct.	Freq.	Pct.		
1 No	440	99	728	99	6	100	1,202	98.8 🗖		
2 Yes, diagnosed not treated	2	1	4	1	0	0	6	0.5 I		
3 Yes, treated with medication	0	0	3	0	0	0	3	0.2		
4 Yes, treated with psychotherap	1	0	0	0	0	0	1	0.1		
5 Yes, treated meds + psychothe	0	0	1	0	0	0	2	0.2		
6 Yes, other treatment	1	0	1	0	0	0	2	0.2		
Valid responses =	444	37	737	61	6	0	1,216	98.8		

Invalid responses include no response or multiple responses.

31A6. Within the last 12 months, have you been diagnosed or treated by a professional for any of the following: Depression?

Depression									
	Male		Female		Unknown		Total		
	Freq.	Pct.	Freq.	Pct.	Freq.	Pct.	Freq.	Pct.	
1 No	397	90	593	81	4	67	1,014	83.6	
2 Yes, diagnosed not treated	12	3	22	3	1	17	36	3.0 🗖	
3 Yes, treated with medication	7	2	50	7	1	17	58	4.8 🗖	
4 Yes, treated with psychotherap	11	3	26	4	0	0	37	3.1 🗖	
5 Yes, treated meds + psychothe	14	3	43	6	0	0	64	5.3 🗖	
6 Yes, other treatment	2	1	2	0	0	0	4	0.3	
Valid responses =	443	37	736	61	6	0	1,213	98.5	

Invalid responses include no response or multiple responses.

31A7. Within the last 12 months, have you been diagnosed or treated by a professional for any of the following: Insomnia?

	Male		Female		Unknown		Total		
	Freq.	Pct.	Freq.	Pct.	Freq.	Pct.	Freq.	Pct.	
1 No	428	96	698	95	5	83	1,157	95.1 🗖	
2 Yes, diagnosed not treated	5	1	8	1	0	0	14	1.2 🛚	
3 Yes, treated with medication	9	2	17	2	1	17	28	2.3 🛽	
4 Yes, treated with psychotherap	0	0	5	1	0	0	5	0.4	
5 Yes, treated meds + psychothe	0	0	9	1	0	0	10	0.8	
6 Yes, other treatment	2	1	0	0	0	0	2	0.2	
Valid responses =	444	37	737	61	6	0	1,216	98.8	
			1						

Invalid responses include no response or multiple responses.

31A8. Within the last 12 months, have you been diagnosed or treated by a professional for any of the following: Other sleep disorder?

-	Male		Female		Unknown		Total	
	Freq.	Pct.	Freq.	Pct.	Freq.	Pct.	Freq.	Pct.
1 No	432	98	714	97	5	83	1,178	97.3 🗖
2 Yes, diagnosed not treated	4	1	9	1	1	17	15	1.2 🛛
3 Yes, treated with medication	3	1	6	1	0	0	9	0.7
4 Yes, treated with psychotherap	0	0	0	0	0	0	0	0.0
5 Yes, treated meds + psychothe	0	0	3	0	0	0	4	0.3
6 Yes, other treatment	4	1	1	0	0	0	5	0.4
Valid responses =	443	37	733	61	6	0	1,211	98.4
P. L			142 . 1					

Invalid responses include no response or multiple responses.

Page 34 of 60

American College Health Association-National College Health Assessment (ACHA-NCHA-II) Institutional Data Report - Spring 2019 University of Illinois Urbana Champaign

American College Health Association 8455 Colesville Road, Suite 740 Silver Spring, MD 20910 (410) 859-1500 www.acha.org

March 1, 2019 FREQUENCY REPORT

Number of Surveys (n) =	1231 Web	Surveys
-------------------------	----------	---------

31B1. Within the last 12 months, have you been diagnosed or treated by a professional for any of the following:

Obsessive Compulsive Disorder (OCD)?

	Male		Female	;	Unknow	n	Total	
	Freq.	Pct.	Freq.	Pct.	Freq.	Pct.	Freq.	Pct.
1 No	437	98	710	96	5	83	1,179	96.8 🗖
2 Yes, diagnosed not treated	2	0	7	1	0	0	9	0.7
3 Yes, treated with medication	1	0	10	1	1	17	12	1.0
4 Yes, treated with psychotherap	1	0	3	0	0	0	6	0.5
5 Yes, treated meds + psychothe	4	1	7	1	0	0	11	0.9
6 Yes, other treatment	0	0	1	0	0	0	1	0.1
Valid responses =	445	37	738	61	6	0	1,218	98.9

Invalid responses include no response or multiple responses.

31B2. Within the last 12 months, have you been diagnosed or treated by a professional for any of the following: Panic Attacks?

I dillo Attuons :								
	Male		Female	•	Unknow	n	Total	
	Freq.	Pct.	Freq.	Pct.	Freq.	Pct.	Freq.	Pct.
1 No	416	94	645	88	4	67	1,089	89.7
2 Yes, diagnosed not treated	7	2	18	2	1	17	27	2.2 🛯
3 Yes, treated with medication	8	2	27	4	1	17	36	3.0 🗖
4 Yes, treated with psychotherap	2	1	21	3	0	0	26	2.1 🛛
5 Yes, treated meds + psychothe	10	2	22	3	0	0	33	2.7 🗖
6 Yes, other treatment	1	0	2	0	0	0	3	0.2
Valid responses =	444	37	735	61	6	0	1,214	98.6
· · · · · · · · · · · · · · · · · · ·								

Invalid responses include no response or multiple responses.

31B3. Within the last 12 months, have you been diagnosed or treated by a professional for any of the following: Phobia?

	Male		Female	•	Unknow	n	Total	
	Freq.	Pct.	Freq.	Pct.	Freq.	Pct.	Freq.	Pct.
1 No	438	99	720	99	6	100	1,189	98.8 🗖
2 Yes, diagnosed not treated	2	1	3	0	0	0	6	0.5
3 Yes, treated with medication	1	0	0	0	0	0	1	0.1
4 Yes, treated with psychotherap	0	0	4	1	0	0	6	0.5
5 Yes, treated meds + psychothe	0	0	2	0	0	0	2	0.2
6 Yes, other treatment	0	0	0	0	0	0	0	0.0
Valid responses =	441	37	729	61	6	0	1,204	97.8
			It'm I a					

Invalid responses include no response or multiple responses.

31B4. Within the last 12 months, have you been diagnosed or treated by a professional for any of the following: Schizophrenia?

ochizophienia:									
	Male		Female	•	Unknow	n	Total		
	Freq.	Pct.	Freq.	Pct.	Freq.	Pct.	Freq.	Pct.	
1 No	439	100	731	100	6	100	1,204	99.6	
2 Yes, diagnosed not treated	1	0	2	0	0	0	3	0.2	
3 Yes, treated with medication	1	0	0	0	0	0	1	0.1 I	
4 Yes, treated with psychotherap	0	0	0	0	0	0	1	0.1 I	
5 Yes, treated meds + psychothe	0	0	0	0	0	0	0	0.0	
6 Yes, other treatment	0	0	0	0	0	0	0	0.0	
Valid responses =	441	36	733	61	6	0	1,209	98.2	
P. L			1.1 1						

Invalid responses include no response or multiple responses.

Page 35 of 60

American College Health Association 8455 Colesville Road, Suite 740 Silver Spring, MD 20910 (410) 859-1500 www.acha.org

March 1, 2019 FREQUENCY REPORT

Number of Surveys	(n)	=	1231	Web	Surveys

31B5. Within the last 12 months, have you been diagnosed or treated by a professional for any of the following:

Substance abuse or addiction (alcohol or other drugs)?

	Male		Female	•	Unknow	n	Total	
	Freq.	Pct.	Freq.	Pct.	Freq.	Pct.	Freq.	Pct.
1 No	439	99	729	99	5	83	1,199	98.6
2 Yes, diagnosed not treated	3	1	7	1	1	17	11	0.9
3 Yes, treated with medication	0	0	0	0	0	0	0	0.0
4 Yes, treated with psychotherap	2	0	1	0	0	0	5	0.4
5 Yes, treated meds + psychothe	1	0	0	0	0	0	1	0.1
6 Yes, other treatment	0	0	0	0	0	0	0	0.0
Valid responses =	445	37	737	61	6	0	1,216	98.8

Invalid responses include no response or multiple responses.

31B6. Within the last 12 months, have you been diagnosed or treated by a professional for any of the following:

Other addiction (e.g., g	jambling,	internet,	sexual)?	-	-	-		-	
	Male		Female	•	Unknow	า	Total		
	Freq.	Pct.	Freq.	Pct.	Freq.	Pct.	Freq.	Pct.	
1 No	442	99	731	100	6	100	1,206	99.3	
2 Yes, diagnosed not treated	2	0	3	0	0	0	5	0.4	
3 Yes, treated with medication	0	0	0	0	0	0	0	0.0	
4 Yes, treated with psychotherap	1	0	1	0	0	0	3	0.2	
5 Yes, treated meds + psychothe	0	0	0	0	0	0	0	0.0	
6 Yes, other treatment	0	0	0	0	0	0	0	0.0	
Valid responses =	445	37	735	61	6	0	1,214	98.6	

Invalid responses include no response or multiple responses.

31B7. Within the last 12 months, have you been diagnosed or treated by a professional for any of the following:

				-
Other	mental	health	cond	dition?

	Male		Female	•	Unknow	n	Total	
	Freq.	Pct.	Freq.	Pct.	Freq.	Pct.	Freq.	Pct.
1 No	431	97	716	97	6	100	1,177	96.7 💻
2 Yes, diagnosed not treated	9	2	4	1	0	0	14	1.2 🛛
3 Yes, treated with medication	0	0	3	0	0	0	3	0.2
4 Yes, treated with psychotherap	3	1	9	1	0	0	15	1.2
5 Yes, treated meds + psychothe	1	0	6	1	0	0	8	0.7
6 Yes, other treatment	0	0	0	0	0	0	0	0.0
Valid responses =	444	36	738	61	6	0	1,217	98.9
Invalid responses includ	le no resp	onse or m	ultiple respo	nses				

Invalid responses include no response or multiple responses.

32. Have you ever been diagnosed with depression?

	Male		Female	•	Unknow	n	Total	
	Freq.	Pct.	Freq.	Pct.	Freq.	Pct.	Freq.	Pct.
1 No	385	87	544	74	3	60	953	78.6
2 Yes	59	13	191	26	2	40	260	21.4
Valid responses =	444	37	735	61	5	0	1,213	98.5
lassa Kalua ang ang ang kalu			. It'm In an am					

Invalid responses include no response or multiple responses.

33A. Within the last 12 months, has any of the following been traumatic or very difficult for you to handle: -

Academics?								
	Male		Female	•	Unknow	n	Total	
	Freq.	Pct.	Freq.	Pct.	Freq.	Pct.	Freq.	Pct.
1 No	253	57	348	47	1	20	610	50.3
2 Yes	192	43	386	53	4	80	603	49.7
Valid responses =	445	37	734	61	5	0	1,213	98.5
Invalid responses ir	nclude no resp	onse or m	ultiple respo	onses.				

Page 36 of 60

	Data Report - S				•					
•	e Health Associat	ion								
8455 Colesville F					rch 1, 2019					
Silver Spring, MI	D 20910			FREQUENCY REPORT						
(410) 859-1500				Nu	mber of Surve	eys (n)	=	1231	Web	Survey
<u>www.acha.org</u>										
3B. Within the last 12 mo	· •	the follo	wing been t	raumatic c	or very difficul	t for you	to handle:			
Career related i			Famala				Tatal			
	Male	-	Female		Unknown	D (Total	-		
	Freq.	Pct.	Freq.	Pct.	Freq.	Pct.	Freq.	Pct.		
No	297	67	462	63	3	60	779	64.1		
Yes	148	33	275	37	2	40	437	35.9		
alid responses =	445	37	737	61	5	0	1,216	98.8		
Invalid response	s include no respo	onse or m	ultiple respo	nses.						
3C. Within the last 12 mo			wing been t	raumatic c	or very difficul	t for you	to handle:			
Death of a famil	ly member or frie	end?	Famala		Unknown		Total			
	Male	-	Female		Unknown	D (Total	-		
	Freq.	Pct.	Freq.	Pct.	Freq.	Pct.	Freq.	Pct.		
No	398	89	640	87	3	60	1,067	87.7		
Yes	48	11	96	13	2	40	149	12.3		
alid responses =	446	37	736	61	5	0	1,216	98.8		
Involid response	s include no record									
3D. Within the last 12 mo	onths, has any of		ultiple respo wing been t		or very difficul	t for you	to handle:			
	onths, has any of is?		wing been t	raumatic c	-	t for you				
3D. Within the last 12 mo	onths, has any of ns? Male	the follo	wing been t Female	raumatic c	Unknown	-	Total	Pot		
3D. Within the last 12 mo Family problem	onths, has any of ns? Male Freq.	the follo ^r Pct.	wing been t Female Freq.	raumatic c Pct.	Unknown Freq.	Pct.	Total Freq.	Pct.		
3D. Within the last 12 mo Family problem No	onths, has any of ns? Male Freq. 365	the follo Pct. 82	wing been t Female Freq. 520	raumatic c Pct. 71	Unknown Freq. 2	Pct. 40	Total Freq. 905	74.5		
3D. Within the last 12 mo Family problem No Yes	onths, has any of is? Male Freq. 365 81	the follo Pct. 82 18	wing been t Female Freq. 520 215	raumatic c Pct. 71 29	Unknown Freq. 2 3	Pct. 40 60	Total Freq. 905 310	74.5 25.5		
BD. Within the last 12 mo Family problem No Yes	onths, has any of ns? Male Freq. 365	the follo Pct. 82	wing been t Female Freq. 520	raumatic c Pct. 71	Unknown Freq. 2	Pct. 40	Total Freq. 905	74.5		
3D. Within the last 12 mo Family problem No Yes alid responses =	onths, has any of is? Male Freq. 365 81	the follo Pct. 82 18 37	wing been t Female Freq. 520 215 735	raumatic c Pct. 71 29 60	Unknown Freq. 2 3	Pct. 40 60	Total Freq. 905 310	74.5 25.5		
3D. Within the last 12 mo Family problem No Yes alid responses = Invalid response	onths, has any of hs? Male Freq. 365 81 446 s include no respon	the follo Pct. 82 18 37 onse or m	wing been t Female Freq. 520 215 735 ultiple respo	Pct. 71 29 60 onses.	Unknown Freq. 2 3 5	Pct. 40 60 0	Total Freq. 905 310 1,215	74.5 25.5		
3D. Within the last 12 mo Family problem No Yes alid responses = Invalid response 3E. Within the last 12 mo	onths, has any of hs? Male Freq. 365 81 446 es include no respo onths, has any of	the follo Pct. 82 18 37 onse or m	wing been t Female Freq. 520 215 735 ultiple respo	Pct. 71 29 60 onses.	Unknown Freq. 2 3 5	Pct. 40 60 0	Total Freq. 905 310 1,215	74.5 25.5		
BD. Within the last 12 mo Family problem No Yes alid responses = Invalid response	onths, has any of hs? Male Freq. 365 81 446 es include no respo onths, has any of	the follo Pct. 82 18 37 onse or m	wing been t Female Freq. 520 215 735 ultiple respo	raumatic o Pct. 71 29 60 onses. raumatic o	Unknown Freq. 2 3 5	Pct. 40 60 0	Total Freq. 905 310 1,215	74.5 25.5		
3D. Within the last 12 mo Family problem No Yes alid responses = Invalid response 3E. Within the last 12 mo	onths, has any of hs? Male Freq. 365 81 446 es include no responenths, has any of nships?	the follo Pct. 82 18 37 onse or m	wing been t Female Freq. 520 215 735 ultiple respo wing been t	raumatic o Pct. 71 29 60 onses. raumatic o	Unknown Freq. 2 3 5 or very difficult	Pct. 40 60 0	Total Freq. 905 310 1,215 to handle:	74.5 25.5		
3D. Within the last 12 mo Family problem No Yes alid responses = Invalid response 3E. Within the last 12 mo Intimate relatior	onths, has any of ns? Male Freq. 365 81 446 on include no respondent on ths, has any of nships? Male Freq.	the follow Pct. 82 18 37 onse or m the follow Pct.	wing been t Female Freq. 520 215 735 ultiple respo wing been t Female Freq.	raumatic o Pct. 71 29 60 onses. raumatic o	Unknown Freq. 2 3 5 or very difficult Unknown Freq.	Pct. 40 60 0 t for you	Total Freq. 905 310 1,215 to handle: Total Freq.	74.5 25.5 98.7 Pct.		
3D. Within the last 12 mo Family problem No Yes alid responses = Invalid response BE. Within the last 12 mo Intimate relation	onths, has any of hs? Male Freq. 365 81 446 es include no respondent onths, has any of nships? Male Freq. 329	the follor Pct. 82 18 37 onse or m the follor Pct. 74	wing been t Female Freq. 520 215 735 ultiple responent wing been to Female Freq. 497	raumatic o Pct. 71 29 60 onses. raumatic o Pct. 67	Unknown Freq. 2 3 5 or very difficult Unknown Freq. 2	Pct. 40 60 0 t for you Pct. 50	Total Freq. 905 310 1,215 to handle: Total Freq. 847	74.5 25.5 98.7 Pct. 69.7		
3D. Within the last 12 mo Family problem No Yes alid responses = Invalid response 3E. Within the last 12 mo Intimate relation	onths, has any of hs? Male Freq. 365 81 446 es include no respondent onths, has any of nships? Male Freq. 329 116	the follow Pct. 82 18 37 onse or m the follow Pct. 74 26	wing been t Female Freq. 520 215 735 ultiple responent wing been the Female Freq. 497 241	raumatic o Pct. 71 29 60 onses. raumatic o Pct. 67 33	Unknown Freq. 2 3 5 or very difficult Unknown Freq. 2 2	Pct. 40 60 0 t for you Pct. 50 50	Total Freq. 905 310 1,215 to handle: Total Freq. 847 369	74.5 25.5 98.7 Pct. 69.7 30.3		
3D. Within the last 12 mo Family problem No Yes alid responses = Invalid response 3E. Within the last 12 mo Intimate relation	onths, has any of Male Freq. 365 81 446 as include no respondent onths, has any of nships? Male Freq. 329 116 445	the follow Pct. 82 18 37 onse or m the follow Pct. 74 26 37	wing been t Female Freq. 520 215 735 ultiple response wing been the Female Freq. 497 241 738	raumatic o Pct. 71 29 60 onses. raumatic o Pct. 67 33 61	Unknown Freq. 2 3 5 or very difficult Unknown Freq. 2	Pct. 40 60 0 t for you Pct. 50	Total Freq. 905 310 1,215 to handle: Total Freq. 847	74.5 25.5 98.7 Pct. 69.7		
BD. Within the last 12 mo Family problem No Yes alid responses = Invalid response BE. Within the last 12 mo Intimate relation	onths, has any of hs? Male Freq. 365 81 446 es include no respondent onths, has any of nships? Male Freq. 329 116	the follow Pct. 82 18 37 onse or m the follow Pct. 74 26 37	wing been t Female Freq. 520 215 735 ultiple response wing been the Female Freq. 497 241 738	raumatic o Pct. 71 29 60 onses. raumatic o Pct. 67 33 61	Unknown Freq. 2 3 5 or very difficult Unknown Freq. 2 2	Pct. 40 60 0 t for you Pct. 50 50	Total Freq. 905 310 1,215 to handle: Total Freq. 847 369	74.5 25.5 98.7 Pct. 69.7 30.3		
BD. Within the last 12 mo Family problem No Yes alid responses = Invalid response BE. Within the last 12 mo Intimate relation No Yes alid responses = Invalid response SF. Within the last 12 mo	onths, has any of Male Freq. 365 81 446 as include no respondent onths, has any of nships? Male Freq. 329 116 445 as include no respondent Statements, has any of	the follow Pct. 82 18 37 onse or m the follow Pct. 74 26 37 onse or m	wing been t Female Freq. 520 215 735 ultiple response wing been to Female Freq. 497 241 738 ultiple response	raumatic o Pct. 71 29 60 onses. raumatic o Pct. 67 33 61 onses.	Unknown Freq. 2 3 5 or very difficult Unknown Freq. 2 4	Pct. 40 60 0 t for you Pct. 50 50 0	Total Freq. 905 310 1,215 to handle: Total Freq. 847 369 1,216	74.5 25.5 98.7 Pct. 69.7 30.3		
BD. Within the last 12 mo Family problem No Yes alid responses = Invalid response BE. Within the last 12 mo Intimate relation No Yes alid responses = Invalid response	onths, has any of Male Freq. 365 81 446 is include no respondent onths, has any of nships? Male Freq. 329 116 445 is include no respondent s include no respondent Male Freq. 329 116 445 is include no respondent Male Streq. 329 116 53 53 53 53 53 53 53 53 53 53	the follow Pct. 82 18 37 onse or m the follow Pct. 74 26 37 onse or m	wing been t Female Freq. 520 215 735 ultiple response wing been the Freq. 497 241 738 ultiple response wing been the	raumatic o Pct. 71 29 60 onses. raumatic o Pct. 67 33 61 onses. raumatic o	Unknown Freq. 2 3 5 or very difficult Unknown Freq. 2 4 4	Pct. 40 60 0 t for you Pct. 50 50 0	Total Freq. 905 310 1,215 to handle: Total Freq. 847 369 1,216 to handle:	74.5 25.5 98.7 Pct. 69.7 30.3		
BD. Within the last 12 mo Family problem No Yes alid responses = Invalid response BE. Within the last 12 mo Intimate relation No Yes alid responses = Invalid response BF. Within the last 12 mo	onths, has any of ms? Male Freq. 365 81 446 es include no respondent onths, has any of mships? Male Freq. 329 116 445 es include no respondent 445 es include no respondent frips? Male	the follow Pct. 82 18 37 onse or m the follow Pct. 74 26 37 onse or m the follow	wing been t Female Freq. 520 215 735 ultiple response wing been to Female Freq. 497 241 738 ultiple response wing been to Female	raumatic o Pct. 71 29 60 onses. raumatic o Pct. 67 33 61 onses. raumatic o	Unknown Freq. 2 3 5 or very difficult Unknown Freq. 2 4 or very difficult Unknown	Pct. 40 60 0 t for you Pct. 50 50 0 t for you	Total Freq. 905 310 1,215 to handle: Total Freq. 847 369 1,216 to handle: to handle:	74.5 25.5 98.7 Pct. 69.7 30.3 98.8		
BD. Within the last 12 mo Family problem No Yes alid responses = Invalid response BE. Within the last 12 mo Intimate relation No Yes alid responses = Invalid response BF. Within the last 12 mo Other relations	onths, has any of Male Freq. 365 81 446 as include no respondent onths, has any of mships? Male Freq. 329 116 445 as include no respondent Male Freq. 329 116 445 Male Freq. Male Freq. Male Freq. Male Freq. Male Freq. Male Freq. Male Freq. Male Freq. Male Freq. Male Freq. Male Freq. Male Freq. Male Freq.	the follow Pct. 82 18 37 onse or m the follow Pct. 74 26 37 onse or m the follow Pct.	wing been t Female Freq. 520 215 735 ultiple respond wing been th Freq. 497 241 738 ultiple respond wing been th Female Freq.	raumatic o Pct. 71 29 60 onses. raumatic o Pct. 67 33 61 onses. raumatic o	Unknown Freq. 2 3 5 or very difficult Unknown Freq. 2 4 or very difficult Unknown Freq.	Pct. 40 60 0 t for you Pct. 50 50 0 t for you Pct.	Total Freq. 905 310 1,215 to handle: Total Freq. 847 369 1,216 to handle: Total Freq. 847 369 1,216 to handle: Total Freq.	74.5 25.5 98.7 Pct. 69.7 30.3 98.8]
3D. Within the last 12 mo Family problem No Yes alid responses = Invalid response 3E. Within the last 12 mo Intimate relation No Yes alid responses = Invalid response 3F. Within the last 12 mo Other relations	onths, has any of Male Freq. 365 81 446 as include no respondent onths, has any of nships? Male Freq. 329 116 445 as include no respondent Male Freq. 329 134	the follow Pct. 82 18 37 onse or m the follow Pct. 74 26 37 onse or m the follow Pct. 77	wing been t Female Freq. 520 215 735 ultiple respond wing been th Freq. 497 241 738 ultiple respond wing been th Female Freq. 501	raumatic o Pct. 71 29 60 onses. raumatic o Pct. 67 33 61 onses. raumatic o	Unknown Freq. 2 3 5 or very difficult Unknown Freq. 2 4 or very difficult Unknown Freq. 3	Pct. 40 60 0 t for you Pct. 50 50 0 t for you Pct. 60	Total Freq. 905 310 1,215 to handle: Total Freq. 847 369 1,216 to handle: Total Freq. 847 369 1,216	74.5 25.5 98.7 Pct. 69.7 30.3 98.8 Pct. 71.1]
3D. Within the last 12 mo Family problem No Yes alid responses = Invalid response BE. Within the last 12 mo Intimate relation No Yes alid responses = Invalid responses = Invalid response SE. Within the last 12 mo Yes alid responses = Invalid response SF. Within the last 12 mo Other relations!	onths, has any of Male Freq. 365 81 446 as include no respondent onths, has any of mships? Male Freq. 329 116 445 as include no respondent Male Freq. 329 116 445 Male Freq. Male Freq. Male Freq. Male Freq. Male Freq. Male Freq. Male Freq. Male Freq. Male Freq. Male Freq. Male Freq. Male Freq. Male Freq.	the follow Pct. 82 18 37 onse or m the follow Pct. 74 26 37 onse or m the follow Pct.	wing been t Female Freq. 520 215 735 ultiple respond wing been th Freq. 497 241 738 ultiple respond wing been th Female Freq.	raumatic o Pct. 71 29 60 onses. raumatic o Pct. 67 33 61 onses. raumatic o	Unknown Freq. 2 3 5 or very difficult Unknown Freq. 2 4 or very difficult Unknown Freq.	Pct. 40 60 0 t for you Pct. 50 50 0 t for you Pct.	Total Freq. 905 310 1,215 to handle: Total Freq. 847 369 1,216 to handle: Total Freq. 847 369 1,216 to handle: Total Freq.	74.5 25.5 98.7 Pct. 69.7 30.3 98.8		

33G. Within the last 12 months, has any of the following been traumatic or very difficult for you to handle: Finances?

Fillances								
	Male		Female)	Unknow	n	Total	
	Freq.	Pct.	Freq.	Pct.	Freq.	Pct.	Freq.	Pct.
1 No	358	81	528	72	2	50	904	74.6
2 Yes	86	19	207	28	2	50	308	25.4
Valid responses =	444	37	735	61	4	0	1,212	98.5

Invalid responses include no response or multiple responses.

33H. Within the last 12 months, has any of the following been traumatic or very difficult for you to handle:

Health problem of a family member or partner?

	Male		Female		Unknowi	า	l otal	
	Freq.	Pct.	Freq.	Pct.	Freq.	Pct.	Freq.	Pct.
1 No	394	89	588	80	1	20	1,003	82.4
2 Yes	51	12	150	20	4	80	214	17.6
Valid responses =	445	37	738	61	5	0	1,217	98.9

American Colleg Institutional Data				-	Health Asse niversity of I	•		•	
American College H	•			•					
8455 Colesville Roa	ad, Suite 740			Ma	arch 1, 2019				
Silver Spring, MD 2	0910			FR	REQUENCY R	EPORT			
(410) 859-1500				Nu	umber of Surv	/eys (n)	=	1231 We	b Surveys
<u>www.acha.org</u>									
33I. Within the last 12 months	e has any of f	be follow	vina boon tr	aumatic o	r vorv difficul	t for you to	handle:		
Personal appeara	•		ning been th				manule.		
	Male		Female	!	Unknow	n	Total		
	Freq.	Pct.	Freq.	Pct.	Freq.	Pct.	Freq.	Pct.	
1 No	349	78	503	68	2	40	867	71.3 📩	
2 Yes	96	22	234	32	3	60	349	28.7	
Valid responses =	445	37	737	61	5	0	1,216	98.8	
Invalid responses ir	nclude no resp	onse or m	ultiple respo	nses.					
33J. Within the last 12 month		the follow	wing been t	raumatic o	or very difficu	ilt for you t	o handle:		
Personal health is	sue? Male		Female		Unknow	n	Total		
	Freq.	Pct.	Freq.	Pct.	Freq.	Pct.	Freq.	Pct.	
1 No	373	84	568	77	2	50	960	79.1	
2 Yes	71	16	169	23	2	50	254	20.9	
Valid responses =	444	37	737	61	4	0	1,214	98.6	
Invalid responses ir						Ū	.,	0010	
33K. Within the last 12 month	ns, has any of	the follo	wing been t	raumatic	or very difficu	ult for you t	to handle:		
Sleep difficulties?									
	Male		Female	1	Unknow	n	Total		
	Freq.	Pct.	Freq.	Pct.	Freq.	Pct.	Freq.	Pct.	
1 No.		74	500	60		60			

	Wale		i emaie		Olikilow	18	Total	
	Freq.	Pct.	Freq.	Pct.	Freq.	Pct.	Freq.	Pct.
1 No	328	74	500	68	3	60	845	69.5
2 Yes	117	26	237	32	2	40	371	30.5
Valid responses =	445	37	737	61	5	0	1,216	98.8
Involid roononoo i	aluda na raan		ultiple reeps					

Invalid responses include no response or multiple responses.

33L. Within the last 12 months, has any of the following been traumatic or very difficult for you to handle: Other?

Other :									
	Male		Female)	Unknowr	n	Total		
	Freq.	Pct.	Freq.	Pct.	Freq.	Pct.	Freq.	Pct.	
1 No	412	93	668	92	4	80	1,110	92.0	
2 Yes	31	7	61	8	1	20	96	8.0 🗖	
Valid responses =	443	37	729	60	5	0	1,206	98.0	

Invalid responses include no response or multiple responses.

34A. Have you ever received psychological or mental health services from any of the following: Counselor/Therapist/Psychologist?

	Male		Female	•	Unknow	n	Total	
	Freq.	Pct.	Freq.	Pct.	Freq.	Pct.	Freq.	Pct.
1 No	322	72	403	55	1	20	739	60.8 🗖
2 Yes	124	28	332	45	4	80	476	39.2
Valid responses =	446	37	735	60	5	0	1,215	98.7
·								

Invalid responses include no response or multiple responses.

34B. Have you ever received psychological or mental health services from any of the following:

Psychiatrist? Male Female Unknown Total Freq. Pct. Freq. Pct. Freq. Pct. Freq. Pct. 1 No 398 89 599 81 80 1,020 84.0 🗖 4 2 Yes 47 11 137 19 1 20 195 16.0 🔲 Valid responses = 445 37 736 5 0 1,215 61 98.7

Invalid responses include no response or multiple responses.

34C. Have you ever received psychological or mental health services from any of the following:

Other medical provider (e.g., physician, nurse practitioner)?

Tatal

	Male		Female		Unknowi	n	l otal	
	Freq.	Pct.	Freq.	Pct.	Freq.	Pct.	Freq.	Pct.
1 No	408	92	603	82	4	80	1,034	85.3
2 Yes	37	8	130	18	1	20	178	14.7 📩
Valid responses =	445	37	733	60	5	0	1,212	98.5

American College Health Association-National College Health Assessment (ACHA-NCHA-II) Institutional Data Report - Spring 2019 University of Illinois Urbana Champaign

American College Health Association				
8455 Colesville Road, Suite 740	March 1, 2019			
Silver Spring, MD 20910	FREQUENCY REPORT			
(410) 859-1500	Number of Surveys (n) =	1231	Web	Surveys
<u>www.acha.org</u>				

34D. Have you ever received psychological or mental health services from any of the following:

Minister/Priest/Rabbi/Other clergy?

Eroa		Female		Unknown		Total	
Freq.	Pct.	Freq.	Pct.	Freq.	Pct.	Freq.	Pct.
423	95	699	95	5	100	1,155	95.1
21	5	38	5	0	0	60	4.9 🗖
444	37	737	61	5	0	1,215	98.7
	21	21 5	21 5 38	21 5 38 5	21 5 38 5 0	21 5 38 5 0 0	21 5 38 5 0 0 60

Invalid responses include no response or multiple responses.

35. Have you ever received psychological or mental health services from your current college/university's Counseling or Health Service?

	Male		Female)	Unknow	n	Total	
	Freq.	Pct.	Freq.	Pct.	Freq.	Pct.	Freq.	Pct.
1 No	379	85	566	77	3	60	966	79.5
2 Yes	65	15	171	23	2	40	249	20.5
Valid responses =	444	37	737	61	5	0	1,215	98.7

Invalid responses include no response or multiple responses.

36. If in the future you were having a personal problem that was really bothering you, would you consider seeking help from a mental health professional?

help nom a mental health pro	Male		Female		Unknow	n
	Freg.	Pct.	Frea.		Frea.	Pct.
1 No	05	01	100	1.4	1	20

	Freq.	Pct.	Freq.	Pct.	Freq.	Pct.	Freq.	Pct.
1 No	95	21	106	14	1	20	208	17.1 🛄
2 Yes	351	79	631	86	4	80	1,009	82.9
Valid responses =	446	37	737	61	5	0	1,217	98.9

Invalid responses include no response or multiple responses.

37. Within the last 12 months, how would you rate the overall level of stress you have experienced?

	Male		Female		Unknown		Total	
	Freq.	Pct.	Freq.	Pct.	Freq.	Pct.	Freq.	Pct.
1 No stress	17	4	6	1	0	0	23	1.9 🗖
2 Less than average stress	47	11	37	5	0	0	85	7.0
3 Average stress	160	36	229	31	3	60	399	32.7
4 More than average stress	176	39	375	51	0	0	565	46.3
5 Tremendous stress	47	11	91	12	2	40	147	12.1
Valid responses =	447	37	738	61	5	0	1,219	99.0

Total

Invalid responses include no response or multiple responses.

38A. Within the last 30 days, did you do any of the following:

Exercise to lose	weight?		•					
	Male		Female		Unknown		Total	
	Freq.	Pct.	Freq.	Pct.	Freq.	Pct.	Freq.	Pct.
1 No	247	56	317	43	2	40	583	48.0
2 Yes	198	45	418	57	3	60	631	52.0
Valid responses =	445	37	735	61	5	0	1,214	98.6
Invalid responses	include no resp	onse or m	ultiple respo	nses.				

38B. Within the last 30 days, did you do any of the following:

Diet to lose weight?

_	Male		Female		Unknown		Total	
	Freq.	Pct.	Freq.	Pct.	Freq.	Pct.	Freq.	Pct.
1 No	290	65	398	54	2	40	706	58.3
2 Yes	154	35	336	46	3	60	506	41.7
Valid responses =	444	37	734	61	5	0	1,212	98.5
In the Parameter state of the second state of			142 1					

Invalid responses include no response or multiple responses.

Page 39 of 60

Anici	ican College Health Ass	sociatior	National C	College	Health Assess	sment	(ACHA-NCH	A-II)	
	utional Data Report - S				niversity of Illi				
Americ	can College Health Associat	tion							
8455 C	Colesville Road, Suite 740			Μ	arch 1, 2019				
Silver	Spring, MD 20910			FI	REQUENCY RE	PORT			
(410) 8	359-1500			N	umber of Surve	ys (n)	=	1231 Web	Surveys
<u>www.a</u>	<u>acha.org</u>								
	ast 30 days, did you do ar	-	ollowing:						
Vomit	or take laxatives to lose w	veight?							
	Male		Female		Unknown		Total		
	Freq.	Pct.	Freq.	Pct.	Freq.	Pct.	Freq.	Pct	
No	439	99	712	97	5	100	1,184	97.9	
Yes	6	1	19	3	0	0	26	2.1 🛛	
alid responses =		37	731	60	5	0	1,210	98.3	
Invalid	responses include no resp	onse or m	ultiple respor	ises.					
D Within the L	aat 20 dawa did wax da ar	w of the f	allowing						
	ast 30 days, did you do ar diet pills to lose weight?	iy or the f	onowing:						
I and C	Male		Female		Unknown		Total		
		Pct.		Pct.	Freq.	Pct.		Pct.	
No	Freq. 440	99	Freq. 720	98	•	100	Freq. 1,193	98.7 	
Yes	440	99 1	12	98 2	5	001	1,193		
res alid responses =		37	732	2 61	0 5	0		1.3 ∎ 98.2	
	responses include no resp				5	0	1,209	96.2	
	ad a dental exam and clea	ning in th	o last 12 mo	nthe?					
JA. Have you ha	ad a dental exam and clea Male	ning in u	Female	inins :	Unknown		Total		
	Freq.	Pct.	Freq.	Pct.	Freq.	Pct.	Freq.	Pct.	
No	106	24	193	26	0	0	306	25.1	_
Yes	329	74	529	72	5	100	885	72.6	
Don't know	12	3	16	2	0	0	28	2.3	
alid responses =		37	738	61	5	0	1,219	99.0	
•	responses include no resp				0	0	1,215	55.0	
	· · · · · · · · · · · · · · · · · · ·								
9B. Have you (N	Males) performed testicula	ar self exa		t 30 day			Tatal		
	Male	Det	Female	Det	Unknown	Det	Total	Det	
Nia	Freq.	Pct.	Freq.	Pct.	Freq.	Pct.	Freq.	Pct.	
No	298	67	0	0	2	67	307	67.0	
Yes	131	30	0	0	1	33	135	29.5	
Don't know	15	3	0	0	0	0	16	3.5 🗖	
alid responses =		97	0	0	3	1	458	37.2	
	responses include no resp	onse or m	ultiple respor	ises.					
Invalid									
		t self exa	m In the last	30 davs	?				
	Females) performed breas Male	t self exa	m In the last Female	30 days	;? Unknown		Total		
	Females) performed breas Male	t self exa Pct.	Female	30 days Pct.	Unknown	Pct.		Pct.	
9C. Have you (F	Females) performed breas			Pct.	Unknown Freq.	Pct. 60	Freq.		
9C. Have you (F No	Females) performed breas Male Freq.	Pct.	Female Freq. 488	Pct. 66	Unknown Freq. 3	60	Freq. 501	65.9	
9C. Have you (F No Yes	Females) performed breas Male Freq. 0	Pct. 0	Female Freq. 488 239	Pct.	Unknown Freq. 3 2		Freq.	65.9 32.6 	
9C. Have you (F No Yes Don't know	Females) performed breas Male Freq. 0 0 0	Pct. 0 0	Female Freq. 488 239 10	Pct. 66 32 1	Unknown Freq. 3 2 0	60 40	Freq. 501 248 11	65.9	
9C. Have you (F No Yes Don't know alid responses =	Females) performed breas Male Freq. 0 0 0 0	Pct. 0 0 0	Female Freq. 488 239 10 737	Pct. 66 32 1 97	Unknown Freq. 3 2	60 40 0	Freq. 501 248	65.9 32.6 	
9C. Have you (F No Yes Don't know alid responses = Invalid	Females) performed breas Male Freq. 0 0 0 0 1 responses include no responses	Pct. 0 0 0 0 0 0	Female Freq. 488 239 10 737 ultiple respor	Pct. 66 32 1 97 nses.	Unknown Freq. 3 2 0 5	60 40 0	Freq. 501 248 11	65.9	
9C. Have you (F No Yes Don't know alid responses = Invalid	Females) performed breas Male Freq. 0 0 0 1 responses include no responses Females) had a routine gyr	Pct. 0 0 0 0 0 0	Female Freq. 488 239 10 737 ultiple respor	Pct. 66 32 1 97 nses.	Unknown Freq. 3 2 0 5 2 2 months?	60 40 0	Freq. 501 248 11 760	65.9	
9C. Have you (F No Yes Don't know alid responses = Invalid	Females) performed breas Male Freq. 0 0 = 0 responses include no responses Females) had a routine gyr Male	Pct. 0 0 0 onse or m	Female Freq. 488 239 10 737 ultiple respon cal exam in the Female	Pct. 66 32 1 97 nses.	Unknown Freq. 3 2 0 5 2 2 months? Unknown	60 40 0 1	Freq. 501 248 11 760 Total	65.9 32.6 1.4 D 61.7	
9 C. Have you (F No Yes Don't know alid responses = Invalid 9 D. Have you (F	Females) performed breas Male Freq. 0 0 0 1 e 5 emales) had a routine gyn Male Freq.	Pct. 0 0 0 onse or m necologic Pct.	Female Freq. 488 239 10 737 ultiple respor cal exam in the Female Freq.	Pct. 66 32 1 97 nses. he last 1 Pct.	Unknown Freq. 3 2 0 5 2 2 months? Unknown Freq.	60 40 0 1	Freq. 501 248 11 760 Total Freq.	65.9 32.6 1.4 61.7 Pct.	
9 C. Have you (F No Yes Don't know alid responses = Invalid 9 D. Have you (F No	Females) performed breas Male Freq. 0 0 0 responses include no responses Females) had a routine gyr Male Freq. 0	Pct. 0 0 0 0 0 0 0 0 0 0 0 0 0 0 0 0	Female Freq. 488 239 10 737 ultiple respor cal exam in tl Female Freq. 389	Pct. 66 32 1 97 nses. he last 1 Pct. 53	Unknown Freq. 3 2 0 5 2 months? Unknown Freq. 3	60 40 0 1 Pct. 60	Freq. 501 248 11 760 Total Freq. 399	65.9 32.6 1.4 61.7 Pct. 52.5	
9C. Have you (F No Yes Don't know alid responses = Invalid 9D. Have you (F No Yes	Females) performed breas Male Freq. 0 0 0 responses include no responses Females) had a routine gyr Male Freq. 0 0	Pct. 0 0 0 0 0 0 0 0 0 0 0 0	Female Freq. 488 239 10 737 ultiple respon cal exam in the Female Freq. 389 335	Pct. 66 32 1 97 nses. he last 1 Pct. 53 46	Unknown Freq. 3 2 0 5 2 months? Unknown Freq. 3 2	60 40 0 1 Pct. 60 40	Freq. 501 248 11 760 Total Freq. 399 348	65.9 ↓ 32.6 ↓ 1.4 ↓ 61.7 ↓ Pct. 52.5 ↓ 45.8 ↓	
9C. Have you (F No Yes Don't know ′alid responses = Invalid	Females) performed breas Male Freq. 0 0 = 0 responses include no responses Females) had a routine gyr Male Freq. 0 0 0	Pct. 0 0 0 0 0 0 0 0 0 0 0 0 0 0 0 0	Female Freq. 488 239 10 737 ultiple respor cal exam in tl Female Freq. 389	Pct. 66 32 1 97 nses. he last 1 Pct. 53	Unknown Freq. 3 2 0 5 2 months? Unknown Freq. 3	60 40 0 1 Pct. 60	Freq. 501 248 11 760 Total Freq. 399	65.9 32.6 1.4 61.7 Pct. 52.5	

Valid responses = 0 0 737 97 Invalid responses include no response or multiple responses.

39E. Have you used sunscreen regularly with sun exposure?

-	Male			Female		Unknown			
	Freq.	Pct.	Freq.	Pct.	Freq.	Pct.	Freq.	Pct.	
1 No	268	60	266	36	3	60	547	45.0	
2 Yes	171	38	468	64	2	40	659	54.2	
3 Don't know	6	1	3	0	0	0	10	0.8	
Valid responses =	445	37	737	61	5	0	1,216	98.8	

Invalid responses include no response or multiple responses.

American College Health Association-National College Health Assessment (ACHA-NCHA-II) Institutional Data Report - Spring 2019 University of Illinois Urbana Champaign

	-	
American College Health Association		
8455 Colesville Road, Suite 740		
Silver Spring, MD 20910		
(410) 859-1500		
www.acha.org		

S
S

39F. Have you ever been tested for Human Immunodeficiency Virus (HIV) infection?

	Male		Female		Unknown		Total	
	Freq.	Pct.	Freq.	Pct.	Freq.	Pct.	Freq.	Pct.
1 No	337	76	480	65	4	80	840	69.1
2 Yes	81	18	193	26	1	20	282	23.2
3 Don't know	25	6	65	9	0	0	93	7.7 🗖
Valid responses =	443	36	738	61	5	0	1,215	98.7
ومحمد محمد المثلمين بمرا			ultiple needs					

Invalid responses include no response or multiple responses.

40A. Have you received the following vaccinations (shots or series of shots):

-	Male		Female		Unknown		Total	
	Freq.	Pct.	Freq.	Pct.	Freq.	Pct.	Freq.	Pct.
1 No	55	13	63	9	1	25	121	10.0 🗖
2 Yes	305	69	531	73	2	50	862	71.6
3 Don't know	81	18	137	19	1	25	221	18.4 💻
Valid responses =	441	37	731	61	4	0	1,204	97.8

Invalid responses include no response or multiple responses.

40B. Have you received the following vaccinations (shots series of shots)):

Human Papillomavirus/HPV (cervical cancer vaccine)?

·	Male	ale Fe		, ;	Unknown		Total		
	Freq.	Pct.	Freq.	Pct.	Freq.	Pct.	Freq.	Pct.	
1 No	125	28	164	22	1	25	294	24.3	
2 Yes	235	53	477	65	2	50	739	61.1	
3 Don't know	81	18	95	13	1	25	177	14.6 🛄	
Valid responses =	441	36	736	61	4	0	1,210	98.3	

Invalid responses include no response or multiple responses.

40C. Have you received the following vaccinations (shots series of shots)):

Influenza (the flu) in the last 12 months (shot or nasal mist)?

	Male	Male		Female		Unknown		
	Freq.	Pct.	Freq.	Pct.	Freq.	Pct.	Freq.	Pct.
1 No	163	37	295	40	3	75	468	38.6
2 Yes	241	54	402	55	1	25	663	54.7
3 Don't know	40	9	39	5	0	0	82	6.8 🗖
Valid responses =	444	37	736	61	4	0	1,213	98.5
Involid roomonoo	indude ne reen		ultiple reeps					

Invalid responses include no response or multiple responses.

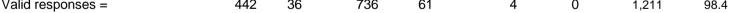
40D. Have you received the following vaccinations (shots series of shots)):

	Male		Female	•	Unknow	n	Total	
	Freq.	Pct.	Freq.	Pct.	Freq.	Pct.	Freq.	Pct.
1 No	44	10	34	5	1	25	79	6.5 🗖
2 Yes	366	82	657	89	1	25	1,052	86.8 💻
3 Don't know	34	8	44	6	2	50	81	6.7 🗖
Valid responses =	444	37	735	61	4	0	1,212	98.5

Invalid responses include no response or multiple responses.

40E. Have you received the following vaccinations (shots):

Meningococcal di	isease (mening	jococcal	meningitis)	?					
	Male		Female	1	Unknow	n	Total		
	Freq.	Pct.	Freq.	Pct.	Freq.	Pct.	Freq.	Pct.	
1 No	54	12	53	7	1	25	108	8.9 🗖	
2 Yes	307	70	570	77	2	50	906	74.8	
3 Don't know	81	18	113	15	1	25	197	16.3 🔲	
Valid responses –	442	36	736	61	Λ	0	1 211	08 /	



Invalid responses include no response or multiple responses.

American College Health Association-National College Health Assessment (ACHA-NCHA-II) Institutional Data Report - Spring 2019 University of Illinois Urbana Champaign

American College Health Association					
8455 Colesville Road, Suite 740	March 1, 2019				
Silver Spring, MD 20910	FREQUENCY REPORT				
(410) 859-1500	Number of Surveys (n) =	1231	Web	Surveys	
www.acha.org					

40F. Have you received the following vaccinations (shots):

Varicella	(chicken	pox)?
-----------	----------	-------

	Male	e Female		Unknow	Unknown			
	Freq.	Pct.	Freq.	Pct.	Freq.	Pct.	Freq.	Pct.
1 No	77	17	109	15	1	25	188	15.5 💻
2 Yes	305	69	538	73	1	25	870	71.8
3 Don't know	62	14	87	12	2	50	153	12.6 💻
Valid responses =	444	37	734	61	4	0	1,211	98.4

Invalid responses include no response or multiple responses.

41A1. Within the last 12 months, have you been diagnosed or treated by a professional for the following:

Allergies?			-	-	-		-	
	Male		Female	•	Unknow	n	Total	
	Freq.	Pct.	Freq.	Pct.	Freq.	Pct.	Freq.	Pct.
1 No	385	86	588	80	3	75	996	82.2
2 Yes	61	14	145	20	1	25	216	17.8
Valid responses =	446	37	733	60	4	0	1,212	98.5
			1.1 1					

Invalid responses include no response or multiple responses.

41A2. Within the last 12 months, have you been diagnosed or treated by a professional for the following:

Asthma?							•	
	Male		Female)	Unknow	n	Total	
	Freq.	Pct.	Freq.	Pct.	Freq.	Pct.	Freq.	Pct.
1 No	420	96	677	92	4	100	1,125	93.1
2 Yes	20	5	59	8	0	0	84	6.9 🗖
Valid responses =	440	36	736	61	4	0	1,209	98.2

Invalid responses include no response or multiple responses.

41A3. Within the last 12 months, have you been diagnosed or treated by a professional for the following: Back pain?

	Male	Male		Female		Unknown		
	Freq.	Pct.	Freq.	Pct.	Freq.	Pct.	Freq.	Pct.
1 No	409	92	650	89	2	50	1,085	89.8
2 Yes	35	8	81	11	2	50	123	10.2 📩
Valid responses =	444	37	731	61	4	0	1,208	98.1
Invalid responses	naluda na raan		ultiple reeps					

Invalid responses include no response or multiple responses.

41A4. Within the last 12 months, have you been diagnosed or treated by a professional for the following: Broken bone/Fracture/Sprain?

	Male	Female		Unknown		Total		
	Freq.	Pct.	Freq.	Pct.	Freq.	Pct.	Freq.	Pct.
1 No	429	97	701	95	3	75	1,161	95.8
2 Yes	15	3	35	5	1	25	51	4.2
Valid responses =	444	37	736	61	4	0	1,212	98.5
In the later and a second s	2 · · · · · · · · · · · · · · ·		142 - 1					

Invalid responses include no response or multiple responses.

41A5. Within the last 12 months, have you been diagnosed or treated by a professional for the following:

	Male		Female	•	Unknow	n	Total	
	Freq.	Pct.	Freq.	Pct.	Freq.	Pct.	Freq.	Pct.
1 No	430	98	696	95	4	100	1,159	95.9
2 Yes	11	3	39	5	0	0	50	4.1 🔲
Valid responses =	441	36	735	61	4	0	1,209	98.2

Invalid responses include no response or multiple responses.

41A6. Within the last 12 months, have you been diagnosed or treated by a professional for the following:

Chlamydia?

-	Male		Female		Unknown		Total	
	Freq.	Pct.	Freq.	Pct.	Freq.	Pct.	Freq.	Pct.
1 No	436	98	719	98	4	100	1,188	98.1
2 Yes	7	2	16	2	0	0	23	1.9
Valid responses =	443	37	735	61	4	0	1,211	98.4

American College Health Association-National College Health Assessment (ACHA-NCHA-II) Institutional Data Report - Spring 2019 University of Illinois Urbana Champaign

American College Health Association 8455 Colesville Road, Suite 740 Silver Spring, MD 20910 (410) 859-1500 www.acha.org

March 1, 2019 FREQUENCY REPORT Number of Surveys (n) = 1231 Web S

b Surveys

41A7. Within the last 12 months, have you been diagnosed or treated by a professional for the following:

Diabetes?

	Male		Female	•	Unknow	'n	Total	
	Freq.	Pct.	Freq.	Pct.	Freq.	Pct.	Freq.	Pct.
1 No	440	99	729	99	4	100	1,201	99.0
2 Yes	6	1	5	1	0	0	12	1.0
Valid responses =	446	37	734	61	4	0	1,213	98.5
Invalid responses in	clude no resp	oneo or m	ultiple record	neoe				

Invalid responses include no response or multiple responses.

41A8. Within the last 12 months, have you been diagnosed or treated by a professional for the following:

Ear infection?

	Male		Female	Female		Unknown		
	Freq.	Pct.	Freq.	Pct.	Freq.	Pct.	Freq.	Pct.
1 No	428	96	690	94	4	100	1,148	95.0 [
2 Yes	17	4	41	6	0	0	61	5.0
Valid responses =	445	37	731	60	4	0	1,209	98.2
Invalid reasonase in	aluda na raan		ultiple reeps					

Invalid responses include no response or multiple responses.

41A9. Within the last 12 months, have you been diagnosed or treated by a professional for the following:

Endometriosis?			-	-	•		C	
	Male		Female	•	Unknow	n	Total	
	Freq.	Pct.	Freq.	Pct.	Freq.	Pct.	Freq.	Pct.
1 No	444	100	729	99	4	100	1,206	99.3
2 Yes	2	0	6	1	0	0	8	0.7
Valid responses =	446	37	735	61	4	0	1,214	98.6
las sellet as a second second								

Invalid responses include no response or multiple responses.

41A10. Within the last 12 months, have you been diagnosed or treated by a professional for the following: Genital Herpes?

-	Male		Female		Unknown		Total	
	Freq.	Pct.	Freq.	Pct.	Freq.	Pct.	Freq.	Pct.
1 No	441	100	732	100	4	100	1,205	99.5 🗖
2 Yes	2	1	3	0	0	0	6	0.5
Valid responses =	443	37	735	61	4	0	1,211	98.4
lassalist na ana ana ina			10.11.000					

Invalid responses include no response or multiple responses.

41A11. Within the last 12 months, have you been diagnosed or treated by a professional for the following: Genital warts/Human Papillomavirus (HPV)?

	Male		Female		Unknown		Total		
	Freq.	Pct.	Freq.	Pct.	Freq.	Pct.	Freq.	Pct.	
1 No	442	99	729	99	4	100	1,204	99.1	
2 Yes	4	1	7	1	0	0	11	0.9	
Valid responses =	446	37	736	61	4	0	1,215	98.7	

Invalid responses include no response or multiple responses.

41A12. Within the last 12 months, have you been diagnosed or treated by a professional for the following: Gonorrhea?

Gonorrhea?									
	Male		Female)	Unknow	n	Total		
	Freq.	Pct.	Freq.	Pct.	Freq.	Pct.	Freq.	Pct.	
1 No	443	99	730	100	4	100	1,206	99.4	
2 Yes	3	1	4	1	0	0	7	0.6	
Valid responses =	446	37	734	61	4	0	1,213	98.5	
Le la Palancia de la Construcción de la Constru			142 . 1						

Invalid responses include no response or multiple responses.

41A13. Within the last 12 months, have you been diagnosed or treated by a professional for the following:

Hepatitis B or C?								
	Male		Female	•	Unknow	n	Total	
	Freq.	Pct.	Freq.	Pct.	Freq.	Pct.	Freq.	Pct.
1 No	441	99	729	100	3	100	1,202	99.7
2 Yes	3	1	1	0	0	0	4	0.3
Valid responses =	444	37	730	61	3	0	1,206	98.0

American College Health Association-National	College Health Assessment (ACHA-NCHA-II)
Institutional Data Report - Spring 2019	University of Illinois Urbana Champaign
American College Health Association	

8455 Colesville Road, Suite 740	March 1, 2019			
Silver Spring, MD 20910	FREQUENCY REPORT			
(410) 859-1500	Number of Surveys (n) =	1231	Web	Surveys
www.acha.org				

41B1. Within the last 12 months, have you been diagnosed or treated by a professional for the following:

High blood pressure?

5	Male		Female	•	Unknow	n	Total	
	Freq.	Pct.	Freq.	Pct.	Freq.	Pct.	Freq.	Pct.
1 No	425	96	716	98	4	100	1,173	97.0
2 Yes	20	5	15	2	0	0	36	3.0
Valid responses =	445	37	731	60	4	0	1,209	98.2
	la chude a checa		ulthe la manage					

Invalid responses include no response or multiple responses.

41B2. Within the last 12 months, have you been diagnosed or treated by a professional for the following:

High cholesterol?

-	Male		Female	•	Unknow	n	Total	
	Freq.	Pct.	Freq.	Pct.	Freq.	Pct.	Freq.	Pct.
1 No	430	98	718	98	4	100	1,180	97.6
2 Yes	11	3	17	2	0	0	29	2.4
Valid responses =	441	36	735	61	4	0	1,209	98.2
law alial responses	la alcoda con un aco		It'm I a a					

Invalid responses include no response or multiple responses.

41B3. Within the last 12 months, have you been diagnosed or treated by a professional for the following:

Human Immunodeficiency Virus (HIV)?

	Male	Male		Female		Unknown		
	Freq.	Pct.	Freq.	Pct.	Freq.	Pct.	Freq.	Pct.
1 No	444	100	735	100	4	100	1,212	99.8 🗖
2 Yes	1	0	1	0	0	0	2	0.2
Valid responses =	445	37	736	61	4	0	1,214	98.6
Involid recommende	include no reen	anaa ar m	ultiple reeps	0000				

Invalid responses include no response or multiple responses.

41B4. Within the last 12 months, have you been diagnosed or treated by a professional for the following: Irritable Bowel Syndrome?

	Male	Female		•	Unknow	n	Total		
	Freq.	Pct.	Freq.	Pct.	Freq.	Pct.	Freq.	Pct.	
1 No	436	98	703	96	3	100	1,171	96.8	
2 Yes	7	2	32	4	0	0	39	3.2 🛯	
Valid responses =	443	37	735	61	3	0	1,210	98.3	
·									

Invalid responses include no response or multiple responses.

41B5. Within the last 12 months, have you been diagnosed or treated by a professional for the following: Migraine headache?

-	Male		Female		Unknow	n	Total	
	Freq.	Pct.	Freq.	Pct.	Freq.	Pct.	Freq.	Pct.
1 No	424	96	673	92	3	75	1,125	93.0 🗖
2 Yes	19	4	61	8	1	25	85	7.0 🗖
Valid responses =	443	37	734	61	4	0	1,210	98.3

Invalid responses include no response or multiple responses.

41B6. Within the last 12 months, have you been diagnosed or treated by a professional for the following:

Mononucleosis?			-	-	-		-	
	Male		Female	•	Unknow	n	Total	
	Freq.	Pct.	Freq.	Pct.	Freq.	Pct.	Freq.	Pct.
1 No	439	99	726	99	4	100	1,197	99.2
2 Yes	3	1	6	1	0	0	10	0.8
Valid responses =	442	37	732	61	4	0	1,207	98.1

Invalid responses include no response or multiple responses.

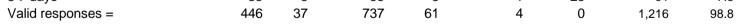
41B7. Within the last 12 months, have you been diagnosed or treated by a professional for the following:

Pelvic Inflammatory	Disease (Pl	D)?						
	Male		Female)	Unknow	n	Total	
	Freq.	Pct.	Freq.	Pct.	Freq.	Pct.	Freq.	Pct.
1 No	442	100	736	100	4	100	1,210	99.8
2 Yes	1	0	1	0	0	0	3	0.2
Valid responses =	443	37	737	61	4	0	1,213	98.5

ACHA American College Health Association advocacy-education-research American College Health Association-National College Health Assessment (ACHA-NCHA-II)

American Colle Institutional Da	-			Colleg	je Health Asses University of II		•	•		
American College	-		019		Oniversity of it			ipaigii		
8455 Colesville R					March 1, 2019					
Silver Spring, MD					FREQUENCY RI	PORT				
(410) 859-1500	20010				Number of Surv		=	1231	Web	Surveys
www.acha.org						-)- ()				
41B8. Within the last 12 mo	onths, have you	been dia	gnosed or t	reated	by a professiona	al for the	following:			
Repetitive stress	s injury (e.g., ca	rpal tunn	el syndrom	e)?						
	Male		Female	•	Unknown	Ì	Total			
	Freq.	Pct.	Freq.	Pct.	Freq.	Pct.	Freq.	Pct.		
1 No	438	98	714	97	3	75	1,183	97.7		
2 Yes	7	2	19	3	1	25	28	2.3	0	
Valid responses =	445	37	733	61	4	0	1,211	98.4		
Invalid responses	s include no respo	onse or m	nultiple respo	onses.						
41B9. Within the last 12 mo Sinus infection?	· •	been dia	gnosed or t	reated	by a professiona	al for the	following:			
	Male		Female	•	Unknown	1	Total			
	Freq.	Pct.	Freq.	Pct.	Freq.	Pct.	Freq.	Pct.		
1 No	409	92	614	84	4	100	1,050	86.7		
2 Yes	35	8	120	16	0	0	161	13.3		
Valid responses =	444	37	734	61	4	0	1,211	98.4		
Invalid responses		onse or m		onses.		-	, , –			
Strep throat?	Male		Female		Unknowr		Total	_		
	Freq.	Pct.	Freq.	Pct.	Freq.	Pct.	Freq.	Pct.		
1 No	413	93	671	91	4	100	1,114	91.8		
2 Yes	32	7	65	9	0	0	100	8.2		
Valid responses =	445	37	736	61	4	0	1,214	98.6		
Invalid responses	s include no respo	onse or m	ultiple respo	onses.						
41B11. Within the last 12 m	nonths, have you	u been di	agnosed or	treate	d by a professior	hal for the	e following:			
Tuberculosis?	Male		Female	•	Unknowr	1	Total			
	Freq.	Pct.	Freq.	Pct.	Freq.	Pct.	Freq.	Pct.		
1 No	440	100	731	100	4	100	1,203	99.4		
2 Yes	2	1	4	1	0	0	7	0.6	1	
Valid responses =	442	37	735	61	4	0	1,210	98.3	-	
Invalid responses	s include no respo	onse or m	ultiple respo	onses.						
41B12. Within the last 12 m		u been di	agnosed or	treate	d by a professior	hal for the	e following:			
Urinary tract info	Male		Female	•	Unknowr		Total			
	Freq.	Pct.	Freq.	Pct.	Freq.	Pct.	Freq.	Pct.		
1 No	439	99	653	89	4	100	1,124	92.7		
2 Yes	5	1	82	11	0	0	88	7.3		
Valid responses =	444	37	735	61	4	0	1,212	98.5	_	
Invalid responses						-	· ,— · —			
	· · · · · · · · · · · · · · · · · · ·		1.2.0000							
42. On how many of the pa	st 7 days did yo	ou get en	ough sleep	so that	you felt rested v	vhen you	woke up in t	he morni	ng?	
•	Male	-	Female		Unknown	-	Total		-	

	Male	Male		Female		n	Total		
	Freq.	Pct.	Freq.	Pct.	Freq.	Pct.	Freq.	Pct.	
1 0 days	36	8	69	9	0	0	107	8.8	
2 1 day	38	9	70	10	0	0	114	9.4	
3 2 days	70	16	125	17	0	0	203	16.7	
4 3 days	65	15	113	15	1	25	182	15.0	
5 4 days	61	14	115	16	1	25	182	15.0	
6 5 days	82	18	122	17	1	25	209	17.2	
7 6 days	59	13	68	9	0	0	128	10.5	
8 7 days	35	8	55	8	1	25	91	7.5	



American College Health Association-National College Health Assessment (ACHA-NCHA-II) Institutional Data Report - Spring 2019

montal Data Report - Opini
American College Health Association
8455 Colesville Road, Suite 740
Silver Spring, MD 20910
(410) 859-1500
www.acha.org

University of Illinois Urbana Champaign

March 1, 2019				
FREQUENCY REPORT				
Number of Surveys (n)	=	1231	Web	Surveys

43. In the past 7 days, how much of a problem have you had with sleepiness during your daytime activities?

	Male	Male		•	Unknown		Total			
	Freq.	Pct.	Freq.	Pct.	Freq.	Pct.	Freq.	Pct.		
1 No problem at all	77	17	83	11	0	0	165	13.5		
2 A little problem	217	49	377	51	2	50	604	49.6		
3 More than a little problem	92	21	156	21	2	50	257	21.1		
4 A big problem	47	11	86	12	0	0	140	11.5		
5 A very big problem	14	3	36	5	0	0	52	4.3		
Valid responses =	447	37	738	61	4	0	1,218	98.9		
· · · · ·										

Invalid responses include no response or multiple responses.

44A. In the past 7 days, how often have you awaken too early in the morning and couldn't get back to sleep?

	Male		Female	Female		n	Total	
	Freq.	Pct.	Freq.	Pct.	Freq.	Pct.	Freq.	Pct.
1 0 days	261	59	371	51	3	75	645	53.4
2 1 day	85	19	146	20	1	25	240	19.9
3 2 days	41	9	105	14	0	0	151	12.5
4 3 days	26	6	41	6	0	0	71	5.9 🗖
5 4 days	10	2	28	4	0	0	39	3.2 🗖
6 5 days	6	1	22	3	0	0	28	2.3 🗖
7 6 days	7	2	6	1	0	0	14	1.2 🛛
8 7 days	5	1	14	2	0	0	19	1.6 🔲
Valid responses =	441	37	733	61	4	0	1,207	98.1

Invalid responses include no response or multiple responses.

44B. In the past 7 days, how often have you felt tired, dragged out, or sleepy during the day?

	Male		Female)	Unknow	n	Total		
	Freq.	Pct.	Freq.	Pct.	Freq.	Pct.	Freq.	Pct.	
1 0 days	65	15	70	10	1	25	136	11.2	
2 1 day	86	19	100	14	0	0	190	15.7	
3 2 days	91	20	124	17	1	25	220	18.1	
4 3 days	63	14	145	20	1	25	215	17.7	
5 4 days	51	12	97	13	0	0	156	12.9	
6 5 days	48	11	85	12	1	25	137	11.3	
7 6 days	16	4	54	7	0	0	70	5.8	
8 7 days	25	6	61	8	0	0	90	7.4	
Valid responses =	445	37	736	61	4	0	1,214	98.6	
Invalid reeneneed	indude ne reen		ultiple reeps						

Invalid responses include no response or multiple responses.

44C. In the past 7 days, how often have you gone to bed because you could not stay awake any longer?

	Male	Male		•	Unknow	Unknown			
	Freq.	Pct.	Freq.	Pct.	Freq.	Pct.	Freq.	Pct.	
1 0 days	230	52	286	39	2	50	528	43.5	
2 1 day	71	16	137	19	1	25	215	17.7	
3 2 days	51	12	108	15	0	0	162	13.4	
4 3 days	30	7	74	10	0	0	108	8.9	
5 4 days	23	5	46	6	1	25	73	6.0	
6 5 days	12	3	35	5	0	0	47	3.9 🗖	
7 6 days	10	2	16	2	0	0	27	2.2 🗖	
8 7 days	15	3	36	5	0	0	53	4.4 🗖	
Valid responses =	442	36	738	61	4	0	1,213	98.5	
·									

Invalid responses include no response or multiple responses.

Page 46 of 60

American College Health Association-National College Health Assessment (ACHA-NCHA-II) Institutional Data Report - Spring 2019 University of Illinois Urbana Champaign

American College Health Association 8455 Colesville Road, Suite 740 Silver Spring, MD 20910 (410) 859-1500

.

March 1, 2019 FREQUENCY REPORT Number of Surveys (n) = 1231 Web Surveys www.acha.org

44D. In the past 7 days, how often have you had an extremely hard time falling asleep?

	Male		Female	•	Unknow	n	Total	
	Freq.	Pct.	Freq.	Pct.	Freq.	Pct.	Freq.	Pct.
1 0 days	194	44	301	41	1	25	504	41.5 🗖
2 1 day	90	20	132	18	2	50	228	18.8 🗖
3 2 days	54	12	90	12	1	25	152	12.5 🗖
4 3 days	31	7	59	8	0	0	93	7.7 🗖
5 4 days	15	3	42	6	0	0	60	4.9 🗖
6 5 days	28	6	43	6	0	0	74	6.1 🗖
7 6 days	6	1	30	4	0	0	36	3.0 🗖
8 7 days	25	6	41	6	0	0	67	5.5 🗖
Valid responses =	443	36	738	61	4	0	1,214	98.6
·								

Invalid responses include no response or multiple responses.

45A1. Within the last 12 months, have any of the following affected your academic performance: Alcohol use?

	Male		Female	•	Unknow	n	Total	
	Freq.	Pct.	Freq.	Pct.	Freq.	Pct.	Freq.	Pct.
1 This did not happen to me, N/A	288	65	475	65	3	75	786	64.9
2 Exprd, academics not affected	136	31	229	31	0	0	372	30.7
3 Received lower grade exam	16	4	20	3	1	25	37	3.1 🗖
4 Received lower grade course	3	1	10	1	0	0	13	1.1 ⁰
5 Received incomplete/dropped	0	0	0	0	0	0	0	0.0
6 Significant disruption thesis	1	0	1	0	0	0	3	0.2
Valid responses =	444	37	735	61	4	0	1,211	98.4
			1.1 1					

Invalid responses include no response or multiple responses.

45A2. Within the last 12 months, have any of the following affected your academic performance:

Allergies?									
	Male		Female)	Unknow	n	Total		
	Freq.	Pct.	Freq.	Pct.	Freq.	Pct.	Freq.	Pct.	
1 This did not happen to me, N/A	364	82	566	77	3	75	948	78.4	
2 Exprd, academics not affected	65	15	163	22	1	25	241	19.9 💻	
3 Received lower grade exam	7	2	4	1	0	0	11	0.9	
4 Received lower grade course	6	1	0	0	0	0	6	0.5	
5 Received incomplete/dropped	0	0	1	0	0	0	1	0.1	
6 Significant disruption thesis	0	0	1	0	0	0	2	0.2	
Valid responses =	442	37	735	61	4	0	1,209	98.2	

Invalid responses include no response or multiple responses.

45A3. Within the last 12 months, have any of the following affected your academic performance:

Anxiety?	-		•					
	Male		Female)	Unknow	n	Total	
	Freq.	Pct.	Freq.	Pct.	Freq.	Pct.	Freq.	Pct.
1 This did not happen to me, N/A	261	59	292	40	1	25	564	46.7
2 Exprd, academics not affected	97	22	252	34	1	25	357	29.6
3 Received lower grade exam	44	10	106	15	0	0	153	12.7
4 Received lower grade course	26	6	44	6	1	25	75	6.2 🛄
5 Received incomplete/dropped	9	2	18	3	0	0	28	2.3 🗖
6 Significant disruption thesis	6	1	21	3	1	25	31	2.6 🗖
Valid responses =	443	37	733	61	4	0	1,208	98.1

Invalid responses include no response or multiple responses.

Page 47 of 60

American College Health Association-National College Health Assessment (ACHA-NCHA-II)Institutional Data Report- Spring 2019University of Illinois Urbana Champaign

American College Health Association 8455 Colesville Road, Suite 740 Silver Spring, MD 20910 (410) 859-1500 www.acha.org

March 1, 2019 FREQUENCY REPORT

Number of Surveys (n) = 1231 Web Survey	3

45A4. Within the last 12 months, have any of the following affected your academic performance:

Assault (physical)?

	Male		Female	•	Unknow	n	Total	
	Freq.	Pct.	Freq.	Pct.	Freq.	Pct.	Freq.	Pct.
1 This did not happen to me, N/A	432	98	718	98	4	100	1,179	97.7
2 Exprd, academics not affected	10	2	11	2	0	0	21	1.7 D
3 Received lower grade exam	1	0	2	0	0	0	3	0.2
4 Received lower grade course	0	0	1	0	0	0	1	0.1
5 Received incomplete/dropped	0	0	1	0	0	0	1	0.1
6 Significant disruption thesis	0	0	1	0	0	0	2	0.2
Valid responses =	443	37	734	61	4	0	1,207	98.1

Invalid responses include no response or multiple responses.

45A5. Within the last 12 months, have any of the following affected your academic performance:

Assault (sexual)?	-		-	-	-			
	Male		Female	1	Unknow	n	Total	
	Freq.	Pct.	Freq.	Pct.	Freq.	Pct.	Freq.	Pct.
1 This did not happen to me, N/A	434	98	697	95	4	100	1,159	95.7
2 Exprd, academics not affected	7	2	26	4	0	0	36	3.0 🗖
3 Received lower grade exam	1	0	6	1	0	0	7	0.6
4 Received lower grade course	1	0	3	0	0	0	4	0.3
5 Received incomplete/dropped	0	0	3	0	0	0	3	0.2
6 Significant disruption thesis	0	0	1	0	0	0	2	0.2
Valid responses =	443	37	736	61	4	0	1,211	98.4

Invalid responses include no response or multiple responses.

45A6. Within the last 12 months, have any of the following affected your academic performance:

Attention Deficit and Hyperactivity Disorder (ADHD)? Male Female Unknown Total Freq. Freq. Pct. Freq. Pct. Freq. Pct. Pct. 1 This did not happen to me, N/A 92.9 🗖 416 94 688 93 3 75 1,127 3.5 🗖 23 2 Exprd, academics not affected 17 4 3 0 0 42 3 Received lower grade exam 5 1 10 25 17 1.4 🛛 1 1 1.6 🛚 4 Received lower grade course 3 1 13 2 0 0 20 0.2 1 0 0 0 0 5 Received incomplete/dropped 1 2 0.4 **|** 2 2 0 0 5 6 Significant disruption thesis 1 0 Valid responses = 444 37 737 61 0 4 1,213 98.5

Invalid responses include no response or multiple responses.

45A7. Within the last 12 months, have any of the following affected your academic performance: Cold/Flu/Sore throat?

	Male		Female	•	Unknow	n	Total	
	Freq.	Pct.	Freq.	Pct.	Freq.	Pct.	Freq.	Pct.
1 This did not happen to me, N/A	266	60	347	47	3	75	627	51.7
2 Exprd, academics not affected	126	28	287	39	1	25	429	35.4
3 Received lower grade exam	39	9	86	12	0	0	126	10.4 📖
4 Received lower grade course	11	3	13	2	0	0	24	2.0 🗖
5 Received incomplete/dropped	1	0	2	0	0	0	3	0.2
6 Significant disruption thesis	1	0	2	0	0	0	4	0.3
Valid responses =	444	37	737	61	4	0	1,213	98.5

Invalid responses include no response or multiple responses.

Page 48 of 60

American College Health Association-National College Health Assessment (ACHA-NCHA-II)Institutional Data Report- Spring 2019University of Illinois Urbana Champaign

American College Health Association 8455 Colesville Road, Suite 740 Silver Spring, MD 20910 (410) 859-1500 www.acha.org

March 1, 2019 FREQUENCY REPORT

		`				
Ν	umber of Surveys	(n)	=	1231	Web	Surveys

45A8. Within the last 12 months, have any of the following affected your academic performance:

Concern for a troubled friend or family member?

		·····,						
	Male		Female	•	Unknow	n	Total	
	Freq.	Pct.	Freq.	Pct.	Freq.	Pct.	Freq.	Pct.
1 This did not happen to me, N/A	332	75	479	65	2	50	829	68.5
2 Exprd, academics not affected	85	19	191	26	1	25	285	23.5
3 Received lower grade exam	19	4	39	5	0	0	60	5.0 🗖
4 Received lower grade course	5	1	16	2	1	25	22	1.8 🛯
5 Received incomplete/dropped	2	1	3	0	0	0	5	0.4
6 Significant disruption thesis	1	0	7	1	0	0	10	0.8
Valid responses =	444	37	735	61	4	0	1,211	98.4
· · · · · · · · · · · · · · · · · · ·								

Invalid responses include no response or multiple responses.

45B1. Within the last 12 months, have any of the following affected your academic performance:

Chronic health problem	-		-	•	•			
	Male		Female)	Unknow	n	Total	
	Freq.	Pct.	Freq.	Pct.	Freq.	Pct.	Freq.	Pct.
1 This did not happen to me, N/A	414	93	655	89	3	75	1,096	90.4
2 Exprd, academics not affected	24	5	60	8	0	0	87	7.2 📩
3 Received lower grade exam	4	1	11	2	0	0	15	1.2 🛛
Received lower grade course	1	0	6	1	1	25	8	0.7
5 Received incomplete/dropped	1	0	2	0	0	0	3	0.2
6 Significant disruption thesis	0	0	2	0	0	0	3	0.2
/alid responses =	444	37	736	61	4	0	1,212	98.5

Invalid responses include no response or multiple responses.

45B2. Within the last 12 months, have any of the following affected your academic performance:

Chronic pain?									
-	Male		Female)	Unknow	n	Total		
	Freq.	Pct.	Freq.	Pct.	Freq.	Pct.	Freq.	Pct.	
1 This did not happen to me, N/A	415	94	656	90	1	25	1,094	90.7	
2 Exprd, academics not affected	23	5	57	8	1	25	85	7.0 🗖	
3 Received lower grade exam	2	1	9	1	0	0	12	1.0 🛛	
4 Received lower grade course	2	1	6	1	1	25	9	0.7	
5 Received incomplete/dropped	1	0	0	0	0	0	1	0.1 l	
6 Significant disruption thesis	1	0	2	0	1	25	5	0.4	
Valid responses =	444	37	730	61	4	0	1,206	98.0	
			1.1.1						

Invalid responses include no response or multiple responses.

45B3. Within the last 12 months, have any of the following affected your academic performance:

Death of a friend or far	nily mem	ber?	_	-				
	Male		Female	•	Unknow	n	Total	
	Freq.	Pct.	Freq.	Pct.	Freq.	Pct.	Freq.	Pct.
1 This did not happen to me, N/A	389	88	626	85	2	50	1,039	85.8
2 Exprd, academics not affected	37	8	77	11	1	25	120	9.9 📩
3 Received lower grade exam	11	3	15	2	0	0	26	2.1 🛛
4 Received lower grade course	5	1	11	2	1	25	17	1.4 🛛
5 Received incomplete/dropped	2	1	3	0	0	0	5	0.4
6 Significant disruption thesis	0	0	3	0	0	0	4	0.3
Valid responses =	444	37	735	61	4	0	1,211	98.4
			1.1 1					

Invalid responses include no response or multiple responses.

Page 49 of 60

American College Health Association-National College Health Assessment (ACHA-NCHA-II) Institutional Data Report - Spring 2019 University of Illinois Urbana Champaign

American College Health Association 8455 Colesville Road, Suite 740 Silver Spring, MD 20910 (410) 859-1500 www.acha.org

March 1, 2019 FREQUENCY REPORT

Number of Surv	eys (n) =	1231	Web	Surveys	

45B4. Within the last 12 months, have any of the following affected your academic performance:

Depression?

	Male		Female	•	Unknow	n	Total	
	Freq.	Pct.	Freq.	Pct.	Freq.	Pct.	Freq.	Pct.
1 This did not happen to me, N/A	319	72	450	62	1	25	782	65.1
2 Exprd, academics not affected	63	14	141	19	1	25	216	18.0
3 Received lower grade exam	20	5	62	9	0	0	83	6.9 🗖
4 Received lower grade course	25	6	47	7	2	50	76	6.3 🗖
5 Received incomplete/dropped	9	2	15	2	0	0	24	2.0 🗖
6 Significant disruption thesis	5	1	13	2	0	0	20	1.7 🗖
Valid responses =	441	37	728	61	4	0	1,201	97.6

Invalid responses include no response or multiple responses.

45B5. Within the last 12 months, have any of the following affected your academic performance:

Discrimination (e.g., homophobia, racism, sexism)?

	Male		Female	;	Unknow	'n	Total	
	Freq.	Pct.	Freq.	Pct.	Freq.	Pct.	Freq.	Pct.
1 This did not happen to me, N/A	411	93	676	92	4	100	1,107	91.4 💻
2 Exprd, academics not affected	28	6	49	7	0	0	87	7.2 🗖
3 Received lower grade exam	2	1	5	1	0	0	8	0.7
4 Received lower grade course	2	1	2	0	0	0	4	0.3
5 Received incomplete/dropped	0	0	0	0	0	0	0	0.0
6 Significant disruption thesis	0	0	4	1	0	0	5	0.4
Valid responses =	443	37	736	61	4	0	1,211	98.4
·								

Invalid responses include no response or multiple responses.

45B6. Within the last 12 months, have any of the following affected your academic performance: Drug use?

-	Male		Female	•	Unknow	n	Total	
	Freq.	Pct.	Freq.	Pct.	Freq.	Pct.	Freq.	Pct.
1 This did not happen to me, N/A	396	89	696	95	3	75	1,118	92.5
2 Exprd, academics not affected	34	8	30	4	0	0	68	5.6 🗖
3 Received lower grade exam	6	1	4	1	1	25	11	0.9
4 Received lower grade course	5	1	4	1	0	0	9	0.7
5 Received incomplete/dropped	1	0	0	0	0	0	1	0.1 I
6 Significant disruption thesis	1	0	0	0	0	0	2	0.2
Valid responses =	443	37	734	61	4	0	1,209	98.2

Invalid responses include no response or multiple responses.

45B7. Within the last 12 months, have any of the following affected your academic performance: Eating disorder/problem?

	Male		Female	•	Unknow	n	Total	
	Freq.	Pct.	Freq.	Pct.	Freq.	Pct.	Freq.	Pct.
1 This did not happen to me, N/A	420	95	686	94	3	75	1,131	93.5 📩
2 Exprd, academics not affected	21	5	36	5	1	25	62	5.1 🗖
3 Received lower grade exam	1	0	8	1	0	0	10	0.8
4 Received lower grade course	1	0	1	0	0	0	2	0.2
5 Received incomplete/dropped	0	0	2	0	0	0	2	0.2
6 Significant disruption thesis	0	0	1	0	0	0	2	0.2
Valid responses =	443	37	734	61	4	0	1,209	98.2

Invalid responses include no response or multiple responses.

Page 50 of 60

American College Health Association-National College Health Assessment (ACHA-NCHA-II)Institutional Data Report- Spring 2019University of Illinois Urbana Champaign

American College Health Association 8455 Colesville Road, Suite 740 Silver Spring, MD 20910 (410) 859-1500 www.acha.org

March 1, 2019 FREQUENCY REPORT

	N 1				
Number of Surveys	(n)	=	1231	Web	Surveys

45B8. Within the last 12 months, have any of the following affected your academic performance:

F	inances?	•
	mancesi	

- maneee -								
	Male		Female	;	Unknow	n	Total	
	Freq.	Pct.	Freq.	Pct.	Freq.	Pct.	Freq.	Pct.
1 This did not happen to me, N/A	367	83	562	77	4	100	952	78.6
2 Exprd, academics not affected	62	14	145	20	0	0	214	17.7
3 Received lower grade exam	12	3	13	2	0	0	25	2.1 🛯
4 Received lower grade course	3	1	8	1	0	0	11	0.9
5 Received incomplete/dropped	0	0	2	0	0	0	3	0.2
6 Significant disruption thesis	1	0	4	1	0	0	6	0.5
Valid responses =	445	37	734	61	4	0	1,211	98.4

Invalid responses include no response or multiple responses.

45C1. Within the last 12 months, have any of the following affected your academic performance:

Gambling?	-							
	Male		Female)	Unknow	n	Total	
	Freq.	Pct.	Freq.	Pct.	Freq.	Pct.	Freq.	Pct.
1 This did not happen to me, N/A	430	97	732	100	4	100	1,192	98.6
2 Exprd, academics not affected	12	3	2	0	0	0	15	1.2 🛛
3 Received lower grade exam	1	0	0	0	0	0	1	0.1 I
4 Received lower grade course	0	0	0	0	0	0	0	0.0
5 Received incomplete/dropped	0	0	0	0	0	0	0	0.0
6 Significant disruption thesis	0	0	0	0	0	0	1	0.1
Valid responses =	443	37	734	61	4	0	1,209	98.2

Invalid responses include no response or multiple responses.

45C2. Within the last 12 months, have any of the following affected your academic performance:

Homesickness?								
	Male		Female	•	Unknow	n	Total	
	Freq.	Pct.	Freq.	Pct.	Freq.	Pct.	Freq.	Pct.
1 This did not happen to me, N/A	337	77	479	65	3	75	836	69.6
2 Exprd, academics not affected	91	21	206	28	1	25	306	25.5
3 Received lower grade exam	6	1	25	3	0	0	31	2.6 🗖
4 Received lower grade course	1	0	12	2	0	0	14	1.2 🛛
5 Received incomplete/dropped	0	0	1	0	0	0	1	0.1
6 Significant disruption thesis	3	1	9	1	0	0	13	1.1 🛛
Valid responses =	438	36	732	61	4	0	1,201	97.6
i i i Patricia i con el contra d			Inford a second second					

Invalid responses include no response or multiple responses.

45C3. Within the last 12 months, have any of the following affected your academic performance:

Injury (e.g., fracture, s	prain, stra	in, cut)?	-	-	-			
	Male		Female)	Unknow	n	Total	
	Freq.	Pct.	Freq.	Pct.	Freq.	Pct.	Freq.	Pct.
1 This did not happen to me, N/A	409	92	662	90	3	75	1,098	90.7
2 Exprd, academics not affected	29	7	64	9	1	25	97	8.0 📩
3 Received lower grade exam	3	1	5	1	0	0	8	0.7
4 Received lower grade course	2	1	2	0	0	0	4	0.3
5 Received incomplete/dropped	0	0	1	0	0	0	1	0.1
6 Significant disruption thesis	0	0	1	0	0	0	2	0.2
Valid responses =	443	37	735	61	4	0	1,210	98.3
line of the second second second second			142 - 1					

Invalid responses include no response or multiple responses.

Page 51 of 60

American College Health Association-National College Health Assessment (ACHA-NCHA-II) Institutional Data Report - Spring 2019 University of Illinois Urbana Champaign

American College Health Association 8455 Colesville Road, Suite 740 Silver Spring, MD 20910 (410) 859-1500 www.acha.org

March 1, 2019 FREQUENCY REPORT

Number of Surveys	(n)	=	1231	Web	Surveys	
Number of Surveys	(n)	=	1231	Web	Surveys	

45C4. Within the last 12 months, have any of the following affected your academic performance:

Internet use/computer games?

-	Male	Male		•	Unknow	n	Total	
	Freq.	Pct.	Freq.	Pct.	Freq.	Pct.	Freq.	Pct.
1 This did not happen to me, N/A	255	57	532	72	3	75	805	66.4
2 Exprd, academics not affected	128	29	141	19	0	0	276	22.8
3 Received lower grade exam	33	7	45	6	1	25	82	6.8 🗖
4 Received lower grade course	22	5	15	2	0	0	39	3.2 🗖
5 Received incomplete/dropped	3	1	1	0	0	0	4	0.3
6 Significant disruption thesis	3	1	3	0	0	0	7	0.6
Valid responses =	444	37	737	61	4	0	1,213	98.5

Invalid responses include no response or multiple responses.

45C5. Within the last 12 months, have any of the following affected your academic performance:

Learning disability?								
	Male		Female		Unknown		Total	
	Freq.	Pct.	Freq.	Pct.	Freq.	Pct.	Freq.	Pct.
1 This did not happen to me, N/A	427	97	705	97	4	100	1,160	96.5
2 Exprd, academics not affected	9	2	12	2	0	0	23	1.9 🛛
3 Received lower grade exam	1	0	6	1	0	0	7	0.6
4 Received lower grade course	3	1	4	1	0	0	8	0.7
5 Received incomplete/dropped	1	0	1	0	0	0	2	0.2
6 Significant disruption thesis	0	0	1	0	0	0	2	0.2
Valid responses =	441	37	729	61	4	0	1,202	97.6

Invalid responses include no response or multiple responses.

45C6. Within the last 12 months, have any of the following affected your academic performance:

Participation in extracurricular activities (e.g., campus clubs, organizations, athletics)?

	Male		Female	Female		n	Total	
	Freq.	Pct.	Freq.	Pct.	Freq.	Pct.	Freq.	Pct.
1 This did not happen to me, N/A	315	71	465	63	2	50	798	65.9
2 Exprd, academics not affected	95	21	203	28	2	50	308	25.4
3 Received lower grade exam	21	5	49	7	0	0	71	5.9 💻
4 Received lower grade course	10	2	17	2	0	0	28	2.3 🗖
5 Received incomplete/dropped	0	0	0	0	0	0	0	0.0
6 Significant disruption thesis	2	1	2	0	0	0	6	0.5
Valid responses =	443	37	736	61	4	0	1,211	98.4
las sellet an en energia la elsor								

Invalid responses include no response or multiple responses.

45C7. Within the last 12 months, have any of the following affected your academic performance: Pregnancy (yours or your partner's)?

Pregnancy (yours or yo	our partn	er's)?							
	Male	Male		Female		n	Total		
	Freq.	Pct.	Freq.	Pct.	Freq.	Pct.	Freq.	Pct.	
1 This did not happen to me, N/A	437	98	727	99	4	100	1,193	98.5	
2 Exprd, academics not affected	5	1	4	1	0	0	11	0.9	
3 Received lower grade exam	1	0	2	0	0	0	3	0.2	
4 Received lower grade course	0	0	0	0	0	0	0	0.0	
5 Received incomplete/dropped	0	0	0	0	0	0	0	0.0	
6 Significant disruption thesis	1	0	2	0	0	0	4	0.3	
Valid responses =	444	37	735	61	4	0	1,211	98.4	

Invalid responses include no response or multiple responses.

Page 52 of 60

American College Health Association-National College Health Assessment (ACHA-NCHA-II) Institutional Data Report - Spring 2019 University of Illinois Urbana Champaign

American College Health Association 8455 Colesville Road, Suite 740 Silver Spring, MD 20910 (410) 859-1500 www.acha.org

March 1, 2019 FREQUENCY REPORT

THE GOLINOT HEL OF	` '				
Number of Surveys	(n)	=	1231	Web	Surveys

45C8. Within the last 12 months, have any of the following affected your academic performance:

Relationship difficulties?

	Male		Female		Unknown		Total	
	Freq.	Pct.	Freq.	Pct.	Freq.	Pct.	Freq.	Pct.
1 This did not happen to me, N/A	344	78	539	73	3	75	902	74.5
2 Exprd, academics not affected	72	16	137	19	0	0	217	17.9 🗖 🔤
3 Received lower grade exam	16	4	37	5	0	0	56	4.6 🗖
4 Received lower grade course	8	2	11	2	1	25	20	1.7 🛛
5 Received incomplete/dropped	2	1	5	1	0	0	7	0.6
6 Significant disruption thesis	2	1	6	1	0	0	9	0.7
Valid responses =	444	37	735	61	4	0	1,211	98.4

Invalid responses include no response or multiple responses.

45D1. Within the last 12 months, have any of the following affected your academic performance:

Roommate difficulties	?		-	-	-			
	Male		Female		Unknown		Total	
	Freq.	Pct.	Freq.	Pct.	Freq.	Pct.	Freq.	Pct.
1 This did not happen to me, N/A	351	79	516	71	3	75	886	73.5
2 Exprd, academics not affected	76	17	167	23	0	0	253	21.0
3 Received lower grade exam	13	3	30	4	1	25	45	3.7 🗖
4 Received lower grade course	2	1	14	2	0	0	16	1.3 🛛
5 Received incomplete/dropped	1	0	0	0	0	0	1	0.1 ^I
6 Significant disruption thesis	1	0	3	0	0	0	5	0.4
Valid responses =	444	37	730	61	4	0	1,206	98.0
· · · · · · · · · · · · · · · · · · ·								

Invalid responses include no response or multiple responses.

45D2. Within the last 12 months, have any of the following affected your academic performance: Sexually transmitted disease/infection (STD/I)?

Sexually transmitted di	sease/in	rection (S	(I/U/I)?					
	Male		Female		Unknown		Total	
	Freq.	Pct.	Freq.	Pct.	Freq.	Pct.	Freq.	Pct.
1 This did not happen to me, N/A	435	98	722	98	4	100	1,186	97.9 🗖
2 Exprd, academics not affected	9	2	11	2	0	0	21	1.7 D
3 Received lower grade exam	0	0	3	0	0	0	3	0.2
4 Received lower grade course	0	0	0	0	0	0	0	0.0
5 Received incomplete/dropped	0	0	0	0	0	0	0	0.0
6 Significant disruption thesis	0	0	0	0	0	0	1	0.1
Valid responses =	444	37	736	61	4	0	1,211	98.4

Invalid responses include no response or multiple responses.

45D3. Within the last 12 months, have any of the following affected your academic performance: Sinus infection/Ear infection/Bronchitis/Strep throat?

Sinus intection/Ear inte	SCHOL/DI	Succinus/S	Suep unoai	ſ				
	Male	Male		•	Unknow	n	Total	
	Freq.	Pct.	Freq.	Pct.	Freq.	Pct.	Freq.	Pct.
1 This did not happen to me, N/A	404	91	618	84	4	100	1047	86.5
2 Exprd, academics not affected	31	7	92	13	0	0	128	10.6 📩
3 Received lower grade exam	8	2	20	3	0	0	29	2.4 🗖
4 Received lower grade course	0	0	3	0	0	0	3	0.2
5 Received incomplete/dropped	0	0	1	0	0	0	1	0.1
6 Significant disruption thesis	0	0	1	0	0	0	2	0.2
Valid responses =	443	37	735	61	4	0	1,210	98.3

Invalid responses include no response or multiple responses.

Page 53 of 60

American College Health Association-National College Health Assessment (ACHA-NCHA-II) Institutional Data Report - Spring 2019 University of Illinois Urbana Champaign

American College Health Association 8455 Colesville Road, Suite 740 Silver Spring, MD 20910 (410) 859-1500 www.acha.org

March 1, 2019 FREQUENCY REPORT

Number of Surveys (n) = 1231 Web Surveys

.

45D4. Within the last 12 months, have any of the following affected your academic performance:

Sleep difficulties?

	Male	Male		•	Unknown		Total		
	Freq.	Pct.	Freq.	Pct.	Freq.	Pct.	Freq.	Pct.	
1 This did not happen to me, N/A	240	54	347	47	3	75	599	49.5 🗖	
2 Exprd, academics not affected	139	31	247	34	0	0	397	32.8 🗖	
3 Received lower grade exam	44	10	86	12	0	0	134	11.1 🗖	
4 Received lower grade course	10	2	34	5	1	25	48	4.0	
5 Received incomplete/dropped	9	2	4	1	0	0	13	1.1 🛛	
6 Significant disruption thesis	3	1	15	2	0	0	19	1.6 🔳	
Valid responses =	445	37	733	61	4	0	1,210	98.3	

Invalid responses include no response or multiple responses.

45D5. Within the last 12 months, have any of the following affected your academic performance: Stress?

Oll 622 (
	Male		Female	•	Unknown		Total	
	Freq.	Pct.	Freq.	Pct.	Freq.	Pct.	Freq.	Pct.
1 This did not happen to me, N/A	176	40	167	23	2	50	349	28.9
2 Exprd, academics not affected	161	36	321	44	1	25	493	40.8
3 Received lower grade exam	63	14	146	20	0	0	216	17.9
4 Received lower grade course	28	6	67	9	1	25	100	8.3
5 Received incomplete/dropped	10	2	10	1	0	0	20	1.7 🗖
6 Significant disruption thesis	6	1	22	3	0	0	31	2.6 🗖
Valid responses =	444	37	733	61	4	0	1,209	98.2
· · · · · · · · · · · · · · · · · · ·								

Invalid responses include no response or multiple responses.

45D6. Within the last 12 months, have any of the following affected your academic performance: Work?

	Male		Female	•	Unknow	n	Total		
	Freq.	Pct.	Freq.	Pct.	Freq.	Pct.	Freq.	Pct.	
1 This did not happen to me, N/A	315	71	424	58	2	50	755	62.3	
2 Exprd, academics not affected	93	21	234	32	1	25	336	27.7	
3 Received lower grade exam	21	5	50	7	0	0	74	6.1 🛄	
4 Received lower grade course	9	2	19	3	1	25	30	2.5 🗖	
5 Received incomplete/dropped	3	1	1	0	0	0	4	0.3	
6 Significant disruption thesis	2	1	8	1	0	0	12	1.0	
Valid responses =	443	37	736	61	4	0	1,211	98.4	

Invalid responses include no response or multiple responses.

45D7. Within the last 12 months, have any of the following affected your academic performance: Other?

	Male		Female)	Unknow	n	Total	
	Freq.	Pct.	Freq.	Pct.	Freq.	Pct.	Freq.	Pct.
1 This did not happen to me, N/A	241	95	427	98	4	100	688	96.9 🗖
2 Exprd, academics not affected	5	2	1	0	0	0	7	1.0
3 Received lower grade exam	1	0	0	0	0	0	1	0.1
4 Received lower grade course	4	2	3	1	0	0	7	1.0
5 Received incomplete/dropped	2	1	1	0	0	0	3	0.4
6 Significant disruption thesis	1	0	2	1	0	0	4	0.6
Valid responses =	254	36	434	61	4	1	710	57.7
· · · · · · · · · · · · · · · · · · ·								

Invalid responses include no response or multiple responses.

Page 54 of 60

American College Health Association-National College Health Assessment (ACHA-NCHA-II)Institutional Data Report- Spring 2019University of Illinois Urbana Champaign

American College Health Association			
8455 Colesville Road, Suite 740	March 1, 2019		
Silver Spring, MD 20910	FREQUENCY REPORT		
(410) 859-1500	Number of Surveys (n) =	1231 Web	Surveys
www.acha.org			-

46. How old are you?

-	Male		Female	•	Unknow	n	Total	
Age (Years)	Freq.	Pct.	Freq.	Pct.	Freq.	Pct.	Freq.	Pct.
18	60	14	68	9	1	33	132	10.9
19	58	13	99	14	1	33	164	13.5
20	58	13	119	16	1	33	181	14.9
21	66	15	109	15	0	0	177	14.6
22	44	10	80	11	0	0	129	10.7
23	32	7	49	7	0	0	83	6.9
24	24	5	42	6	0	0	70	5.8
25	16	4	37	5	0	0	53	4.4
26	17	4	31	4	0	0	50	4.1
27	7	2	16	2	0	0	23	1.9 🗖
28	14	3	14	2	0	0	28	2.3 📃
29	10	2	11	2	0	0	22	1.8 🔜
30	9	2	12	2	0	0	21	1.7
31	1	0	4	1	0	0	6	0.5
GE 32	29	7	43	6	0	0	72	5.9
Valid responses =	445	37	734	61	3	0	1,211	98.4

Invalid responses include no response or multiple responses.

	Mean	Median	Std Dev	Min	Max
Male	22.86	21.00	5.61	18.00	57.00
Female	22.76	21.00	5.23	18.00	54.00
Overall	22.77	21.00	5.33	18.00	57.00

47A. What sex were you assigned at birth, such as on an original birth certificate?

-	Male	Male		Female		Unknown		
	Freq.	Pct.	Freq.	Pct.	Freq.	Pct.	Freq.	Pct.
1 Female	0	0	738	100	2	100	758	62.3
2 Male	448	100	0	0	0	0	459	37.7
Valid responses =	448	37	738	61	2	0	1,217	98.9
·								

Invalid responses include no response or multiple responses.

47B. Do you identify as trai	nsgender?								
	Male		Female)	Unknow	n	Total		
	Freq.	Pct.	Freq.	Pct.	Freq.	Pct.	Freq.	Pct.	
1 No	448	100	738	100	2	100	1,203	98.8	
2 Yes	0	0	0	0	0	0	14	1.2	
Valid responses =	448	37	738	61	2	0	1,217	98.9	
Invalid responses include no response or multiple responses.									

47C. Which term do you use to describe your gender identity?

	Male		Female)	Unknow	n	Total	
	Freq.	Pct.	Freq.	Pct.	Freq.	Pct.	Freq.	Pct.
1 Woman	0	0	738	100	2	100	750	61.6
2 Man	448	100	0	0	0	0	450	37.0
3 Trans woman	0	0	0	0	0	0	2	0.2 I
4 Trans man	0	0	0	0	0	0	3	0.2 I
5 Genderqueer	0	0	0	0	0	0	5	0.4
6 Another identity	0	0	0	0	0	0	7	0.6
Valid responses =	448	37	738	61	2	0	1,217	98.9

Invalid responses include no response or multiple responses.

Page 55 of 60

American College Health Association-National College Health Assessment (ACHA-NCHA-II)Institutional Data Report- Spring 2019University of Illinois Urbana Champaign

American College Health Association				
8455 Colesville Road, Suite 740	March 1, 2019			
Silver Spring, MD 20910	FREQUENCY REPORT			
(410) 859-1500	Number of Surveys (n) =	1231	Web	Surveys
www.acha.org				

48. Which term best describes your sexual orientation?

	Male		Female		Unknow	n	Total	
	Freq.	Pct.	Freq.	Pct.	Freq.	Pct.	Freq.	Pct.
1 Asexual	1	0	11	2	0	0	14	1.2 🛛
2 Bisexual	22	5	90	12	1	25	118	9.7 📩
3 Gay	26	6	1	0	0	0	30	2.5 🗖
4 Lesbian	0	0	18	2	0	0	20	1.6 🛛
5 Pansexual	3	1	13	2	0	0	17	1.4 🛛
6 Queer	3	1	8	1	0	0	14	1.2 🛛
7 Questioning	6	1	16	2	0	0	25	2.1 🛛
9 Straight/Heterosexual	384	86	578	78	3	75	975	80.1
10 Another identity	1	0	3	0	0	0	4	0.3
Valid responses =	446	37	738	61	4	0	1,217	98.9
las callel as an analysis			ultiple needs					

Invalid responses include no response or multiple responses.

49. Height in inches?

	Male		Female	•	Unknow	n	Total		
Inches	Freq.	Pct.	Freq.	Pct.	Freq.	Pct.	Freq.	Pct.	
low-36	0	0	0	0	0	0	0	0	
37-48	1	0	1	0	0	0	3	0.2	
49-60	0	0	36	5	0	0	36	3.0 🗖	
61-72	359	81	694	94	4	100	1,081	89.2	
73-84	83	19	4	1	0	0	91	7.5 🗖	
GE 85	1	0	0	0	0	0	1	0.1	
Valid responses =	444	37	735	61	4	0	1,212	98.5	
Involid roopono	aa inaluda na raan		ultiple reeps						

Invalid responses include no response or multiple responses.

	Mean	Median	Std Dev	Min	Max
Male	69.90	70.00	3.39	44.00	85.00
Female	64.63	64.00	2.89	46.00	75.00
Overall	66.59	66.00	4.08	41.00	85.00

50. What is your weight in pounds?

	Male		Female	•	Unknow	'n	Total	
Pounds	Freq.	Pct.	Freq.	Pct.	Freq.	Pct.	Freq.	Pct.
0-50	0	0	0	0	0	0	0	0.0
51-100	3	1	30	4	0	0	34	2.8 🗖
101-150	144	32	515	71	3	75	673	55.9
151-200	245	55	137	19	1	25	398	33.1
201-250	38	9	39	5	0	0	78	6.5 🔲
251-300	12	3	5	1	0	0	17	1.4 🛛
301-350	2	1	1	0	0	0	3	0.2
351-400	0	0	1	0	0	0	1	0.1 I
401-450	0	0	0	0	0	0	0	0.0
GE 451	0	0	0	0	0	0	0	0.0
Valid responses =	444	37	728	60	4	0	1,204	97.8
Invalid responses	s include no resp	onse or m	ultiple respo	nses.				
Меа	an N	ledian	S	td Dev		Min	Мах	
Male 16	8.60	163.0		34.88		54.00	330.00	

51. What is your year in school?

141.56

151.82

Female

Overall

	Male		Female	Female Unknown Total					
	Freq.	Pct.	Freq.	Pct.	Freq.	Pct.	Freq.	Pct.	
A Anti- and the demonstrate	00	04	110	4 5	4	05	010		

33.74

36.39

1 1st year undergraduate	92	21	112	15	1	25	213	17.6	
2 2nd year undergraduate	49	11	108	15	1	25	162	13.4	
3 3rd year undergraduate	74	17	110	15	1	25	188	15.5	
4 4th year undergraduate	56	13	114	16	0	0	172	14.2	
5 5th year or more undergraduat	7	2	13	2	0	0	21	1.7 🗖	
6 Graduate or professional	167	38	278	38	1	25	457	37.7]
7 Not seeking a degree	0	0	0	0	0	0	0	0.0	
8 Other	0	0	0	0	0	0	0	0.0	
Valid responses =	445	37	735	61	4	0	1,213	98.5	

Invalid responses include no response or multiple responses.

135.0

145.0

52. What is your enrollment status?

-	Male	Male		Female		Unknown			
	Freq.	Pct.	Freq.	Pct.	Freq.	Pct.	Freq.	Pct.	
1 Full-time	418	94	687	94	5	100	1,138	93.7 🗖	
2 Part-time	24	5	45	6	0	0	70	5.8 🗖	
3 Other	4	1	3	0	0	0	7	0.6	
Valid responses =	446	37	735	60	5	0	1,215	98.7	

Invalid responses include no response or multiple responses.

60.00

54.00

360.00

360.00

Institutional Data American College He	-		/15	Ľ	Iniversity of II			ipaign		
8455 Colesville Road				Ν	larch 1, 2019					
Silver Spring, MD 209				F	REQUENCY R	EPORT				
(410) 859-1500				Ν	lumber of Surv	eys (n)	=	1231	Web	Surveys
<u>www.acha.org</u>										-
53. Have you transferred to thi	-	universit	-							
	Male		Female		Unknown		Total			
	Freq.	Pct.	Freq.	Pct.	Freq.	Pct.	Freq.	Pct.		
1 No	386	87	646	88	4	100	1,061	87.3		
2 Yes	60	14	90	12	0	0	154	12.7		
√alid responses =	446	37	736	61	4	0	1,215	98.7		
Invalid responses inc	lude no resp	onse or m	ultiple respo	nses.						
54. How do you usually descri	•	?								
	Male		Female		Unknown		Total			
	Freq.	Pct.	Freq.	Pct.	Freq.	Pct.	Freq.	Pct.		
White	233	52	468	63	2	13	724	58.8		
Black or African American	15	3	32	4	0	0	49	4.0		
Hispanic or Latino/a	38	9	73	10	2	13	116	9.4		
Asian or Pacific Islander	168	38	175	24	0	0	350	28.4		
American Indian or Alaskan	5	1	8	1	0	0	14	1.1	0	
Biracial or Multi racial	7	2	22	3	0	0	31	2.5		
	12	3	15	2	0	0	28	2.3		

55. Are you an international student?

-	Male	Male		ale Female		•	Unknown		Total	
	Freq.	Pct.	Freq.	Pct.	Freq.	Pct.	Freq.	Pct.		
1 No	328	74	616	84	5	100	973	80.1		
2 Yes	118	27	118	16	0	0	241	19.9		
Valid responses =	446	37	734	60	5	0	1,214	98.6		

Invalid responses include no response or multiple responses.

56. What is your relationship status?

	Male	Male		Female		Unknown		
	Freq.	Pct.	Freq.	Pct.	Freq.	Pct.	Freq.	Pct.
1 Not in a relationship	260	59	353	48	1	20	628	51.7
2 In relationship not living togethe	128	29	261	36	3	60	404	33.3
3 In relationship living together	56	13	122	17	1	20	182	15.0
Valid responses =	444	37	736	61	5	0	1,214	98.6
lavallal son a son a la alval							- ,=	

Invalid responses include no response or multiple responses.

57. What is you marital status?

	Male		Female		Unknown		Total	
	Freq.	Pct.	Freq.	Pct.	Freq.	Pct.	Freq.	Pct.
1 Single	400	90	655	89	4	80	1,087	89.3
2 Married/Partnered	43	10	74	10	1	20	119	9.8 💻
3 Separated	0	0	0	0	0	0	0	0.0
4 Divorced	1	0	5	1	0	0	6	0.5
5 Other	3	1	2	0	0	0	5	0.4
Valid responses =	447	37	736	60	5	0	1,217	98.9

Invalid responses include no response or multiple responses.

58. Where do you currently live?

	Male	Male		•	Unknown		Total		
	Freq.	Pct.	Freq.	Pct.	Freq.	Pct.	Freq.	Pct.	
1 Campus residence hall	124	28	170	23	0	0	305	25.1	
2 Fraternity or sorority house	12	3	23	3	0	0	35	2.9 🗖	
3 Other college/university housin	42	9	81	11	1	20	128	10.5	
4 Parent/guardian's house	3	1	8	1	1	20	12	1.0 🛛	
5 Other off-campus housing	243	54	412	56	3	60	670	55.1	
6 Other	23	5	41	6	0	0	66	5.4 📩	
Valid responses =	447	37	735	60	5	0	1,216	98.8	

Invalid responses include no response or multiple responses.

59. Are you a member of a social fraternity or sorority?

-	Male	Male			Unknown		Total	
	Freq.	Pct.	Freq.	Pct.	Freq.	Pct.	Freq.	Pct.
1 No	408	92	616	84	4	80	1,056	86.9
2 Yes	38	9	119	16	1	20	159	13.1
Valid responses =	446	37	735	60	5	0	1,215	98.7

American College Health Association-National College Health Assessment (ACHA-NCHA-II)Institutional Data Report- Spring 2019University of Illinois Urbana Champaign

American College Health Association				
8455 Colesville Road, Suite 740	March 1, 2019			
Silver Spring, MD 20910	FREQUENCY REPORT			
(410) 859-1500	Number of Surveys (n) =	1231	Web	Surveys
<u>www.acha.org</u>				

60. How many hours a week do you work for pay?

	Male		Female	•	Unknow	n	Total	
	Freq.	Pct.	Freq.	Pct.	Freq.	Pct.	Freq.	Pct.
1 0 hours	216	49	280	38	2	50	510	42.1
2 1 - 9 hours	56	13	135	18	1	25	199	16.4
3 10 - 19 hours	63	14	148	20	0	0	212	17.5
4 20 - 29 hours	53	12	92	13	1	25	151	12.5
5 30 - 39 hours	8	2	19	3	0	0	29	2.4 🗖
6 40 hours	21	5	26	4	0	0	47	3.9 🗖
7 more than 40 hours	27	6	35	5	0	0	64	5.3 🗖
Valid responses =	444	37	735	61	4	0	1,212	98.5

Invalid responses include no response or multiple responses.

61. How many hours a week do you volunteer?

-	Male		Female		Unknow	Unknown		
	Freq.	Pct.	Freq.	Pct.	Freq.	Pct.	Freq.	Pct.
1 0 hours	316	72	459	63	2	50	797	66.1
2 1 - 9 hours	108	25	239	33	2	50	358	29.7
3 10 - 19 hours	6	1	16	2	0	0	22	1.8
4 20 - 29 hours	4	1	10	1	0	0	14	1.2
5 30 - 39 hours	3	1	2	0	0	0	5	0.4
6 40 hours	3	1	2	0	0	0	5	0.4
7 more than 40 hours	1	0	4	1	0	0	5	0.4
Valid responses =	441	37	732	61	4	0	1,206	98.0

Invalid responses include no response or multiple responses.

62. What is your primary source of health insurance?

	Male		Female)	Unknow	n	Total	
	Freq.	Pct.	Freq.	Pct.	Freq.	Pct.	Freq.	Pct.
1 College/university sponsored p	183	41	272	37	0	0	469	38.6
2 Parents' plan	224	50	393	54	4	100	634	52.2
3 Another plan	34	8	65	9	0	0	100	8.2
4 Don't have health insurance	3	1	2	0	0	0	5	0.4
5 Not sure if I have insurance	2	0	3	0	0	0	6	0.5
Valid responses =	446	37	735	61	4	0	1,214	98.6

Invalid responses include no response or multiple responses.

63. What is your approximate cumulative grade point average?

	Male		Female	•	Unknow	n	Total	
	Freq.	Pct.	Freq.	Pct.	Freq.	Pct.	Freq.	Pct.
1 A	291	65	479	65	3	75	790	65.1 🗖
2 B	116	26	204	28	1	25	331	27.3 🗖
3 C	24	5	41	6	0	0	67	5.5 🗖
4 D/F	3	1	2	0	0	0	5	0.4
5 N/A	11	3	9	1	0	0	20	1.6 🛛
Valid responses =	445	37	735	61	4	0	1,213	98.5

Invalid responses include no response or multiple responses.

64A. In the last 12 months, have you participated in organized college athletics at any of the following levels:

Varsity?			U	Ū			C	
	Male		Female	•	Unknow	n	Total	
	Freq.	Pct.	Freq.	Pct.	Freq.	Pct.	Freq.	Pct.
1 No	435	98	713	98	4	100	1,178	97.9
2 Yes	8	2	16	2	0	0	25	2.1 🛛
Valid responses =	443	37	729	61	4	0	1,203	97.7
Invalid responses in	clude no resp	onse or m	ultiple respo	onses.				

64B. In the last 12 months, have you participated in organized college athletics at any of the following levels: Club sports?

-	Male		Female	!	Unknow	n	Total	
	Freq.	Pct.	Freq.	Pct.	Freq.	Pct.	Freq.	Pct.
1 No	400	90	669	92	3	75	1,099	91.1
2 Yes	45	10	62	9	1	25	108	8.9 🗖
Valid responses =	445	37	731	61	4	0	1,207	98.1

Invalid responses include no response or multiple responses.

64C. In the last 12 months, have you participated in organized college athletics at any of the following levels:

Intramurals?		-	-	-	-		-	
	Male		Female	•	Unknow	n	Total	
	Freq.	Pct.	Freq.	Pct.	Freq.	Pct.	Freq.	Pct.
1 No	355	80	644	88	3	75	1,026	85.1
2 Yes	89	20	86	12	1	25	179	14.9
Valid responses =	444	37	730	61	4	0	1,205	97.9

	ta Report - S	Spring 20	019	Uni	versity of II	linois U	ACHA-NCH	npaign		
American College I		tion								
8455 Colesville Ro	,				ch 1, 2019					
Silver Spring, MD 2	20910							4004		2
(410) 859-1500				Nun	nber of Surv	eys (n)	=	1231	Web	Surveys
<u>www.acha.org</u>										
A. Do you have any of the	following:									
Attention Deficit a	-	ity Disor	der (ADHD)?	?						
	Male		Female		Unknown		Total			
	Freq.	Pct.	Freq.	Pct.	Freq.	Pct.	Freq.	Pct.		
No	432	97	702	95	3	75	1,161	95.6		
Yes	14	3	34	5	1	25	54	4.4		
lid responses =	446	37	736	61	4	0	1,215	98.7		
Invalid responses i	include no resp	onse or m	ultiple respor	nses.						
B. Do you have any of the	following:									
B. Do you have any of the Chronic illness (e		betes. au	Ito-immune	disorders)	?					
	Male		Female		Unknown	1	Total			
	Freq.	Pct.	Freq.	Pct.	Freq.	Pct.	Freq.	Pct.		
No	429	97	691	94	4	100	1,152	95.0		
íes	15	3	45	6	4 0	0	61			
lid responses =	444	37	736	61	4	0	1,213	98.5		
Invalid responses i					т	0	1,210	50.0		
	-		,,							
C. Do you have any of the	-									
Deafness/Hearing	•		_ .							
	Male		Female		Unknown		Total	– 1		
	Freq.	Pct.	Freq.	Pct.	Freq.	Pct.	Freq.	Pct.		
				~~	-					
	441	99	721	98	3	75	1,194	98.7		
′es	3	1	12	2	1	25	16	1.3	D	
res Ilid responses =	3 444	1 37	12 733	2 61					D	
Yes	3 444	1 37	12 733	2 61	1	25	16	1.3	D	
•	3 444 include no respo	1 37	12 733	2 61	1	25	16	1.3	D	
Yes alid responses = Invalid responses i i D. Do you have any of the	3 444 include no respo e following:	1 37	12 733	2 61	1	25	16	1.3	D	
Yes Ilid responses = Invalid responses i	3 444 include no respo e following: y ?	1 37	12 733 ultiple respor	2 61	1 4	25 0	16 1,210	1.3	D	
∕es lid responses = Invalid responses i D. Do you have any of the	3 444 include no respo following: y? Male	1 37 onse or m	12 733 ultiple respor Female	2 61 nses.	1 4 Unknown	25 0	16 1,210 Total	1.3 98.3	, 0	
Yes alid responses = Invalid responses i D. Do you have any of the Learning disabilit	3 444 include no respo following: y? Male Freq.	1 37 onse or m Pct.	12 733 ultiple respor Female Freq.	2 61 nses. Pct.	1 4 Unknown Freq.	25 0 Pct.	16 1,210 Total Freq.	1.3 98.3 Pct.	, D	
Yes Ilid responses = Invalid responses i D. Do you have any of the Learning disability	3 444 include no respo following: y? Male Freq. 434	1 37 onse or m Pct. 98	12 733 ultiple respor Female Freq. 719	2 61 nses. Pct. 98	1 4 Unknown Freq. 4	25 0 Pct. 100	16 1,210 Total Freq. 1,182	1.3 98.3 Pct. 97.8		
Yes lid responses = Invalid responses i D. Do you have any of the Learning disability No Yes	3 444 include no respo following: y? Male Freq. 434 9	1 37 onse or m Pct. 98 2	12 733 ultiple respor Female Freq. 719 13	2 61 nses. Pct. 98 2	1 4 Unknown Freq. 4 0	25 0 Pct. 100 0	16 1,210 Total Freq. 1,182 26	1.3 98.3 Pct. 97.8 2.2		
Yes Ilid responses = Invalid responses i D. Do you have any of the Learning disability No Yes	3 444 include no respo following: y? Male Freq. 434 9 443	1 37 onse or m Pct. 98 2 37	12 733 ultiple respor Female Freq. 719 13 732	2 61 nses. Pct. 98 2 61	1 4 Unknown Freq. 4	25 0 Pct. 100	16 1,210 Total Freq. 1,182	1.3 98.3 Pct. 97.8		
Yes alid responses = Invalid responses i 5 D. Do you have any of the Learning disability No Yes alid responses = Invalid responses i	3 444 include no respo e following: y? Male Freq. 434 9 443 include no respo	1 37 onse or m Pct. 98 2 37	12 733 ultiple respor Female Freq. 719 13 732	2 61 nses. Pct. 98 2 61	1 4 Unknown Freq. 4 0	25 0 Pct. 100 0	16 1,210 Total Freq. 1,182 26	1.3 98.3 Pct. 97.8 2.2		
Yes Iid responses = Invalid responses i D. Do you have any of the Learning disabilit No Yes Iid responses = Invalid responses i E. Do you have any of the	3 444 include no respo following: y? Male Freq. 434 9 443 include no respo following:	1 37 onse or m Pct. 98 2 37	12 733 ultiple respor Female Freq. 719 13 732	2 61 nses. Pct. 98 2 61	1 4 Unknown Freq. 4 0	25 0 Pct. 100 0	16 1,210 Total Freq. 1,182 26	1.3 98.3 Pct. 97.8 2.2		
Yes Ilid responses = Invalid responses i D. Do you have any of the Learning disability No Yes Ilid responses = Invalid responses i	3 444 include no respo following: y? Male Freq. 434 9 443 include no respo following: disability?	1 37 onse or m Pct. 98 2 37	12 733 ultiple respon Female Freq. 719 13 732 ultiple respon	2 61 nses. Pct. 98 2 61	1 4 Unknown Freq. 4 0 4	25 0 Pct. 100 0 0	16 1,210 Total Freq. 1,182 26 1,208	1.3 98.3 Pct. 97.8 2.2		
Yes alid responses = Invalid responses i D. Do you have any of the Learning disability No Yes alid responses = Invalid responses i E. Do you have any of the	3 444 include no respo following: y? Male Freq. 434 9 443 include no respo following: following: disability? Male	1 37 onse or m Pct. 98 2 37 onse or m	12 733 ultiple respon Female Freq. 719 13 732 ultiple respon	2 61 nses. Pct. 98 2 61 nses.	1 4 Unknown Freq. 4 0 4 Unknown	25 0 Pct. 100 0	16 1,210 Total Freq. 1,182 26 1,208 Total	1.3 98.3 Pct. 97.8 2.2 98.1		
Yes alid responses = Invalid responses i 5D. Do you have any of the Learning disability No Yes alid responses = Invalid responses i 5E. Do you have any of the Mobility/Dexterity	3 444 include no respo following: y? Male Freq. 434 9 443 include no respo following: disability? Male Freq.	1 37 onse or m Pct. 98 2 37 onse or m	12 733 ultiple respon Female Freq. 719 13 732 ultiple respon Female Freq.	2 61 nses. Pct. 98 2 61 nses.	1 4 Unknown Freq. 4 0 4 Unknown Freq.	25 0 Pct. 100 0 0	16 1,210 Total Freq. 1,182 26 1,208 Total Freq.	1.3 98.3 Pct. 97.8 2.2 98.1 Pct.	, D ,	
Yes lid responses = Invalid responses i D. Do you have any of the Learning disability No Yes lid responses = Invalid responses i E. Do you have any of the Mobility/Dexterity	3 444 include no response following: y? Male Freq. 434 9 443 include no response following: disability? Male Freq. 441	1 37 onse or m Pct. 98 2 37 onse or m Pct. 100	12 733 ultiple respon Female Freq. 719 13 732 ultiple respon Female Freq. 731	2 61 nses. 98 2 61 nses. Pct. 100	1 4 Unknown Freq. 4 0 4 Unknown Freq. 3	25 0 Pct. 100 0 0 0	16 1,210 Total Freq. 1,182 26 1,208 Total Freq. 1,204	1.3 98.3 Pct. 97.8 2.2 98.1 Pct. 99.5		
Yes lid responses = Invalid responses i D. Do you have any of the Learning disability No Yes lid responses = Invalid responses i E. Do you have any of the Mobility/Dexterity	3 444 include no response following: y? Male Freq. 434 9 443 include no response following: disability? Male Freq. 441 1	1 37 onse or m Pct. 98 2 37 onse or m Pct. 100 0	12 733 ultiple respon Female Freq. 719 13 732 ultiple respon Female Freq. 731 4	2 61 nses. Pct. 98 2 61 nses. Pct. 100 1	1 4 Unknown Freq. 4 0 4 Unknown Freq. 3 1	25 0 Pct. 100 0 0 0 Pct. 75 25	16 1,210 Total Freq. 1,182 26 1,208 Total Freq. 1,204 6	1.3 98.3 Pct. 97.8 2.2 98.1 Pct. 99.5 0.5		
Yes Iid responses = Invalid responses i D. Do you have any of the Learning disability No Yes Iid responses = Invalid responses i E. Do you have any of the Mobility/Dexterity No Yes Iid responses =	3 444 include no response following: y? Male Freq. 434 9 443 include no response following: following: disability? Male Freq. 441 1 442	1 37 onse or m Pct. 98 2 37 onse or m Pct. 100 0 37	12 733 ultiple respon Female Freq. 719 13 732 ultiple respon Female Freq. 731 4 735	2 61 nses. Pct. 98 2 61 nses. Pct. 100 1 61	1 4 Unknown Freq. 4 0 4 Unknown Freq. 3	25 0 Pct. 100 0 0 0	16 1,210 Total Freq. 1,182 26 1,208 Total Freq. 1,204	1.3 98.3 Pct. 97.8 2.2 98.1 Pct. 99.5		
Yes Iid responses = Invalid responses i D. Do you have any of the Learning disability No Yes Iid responses = Invalid responses i E. Do you have any of the Mobility/Dexterity No Yes	3 444 include no response following: y? Male Freq. 434 9 443 include no response following: following: disability? Male Freq. 441 1 442	1 37 onse or m Pct. 98 2 37 onse or m Pct. 100 0 37	12 733 ultiple respon Female Freq. 719 13 732 ultiple respon Female Freq. 731 4 735	2 61 nses. Pct. 98 2 61 nses. Pct. 100 1 61	1 4 Unknown Freq. 4 0 4 Unknown Freq. 3 1	25 0 Pct. 100 0 0 0 Pct. 75 25	16 1,210 Total Freq. 1,182 26 1,208 Total Freq. 1,204 6	1.3 98.3 Pct. 97.8 2.2 98.1 Pct. 99.5 0.5		
Yes Ilid responses = Invalid responses i D. Do you have any of the Learning disability No Yes Ilid responses = Invalid responses i E. Do you have any of the Mobility/Dexterity No Yes Ilid responses = Invalid responses i	3 444 include no response following: y? Male Freq. 434 9 443 include no response following: disability? Male Freq. 441 1 442 include no response	1 37 onse or m Pct. 98 2 37 onse or m Pct. 100 0 37	12 733 ultiple respon Female Freq. 719 13 732 ultiple respon Female Freq. 731 4 735	2 61 nses. Pct. 98 2 61 nses. Pct. 100 1 61	1 4 Unknown Freq. 4 0 4 Unknown Freq. 3 1	25 0 Pct. 100 0 0 0 Pct. 75 25	16 1,210 Total Freq. 1,182 26 1,208 Total Freq. 1,204 6	1.3 98.3 Pct. 97.8 2.2 98.1 Pct. 99.5 0.5		
Yes Iid responses = Invalid responses i D. Do you have any of the Learning disability No Yes Iid responses = Invalid responses i E. Do you have any of the Mobility/Dexterity No Yes Iid responses = Invalid responses i	3 444 include no response following: y? Male Freq. 434 9 443 include no response following: disability? Male Freq. 441 1 442 include no response following:	1 37 onse or m Pct. 98 2 37 onse or m Pct. 100 0 37	12 733 ultiple respon Female Freq. 719 13 732 ultiple respon Female Freq. 731 4 735	2 61 nses. Pct. 98 2 61 nses. Pct. 100 1 61	1 4 Unknown Freq. 4 0 4 Unknown Freq. 3 1	25 0 Pct. 100 0 0 0 Pct. 75 25	16 1,210 Total Freq. 1,182 26 1,208 Total Freq. 1,204 6	1.3 98.3 Pct. 97.8 2.2 98.1 Pct. 99.5 0.5		
Yes lid responses = Invalid responses i D. Do you have any of the Learning disability No Yes lid responses = Invalid responses i E. Do you have any of the Mobility/Dexterity No Yes lid responses = Invalid responses i F. Do you have any of the	3 444 include no response following: y? Male Freq. 434 9 443 include no response following: disability? Male Freq. 441 1 442 include no response following:	1 37 onse or m Pct. 98 2 37 onse or m Pct. 100 0 37	12 733 ultiple respon Female Freq. 719 13 732 ultiple respon Female Freq. 731 4 735	2 61 nses. Pct. 98 2 61 nses. Pct. 100 1 61	1 4 Unknown Freq. 4 0 4 Unknown Freq. 3 1	25 0 Pct. 100 0 0 Pct. 75 25 0	16 1,210 Total Freq. 1,182 26 1,208 Total Freq. 1,204 6	1.3 98.3 Pct. 97.8 2.2 98.1 Pct. 99.5 0.5		
Yes alid responses = Invalid responses i D. Do you have any of the Learning disability No Yes alid responses = Invalid responses i E. Do you have any of the Mobility/Dexterity No Yes alid responses = Invalid responses i F. Do you have any of the	3 444 include no response following: y? Male Freq. 434 9 443 include no response following: following: 441 1 442 include no response following: ss/Blindness? Male	1 37 onse or m Pct. 98 2 37 onse or m Pct. 100 0 37 onse or m	12 733 ultiple respon Female Freq. 719 13 732 ultiple respon Female Freq. 731 4 735 ultiple respon	2 61 nses. Pct. 98 2 61 nses. Pct. 100 1 61	1 4 Unknown Freq. 4 0 4 Unknown Freq. 3 1 4 Unknown	25 0 Pct. 100 0 0 Pct. 75 25 0	16 1,210 Total Freq. 1,182 26 1,208 Total Freq. 1,204 6 1,210 Total	1.3 98.3 Pct. 97.8 2.2 98.1 Pct. 99.5 0.5		
Yes Iid responses = Invalid responses i D. Do you have any of the Learning disability No Yes Iid responses = Invalid responses i E. Do you have any of the Mobility/Dexterity No Yes Iid responses = Invalid responses i F. Do you have any of the Partial sightednes	3 444 include no response following: y? Male Freq. 434 9 443 include no response following: disability? Male Freq. 441 1 442 include no response following: ss/Blindness?	1 37 onse or m Pct. 98 2 37 onse or m Pct. 100 0 37	12 733 ultiple respon Female Freq. 719 13 732 ultiple respon Female Freq. 731 4 735 ultiple respon	2 61 nses. Pct. 98 2 61 nses. Pct. 100 1 61 nses.	1 4 Unknown Freq. 4 0 4 Unknown Freq. 3 1 4	25 0 Pct. 100 0 0 0 Pct. 75 25 0	16 1,210 Total Freq. 1,182 26 1,208 Total Freq. 1,204 6 1,210 Total Freq.	1.3 98.3 Pct. 97.8 2.2 98.1 Pct. 99.5 0.5 98.3		
Yes Iid responses = Invalid responses i D. Do you have any of the Learning disability No Yes Iid responses = Invalid responses i E. Do you have any of the Mobility/Dexterity No Yes Iid responses = Invalid responses i F. Do you have any of the	3 444 include no response following: y? Male Freq. 434 9 443 include no response following: disability? Male Freq. 441 1 442 include no response following: ss/Blindness? Male Freq.	1 37 onse or m Pct. 98 2 37 onse or m Pct. 100 0 37 onse or m	12 733 ultiple respon Female Freq. 719 13 732 ultiple respon Female Freq. 731 4 735 ultiple respon Female Freq.	2 61 nses. Pct. 98 2 61 nses. Pct. 100 1 61 nses.	1 4 Unknown Freq. 4 0 4 Unknown Freq. 3 1 4 Unknown Freq.	25 0 Pct. 100 0 0 Pct. 75 25 0	16 1,210 Total Freq. 1,182 26 1,208 Total Freq. 1,204 6 1,210 Total	1.3 98.3 Pct. 97.8 2.2 98.1 Pct. 99.5 0.5 98.3		

Invalid responses include no response or multiple responses.

65G. Do you have any of the following:

Psychiatric condition?

- Nela Famela Universita Total

	maie		Female		Unknow	n	l otal	
	Freq.	Pct.	Freq.	Pct.	Freq.	Pct.	Freq.	Pct.
1 No	422	95	654	89	3	75	1,102	90.8
2 Yes	24	5	81	11	1	25	112	9.2 🗖
Valid responses =	446	37	735	61	4	0	1,214	98.6

Institutior	College Health Ass nal Data Report - S College Health Associat	pring 2		-	Health Asses	•		•		
8455 Coles	wille Road, Suite 740 ng, MD 20910				arch 1, 2019 REQUENCY RI	FPORT				
(410) 859-1 <u>www.acha.</u>	500				umber of Surv		=	1231	Web	Surveys
65H. Do you have any	y of the following: language disorder?									
Speechor	Male		Female		Unknowr	า	Total			
	Freq.	Pct.	Freq.	Pct.	Freq.	Pct.	Freq.	Pct.		
1 No	441	99	731	100	4	100	1,205	99.4		
2 Yes	4	1	3	0	0	0	7	0.6	I .	
Valid responses =	445	37	734	61	4	0	1,212	98.5		
Invalid resp	oonses include no respo	onse or m	ultiple respo	nses.						
65I. Do you have any Other disa	-									
	Male		Female		Unknowr	า	Total			
	Freq.	Pct.	Freq.	Pct.	Freq.	Pct.	Freq.	Pct.		
1 No	435	99	710	98	4	100	1,177	98.2		
2 Yes	6	1	14	2	0	0	21	1.8	0	
Valid responses =	441	37	724	60	4	0	1,198	97.3		

Invalid responses include no response or multiple responses.

66. Are you currently or have you been a member of the United States Armed Services (Active Duty, Reserve, or National Guard)?

	Male		Female		Unknown		Total	
	Freq.	Pct.	Freq.	Pct.	Freq.	Pct.	Freq.	Pct.
1 No	436	98	732	100	4	100	1,200	98.9 🗖
2 Yes deployed hazardous duty	5	1	1	0	0	0	6	0.5 I
3 Yes not deployed hazardous du	5	1	1	0	0	0	7	0.6
Valid responses =	446	37	734	61	4	0	1,213	98.5
Invalid responses includ	a na raan	anaa ar m	ultiple reeps	0000				

Invalid responses include no response or multiple responses.

Page 60 of 60